

CONTENTS

OVERVIEW OF THE COMPANY	1
FINANCIAL HIGHLIGHTS	3
CHAIRMAN'S STATEMENT	6
MANAGEMENT DISCUSSION AND ANALYSIS	8
DIRECTORS, SUPERVISORS AND SENIOR MANAGEMENT	15
REPORT OF THE DIRECTORS	22
REPORT OF THE BOARD OF SUPERVISORS	39
CORPORATE GOVERNANCE REPORT	41
AUDITORS' REPORT	51
CONSOLIDATION BALANCE SHEET	57
BALANCE SHEET	62
CONSOLIDATION INCOME STATEMENTS	67
INCOME STATEMENTS	70
CONSOLIDATION CASH FLOW STATEMENT	73
CASH FLOW STATEMENT	76
CONSOLIDATION STATEMENTS OF CHANGES IN EQUITY	79
STATEMENTS OF CHANGES IN EQUITY	81
NOTES TO 2017 FINANCIAL STATEMENTS	83
DISCLOSURE OF SIGNIFICANT EVENTS	271
INFORMATION ON THE COMPANY	274
DOCUMENTS AVAILABLE FOR INSPECTION	276

OVERVIEW OF THE COMPANY

Harbin Electric Company Limited (the "Company") was formed through the restructuring of relevant entities including former Harbin Electrical Machinery Works, Harbin Boiler Works and Harbin Turbine Works (the "three major power factories").

Located in Harbin City, China, the Company was incorporated on 6 October 1994 and listed on The Stock Exchange of Hong Kong Limited on 16 December 1994 with its stock code of "01133".

As at 31 December 2018, the total share capital of the Company comprised of 1,706,523,000 shares, of which 675,571,000 were H shares traded on the HKSE.

The Company and its subsidiaries (the "Group") are one of the largest manufacturers of power plant equipment in China, with a workforce of around 20,000 current employees and power plant equipment of a production capacity of 30,000 MW per annum. The Group's principal activities and products include:

- Thermal power main equipments: boilers, steam turbines and steam turbine generators with single unit capacity up to 1,000 MW class, accounting for over 30% of the installed capacity of thermal power in China;
- Hydro power main equipments: hydro power generators units with single unit capacity up to 1,000 MW class, accounting for 50% of the installed capacity of large-scale hydro power in China;
- Nuclear power main equipments: nuclear island and conventional island equipments for nuclear power plants with single unit capacity up to 1,400 MW class;
- Complete set of steam power equipment: 9F/9H class gas turbine and combined gas and steam cycle set;
- Clean energy: R&D and production of products such as solar energy, tidal power and desalination;
- Other products: ancillary equipment for power stations, industrial boilers, industrial steam turbines, control devices, AC/ DC motors, valves for power stations, pressure vessels and axial compressor, etc.;

Annual Report 2018 1

OVERVIEW OF THE COMPANY (CONTINUED)

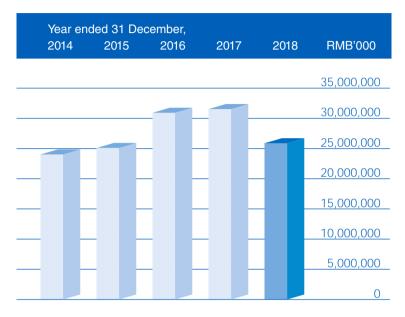
- Turnkey construction of power station projects;
- Contract supply of complete sets of thermal and hydro power equipment;
- Import and export of equipment for power stations;
- After-sales service for power station equipment products;
- R&D of engineering technology for turnkey power equipment;
- R&D of power equipment and its ancillary products;
- Environmental protection engineering services, such as desulfurization, denitrification and dust removal.

Positioning itself in the domestic market, the Group actively adopts an "outbound" strategy, exporting its main equipment and ancillary equipment products for thermal power, hydro power and nuclear power etc. to more than 40 countries and regions such as India, Russia and Brazil. At the same time, it is engaged in the turnkey construction of thermal power stations, wind farms, hydro power station equipment and power transportation and transformation projects both in China and overseas, as well as BOT and BOO businesses.

The Group brings together a pool of top talents in scientific research, technology and management, as well as a comprehensive system for quality assurance and quality control with a range of advanced production and research facilities. Its capabilities in research and development, production and manufacturing and power station construction rank the top in the power plant equipment manufacturing industry in China.

FINANCIAL HIGHLIGHTS

OPERATING INCOME



TOTAL PROFITS



SUMMARY OF RESULTS, ASSETS AND LIABILITIES OF THE PAST FIVE YEARS

	Year ended 31 December					
	Unit	2018	2017	2016	2015	2014
Operating Income	RMB'000	25,879,461	31,540,324	30,929,421	25,097,225	24,026,534
Total Profits	RMB'000	156,854	343,366	657,169	307,860	364,910
Net profits attributable to owners of parent company	RMB'000	71,317	194,227	413,283	196,212	566,409
Total assets	RMB'000	56,541,983	64,838,093	65,867,508	64,163,245	62,161,482
Total Liabilities	RMB'000	40,232,952	48,695,941	51,225,093	50,246,364	48,156,430
Interests of minority shareholders	RMB'000	1,282,749	1,271,401	1,209,321	1,209,491	1,329,180
Interests attributable to owners of parent company	RMB'000	15,026,282	14,870,751	13,433,093	12,707,391	12,675,872
Net assets per share	RMB	8.805	8.714	9.757	9.230	9.207
Earnings per share	RMB	0.042	0.141	0.300	0.143	0.411

FINANCIAL HIGHLIGHTS (CONTINUED)

CHAIRMAN'S STATEMENT

Dear shareholders,

On behalf of the Board, I hereby present the 2018 annual report of Harbin Electric Company Limited and its subsidiaries.

In 2018, the Company made great endeavors to advance transformation and upgrading, and promote high quality development; in this year, the Company also strived to make overall arrangement and insisted on reform and innovation. During the year, the Company actively responded to the grave internal and external situations with an aim to build a world-class equipment manufacturer with global competitiveness. Through focusing on high quality development, the Company spared no effort to push forward all key tasks and made solid progress in business development in all segments, achieving a relatively stable operation throughout the year.

Affected by the national policy of de-capacity and energy structure adjustment, the Company's production and operation scale has declined. Turnover for the year was RMB25.879 billion, representing a decrease of 17.95% over the corresponding period last year; total profit was RMB157 million, representing a decrease of 54.32% over the corresponding period last year.

During the reporting period, the Company continued to remain committed to working hard on production and management, carrying out transformation and upgrading, deepening reform and innovation, strengthening points of weakness. We made great efforts to speed up market development, devoted greater energy to product delivery and constantly improved product quality; we continued our efforts in cutting costs and improving efficiency, vigorously reduced "Two Funds" pressures, and worked to put to good use stock assets; we clarified the direction of "7+1" sector development transformation, accelerated the transition to manufacturing service industry, and vigorously expanded emerging industries; we did well in the reform of the top-level design, adapted to the need for reform and development, carried out the three systems reform and accelerated the mixed-ownership reform; we improved scientific research system construction, accelerated pattern innovation, strengthened the connection between technology and market and made good use of technical support; we sped up the construction of the informatization system and intensified top-level design of the system; we strengthened the operation of the capital market, achieved breakthroughs in investment business, promoted the development of the talent pool, and polished the Harbin Electric brand.

In 2019, the world economy is expected to witness continued recovery; China's economy is in an important period of strategic opportunities; there will be no change in the "stable" pattern, and the "increase" trend is continued to develop, bringing a new situation to the power generation equipment industry. In light of energy condition, the world's energy structure is undergoing profound changes, and clean energy has become the dominant force in global energy consumption growth. In light of market condition of power generation equipment industry, the thermal power product market will further decline; the hydropower product market will maintain moderate growth; distributed energy will develop rapidly; and the clean energy market will continue to maintain rapid development. The Company will size up the situation, grasp new opportunities, accelerate transformation and achieve new leap forward, thereby giving back to the shareholders.



MANAGEMENT DISCUSSION AND ANALYSIS

Please read this section in conjunction with financial statements and notes set out in other sections in this annual report.

Unless otherwise stated, all amounts are denominated in Renminbi.

MACRO-ECONOMY AND INDUSTRY DEVELOPMENT

At present, the world multi-polarization and economic globalization are moving forward in twists and turns, the global economy and trade grew at a slower pace, the uncertainties of the global economy are increasing, and the world is facing a huge change that were not experienced in a century, which combined with both risks and opportunities. The global energy structure

Thermal power industry: The total market size continued to decline, maintaining a severe market situation. In 2018, the formal contracted value of the Group's thermal power equipment decreased by 17.82% over the previous year.

Steam power industry: At present, the domestic market demand for steam power is still dominated by F-class turbines, while a few H-class turbine projects are emerging. In 2018, the formal contract value of the Group's steam power equipment decreased by 92.13% over the previous year.

International market: Due to the official implementation of the Group's contracts initially signed and projects awarded in 2017, the formal contract value of the Group in international market in 2018 was RMB14.35 billion, representing an increase of 377.6% over the previous year.

Production & service

In terms of the output of main products, affected by the national policies on de-capacity of thermal power and other related policies in 2018, certain of the Group's on-going thermal power projects was suspended, and the production of thermal power products was decreased over the previous year, while new bidding projects continued to decrease. In order to minimize our operational risks, the Group made its production plan in a scientific and reasonable manner by taking into full account internal and external situations, users' actual needs and project implementation risk and other factors. In 2018, output of the Group's power generation equipment amounted to 14,190 MW, up by 0.1% over the same period last year, of which 2,260 MW were produced by water turbine generator units, up by 18.9% over the same period last year and 11,930 MW by steam turbine generators, down by 2.8% over the same period last year. Output of steam turbines for power stations was 10,030 MW, up by 2.0% over the same period last year and that of boilers for power stations was 14,180 MW, down by 17.0% over the same period last year. The production scale was on a downward trend in general and was lower than the industry level.

In terms of the product services, in 2018, the Group officially launched its power station service platform, realizing the "Internet + joint reserve + service" business model; actively developed the marketing models such as "technical improvement + parameters upgrading", "technical improvement + overhaul" and "technical improvement + capital"; established the Jiangsu & Zhejiang Service Center and made breakthroughs in regional services; provided on-site services of 1,167 person/day for the whole year, and performed on-site supervision and control; and formulated the Handbook for Power Station Service Standards and strictly implemented the specification, the Group's service image has been improved constantly.

Scientific research inputs and achievements

In 2018, the Company incurred a R&D expenditure of RMB1.08 billion, completed 282 R&D projects and 75 new products, receiving 23 awards for technology achievements, 17 of which were related to provincial and ministerial ones. The Localized

In 2019, the Group intends to commit an investment of RMB506 million in key construction and technological transformation projects, including its own funds of RMB317 million, RMB182 million in loans and RMB7 million in state funds. The fund will be mainly used for the technical improvement projects of the enterprises under the Group.

Major acquisitions and sales of subsidiaries, associates and joint ventures

In 2018, the company carried out no major acquisitions or sales of subsidiaries, associates and joint ventures.

MAJOR FINANCIAL INDEXES

In 2018, the Group's operation situation was relatively stable. However, due to the impacts of the macroeconomic environment both at home and abroad and the development trend of the industry, the sales scale has decreased and the market competition became more fierce, the order price of products has been on the decline, while the prices of raw materials still showed an upward trend, and the profit margin has been further narrowed.

The Group's analysis on revenue and performance for 2018 according to business is set out in Note VI(42) to the financial statements of this annual report.

Profit

In 2018, net profit attributable to the owner of the parent company realized by the Group registered RMB71.32 million, representing a decrease of 63.28% over the same period last year; earnings per share were RMB0.04, down by RMB0.10 yearon-year. The decrease in the Group's profit was mainly attributable to the decrease in gross profit resulting from the decrease in sales scale.

Operating income

In 2018, the Group recorded an operating income of RMB25,879.46 million, representing a decrease of 17.95% over the same period last year, of which operating income from the main thermal power equipment (including thermal power and steam power products) was RMB11,877.25 million (or 45.89% of the total operating income), representing a year-on-year decrease of 14.38%. Operating income from main hydropower equipment was RMB1,704.64 million (or 6.59% of the total operating income), representing a year-on-year increase of 48.72%. Operating income from engineering services for power stations was RMB7,411.07 million (or 28.64% of the total operating income), representing a year-on-year decrease of 30.77%. Operating income from ancillary equipment and supplementary products for power stations was RMB899.96 million (or 3.48% of the total operating income), representing a year-on-year decrease of 32.79%. Operating income from AC/DC motors and other products and services was RMB2,648.00 million (or 10.23% of the total operating income), representing a year-on-year increase of 8.26%. Operating income from nuclear power products was RMB1,338.54 million (or 5.17% of the total operating income), representing a year-on-year decrease of 34.15%. Affected by the macroeconomic environment both at home and abroad and the development trend of the industry, the overall sales scale of the Group declined. The hydropower market ushers in the peak of pumped storage development and the proportion of revenue generated from the hydropower main equipment segment has increased. However, as the majority of overseas projects have passed the peak season of execution, the newly entered projects were in the early stage of construction and the proportion of revenue generated from the power station engineering services segment decreased significantly.

In 2018, the Group recorded an income of export of RMB7,397.40 million (or 28.58% of the total operating income), decreasing by RMB3,205.75 million over the previous year. The export was dominated by Asia and South America, in which export to Asia amounting to RMB6,841.70 million while export to South America amounting to RMB382.96 million.

Cost

In 2018, the operating costs of the Group amounted to RMB22,687.53 million, representing a decrease of 16.80% as compared with the corresponding period of last year, mainly due to the decrease in sales scale.

Gross profit and gross profit margin

In 2018, the Group realized a gross profit from operating business of RMB3,191.93 million, representing a year-on-year decrease of 25.29%, and a gross profit margin was 12.33%, representing a year-on-year decrease of 1.21%. Out of the gross profit, RMB1,670.21 million was attributable to the gross profit from main thermal power equipments, decreasing by RMB630.31 million over the previous year, while the corresponding gross profit margin was 14.06%, representing a year-on-year decrease of 2.52%; RMB151.31 million was attributable to the gross profit from main hydropower equipment, decreasing by RMB31.02 million over the previous year, while the corresponding gross profit margin was 8.88%, representing a year-on-year decrease of 7.03%; RMB253.43 million was attributable to the gross profit from engineering services for power stations, decreasing by RMB243.90 million over the previous year, while the corresponding gross profit margin was 3.42%, representing a year-on-year decrease of 1.23%; RMB90.24 million was attributable to the gross profit from ancillary equipment and supplementary products for power stations, decreasing by RMB104.96 million over the previous year, while the corresponding gross profit margin was 10.03%, representing a year-on-year decrease of 4.55%; RMB746.98 million was attributable to the gross profit from AC/DC motors and other products and services, increasing by RMB169.35 million over the previous year, while the corresponding gross profit margin was 28.21%, representing a year-on-year increase of 4.59%; RMB279.76 million was attributable to the gross profit from nuclear products, decreasing by RMB239.60 million over the previous year, while the corresponding gross profit margin was 20.90%, representing a year-on-year decrease of 4.65%. The decrease in our Group's gross profit margin was firstly due to the volume of products launched in the market decreased year by year as a result of the overcapacity of domestic coal power capacity, and the tender price of products continued to decline; secondly, was due to the commodity price fluctuated, and steel price rose faster in line with the increase in material cost of products.

Expenses for the Period

In 2018, the Group's selling expenses incurred amounted to RMB731.24 million, representing an increase of RMB91.86 million or 14.37% as compared to the corresponding period of last year, primarily due to we stepped up efforts to collect trade receivables during the year, which resulted in a year-on-year increase of defect elimination cost; the administrative expenses incurred amounted to RMB1,465.16 million, representing a year-on-year decrease of RMB229.86 million or 13.56%, which mainly due to a year-on-year decrease in labor costs; the research and development expenses incurred amounted to RMB591.93 million, representing a year-on-year decrease of RMB33.25 million or 5.95%; the finance expenses incurred amounted to RMB36.10 million, representing a year-on-year decrease of RMB286.69 million or 88.82%, mainly due to the decrease in interest expense as a result of the reduction of interest-bearing debts, and the increase in net exchange gain resulted from the changes in exchange rate.

Funding source and borrowing status

The Group financed its operation and development with three major funding sources, namely shareholder's funds, trade receivables from customers and bank borrowings. The Group arranges borrowings based on each specific project. Except for some exceptions, loans are usually raised by each of the Group's subsidiaries respectively, while prior approval from the parent company is required in respect of borrowings raised for capital investments. As at 31 December 2018, the Group's total borrowings amounted to RMB2,072.91 million (31 December 2017: RMB3,283.57 million), all of which amounts were borrowed from various financial institutions, such as commercial banks, at interest rates stipulated by the state. Among those borrowings, the amount repayable within one year amounted to RMB1,772.91 million, representing a decrease of RMB1,310.66 million as compared with the beginning of the year; the borrowings repayable after one year amounted to RMB300.00 million, representing an increase of RMB100.00 million as compared to the beginning of the year. As at 31 December 2018, the Group's borrowings were all in RMB and there was no amount due. The repayment plan has been made for the borrowings that were not due, with no risk of default. Relevant bank borrowings and details of other borrowings were set out in Note VI (22), Note VI(29) and VI(31) to the financial statements of this annual report.

Monetary capital and cash flows

As at 31 December 2018, the monetary capital of the Group was RMB12,543.25 million, representing a decrease of RMB3,621.99 million as compared with the beginning of the year. During the period, the net cash flow generated from operating activities of the Group was RMB-676.00 million; the net cash flow from investing activities was RMB1,681.66 million; net cash flow from financing activities was RMB -4,537.01 million. The Group was exposed to the decrease in monetary capital due to the repayment of RMB3.00 billion corporate bonds and the decrease of contract liabilities.

Asset structure and movements

As at 31 December 2018, the total assets of the Group amounted to RMB56,541.98 million, representing a decrease of RMB8,296.11 million or 12.80% as compared to the beginning of the year, mainly due to the decrease in the size of monetary capital and prepayments, out of which RMB47,312.69 million was current assets, representing 83.68% of total assets; and RMB9,229.29 million was non-current assets, representing 16.32% of our total assets.

Liabilities

As at 31 December 2018, total liabilities of the Group amounted to RMB40,232.95 million, representing a decrease of RMB8,462.99 million as compared to the beginning of the year, mainly due to the repayment of RMB3.00 billion corporate bonds and the decrease of contract liabilities, out of which RMB38,375.69 million was current liabilities, representing 95.38% of total liabilities; and RMB1,857.26 million was non-current liabilities, representing 4.62% of our total liabilities. As at 31 December 2018, the gearing ratio of the Group was 71.16%.

Owners' interests

As at 31 December 2018, the total equity attributable to the owners of the parent company amounted to RMB15,026.28 million, representing an increase of RMB155.53 million as compared to the beginning of the year; the net asset value per share was RMB8.81, representing an increase of RMB0.10 as compared with the beginning of the year. During the period, the return rate on net assets of the Group was 0.48%.

Gearing ratio

As at 31 December 2018, the Group's gearing ratio (non-current liabilities over total shareholders' equity) was 0.12:1, compared with that of 0.11:1 at the beginning of the year.

Contingent liabilities and pledges

As at 31 December 2018, the Group pledged its assets of RMB114.03 million to secure loans for liquidity.

Exposure to fluctuations in exchange rate

Some of the deposits of the Group are denominated in foreign currencies. As at 31 December 2018, the amount of the Group's deposits in foreign currencies was equivalent to RMB722.76 million. The export business and businesses settled in foreign currencies expose the Group to exchange risk.

Use of fund-raising proceeds

The Company has fully utilized its proceeds from issuance of shares and bonds in previous years, and no other fund-raising activities was proceeded in this year.

Dividend

The Board does not propose the payment of a final dividend for 2018.

OUTLOOK

Despite the increasing demand for energy resources in China and worldwide, the business environment of power generation equipment manufacturers is becoming increasingly challenging with the increasing competition in the market and the increasing concern for power generation from clean and renewable generation instead of coal-fired power. In China, the proportion of total new coal-fired power capacity continued to decrease, and thermal power market continued to decline; in the meantime, hydropower generation maintains a moderate growth, while other mainstream renewable energy power generation modes, such as wind power and solar power, are expected to continue to seize the market share; the clean energy market is expected to maintain a rapid development; the international market still has room but competition will become more intensified.

In 2019, the Group will focus on its development strategy and promote high-quality development with reform and innovation as driving force. During the year, the Group will endeavor to seize the market share, decrease the "account receivables and inventory", cut off costs, reduce redundancies and improve quality in order to strengthen the foundation for development; will implement the industrial layout, enhance technological innovation, enlarge power station service industry, develop new industries and solve the key development; will promote the reform of allocation, optimize the assessment system, improve the management and control models and strengthen the development impetuses; will strive to build itself into a world-class equipment manufacturing enterprise with global competitiveness.

Harbin, the PRC 7 March 2019

DIRECTORS, SUPERVISORS AND SENIOR MANAGEMENT

DIRECTORS

Executive Directors

Mr. Si Ze-fu, born in 1958, holds an MBA degree and the title of senior engineer. He now serves as executive director, chairman and party secretary of the Company, and the chairman and party secretary of HE. Mr. Si graduated from Tsinghua University School of Economics and Management, majoring in management science and engineering studies. He was the deputy factory manager, factory manager and party committee secretary of Dongfang Electrical Works, the deputy mayor of Deyang city, Sichuan province and deputy general manager, general manager, director, vice chairman and chairman of Dongfang Electrical Machinery Company Limited. He had served as vice chairman, general manager and deputy party group secretary of China Dongfang Electric Corporation since 2003, the chairman of Dongfang Electrical Machinery Company Limited from December 2006 to January 2008, the director, general manager and deputy party group secretary of China Dongfang Electric Corporation since 2008, the chairman of Dongfang Electric Corporation since 2008, the chairman of Dongfang Electric Corporation Limited since October 2007, the legal representative of China Dongfang Electric Corporation since April 2009. Mr. Si Ze-fu has been the chairman and party committee secretary of the Sompany since July 2016.

Mr. Wu Wei-zhang, born in July 1962, is a senior engineer at researcher level with a doctor's degree. He now serves as executive director, President and standing committee member of the Party Committee of the Company and the director, general manager, deputy party secretary of HE. Majoring in Hydraulics and River Dynamics, Mr. Wu graduated from Tsinghua University with a master's degree in 1988 and subsequently obtained a doctorate degree at Tsinghua University in 2002. Mr. Wu joined HE in 1988. Mr. Wu has been a deputy director and deputy head of the turbine department of Electrical Machinery Institute, a deputy manager of hydropower workshop, a deputy chief engineer and a deputy manager of the product design department of the Electrical Machinery Company of the Group. Mr. Wu was appointed as the deputy general manager of the Electrical Machinery Company since 1999 and then the chairman and general manager since October 2000 respectively. He also holds various social posts, including a member of the first session of academic committee of National Key Laboratory of Hydroelectric Power Generating Equipment (水力發電設備國家重點實驗室) and the vice chairman of the seventh session of council of China Energy Research Society (中國能源研究會). He was appointed as an executive director of the Company since March 2013.

Mr. Zhang Ying-jian, born in November 1964, a master's degree holder and senior engineer, is currently an executive director and a senior vice-president and the standing member of the Party Committee of the Company and the standing member of the Party Committee and deputy general manager of HE. Mr. Zhang graduated from the Department of Thermal Engineering at Tsinghua University with a bachelor's degree in gas turbines in July 1988 and subsequently obtained a master's degree from Harbin Institute of Technology. Mr. Zhang joined HE in 1991. He was formerly a project engineer, project manager, business representative, deputy controller of Harbin Power Station Equipment Import and Export Company, deputy chief engineer, deputy manager of financial planning division and deputy general manager of Harbin Power Engineering Company Limited. He became the deputy general manager of HE since September 2007, a non-executive director of the Company since January 2013, and an executive director and the senior Vice-president of the Company since March 2013.

Mr. Song Shi-qi, born in December 1958, a senior political engineer, is currently an executive director of the Company. Mr. Song graduated from Harbin Electrical Machinery Plant Technical School in 1980 and subsequently attained post-graduate qualification in economic management from Heilongjiang Provincial Committee Party School. Mr. Song joined HE in 1980. He was formerly a youth league committee member, deputy secretary, secretary of Harbin Electrical Machinery Works and a secretary of the party sub-division at the specialized equipment factory, a party standing committee member of both Harbin Power Plant Equipment Group Corporation and the Company, the head of the Company's Organization Department, as well as an assistant to the general manager of the Company. He has been the deputy party secretary and a secretary of the Group since 1998. He became the deputy general manager of HE since August 2009 and has been a non-executive director of the Company since January 2013, and an executive director and the senior Vice-president of the Company since March 2013. He resigned as a senior Vice-president of the Company in March 2019.

Independent non-executive directors

Mr. Zhu Hong-jie, born in July 1954, holds a bachelor degree and the title of senior economist, and is now retired and serves as independent non-executive director of the Company. Mr. Zhu was graduated from the Department of Planning and Statistics, Xiamen University. Mr. Zhu started his career in 1978. He has been the General Planning Division Statistics Officer, Deputy Director, Director, Director of Planning and Finance Division (Deputy Secretary) of the Ministry of Foreign Trade and Economic Co-operation, responsible for the establishment of The Export-Import Bank of China. He held various positions at The Export Import Bank of China, such as head of the Preparatory and Business Team, general manager of the Project Fund Department and chief representative of Shanghai office, general manager of the Vendor Credit Department (Division I), assistant to the Governor of The Export-Import Bank of China. He has been the Vice Governor, party committee member, deputy secretary of the party committee, secretary of the party committee and principal of party school of The Export-Import Bank of China since 2001, and retired in September 2014. He has been an external director of State Power Investment Corporation since January 2016. He has been appointed as independent non-executive director of the Company since March 2017.

Mr. Yu Wen-xing, born in October 1953, is a retired senior engineer at professor level with a university degree and now serves as an independent non-executive director of the Company. Mr. Yu served as a deputy director of Beijing representative office, head of international cooperation department and office head of China Three Gorges Corporation, deputy director of the preparation office of Jinshajiang Development Co., Ltd. (金沙江開發有限責任公司) of China Three Gorges Corporation, head of construction department at Xiangjiaba Dam, assistant to the general manager of China Three Gorges Corporation and director, party committee member and head of discipline department of China Three Gorges Corporation, and retired in June 2014. He has been an independent director of China XD Electric Co., Ltd. since December 2014. He has been appointed as independent non-executive director of the Company since March 2015.



Mr. Chen Guang, born in August 1964, a senior economist with a postgraduate degree, is a supervisor representing shareholders of the Company and head of the organization department under the Party Committee and head of the United Work Front Department of the Boiler Company of the Group. Mr. Chen graduated from Xi'an Jiaotong University in 1987 and joined HE in the same year. He was appointed as a designer of the Design Department of the Boiler Company of the Group, secretary of factory office, deputy manager of the spare parts company, deputy secretary and chairman of Labor Union of No. 2 Pipe Workshop, secretary and head of Drum Workshop, head, director of Security Department and secretary of No.1 Pipe Workshop. He has been the head and secretary of Safe Technology and Environmental Protection Office, and the director and secretary of Corporate Management and Development Department. He has been appointed as the head of the organization department under the Party Committee and head of the United Work Front Department of the Boiler Company since June 2016. He has been a supervisor representing shareholders of the Company since December 2009.

Mr. Zhu Peng-tao, born in April 1973, aged 44, is a senior auditor with a master degree. He is currently a supervisor representing shareholders and the deputy director of No. 1 Auditing Division under the Audit Department of the Company and the supervisor of

SENIOR MANAGEMENT

Mr. Liu Zhi-quan, born in July 1968, is a senior accountant and certified public accountant in China with a doctor's degree. He now serves as the senior vice-president of the Company and a chief accountant of HE. Mr. Liu graduated from Harbin Institute of Technology, majoring in industrial accounting with a bachelor's degree. He subsequently obtained a doctorate degree from the same university. Mr. Liu joined HE in 1991. He has been an assistant to the director of finance department of the Boiler Company of the Group, the deputy director and the director, and the deputy chief accountant and head of finance department of the Group. He was appointed as the deputy general manager of the Harbin Boiler Company Limited in April 2001. Mr. Liu has been serving as deputy general manager of the Company since September 2006, Vice-President of the Company since March 2013 and senior vice-president of the Company since November 2014. He assumed the post as the company secretary of the Company from January 2012 to January 2013.

Mr. Xie Wei-jiang, born in January 1973, is a holder of a master's degree in engineering, senior engineer and currently a senior vice-president and standing committee member of the Party Committee of the Company, and a standing committee member of the Party Committee and a deputy general manager of HE. Mr. Xie graduated from Southeast University in 1997 with a master's degree in thermal engineering, and was then employed and served as deputy manager, manager and deputy chief engineer of the integrated business department of China National Water Resources & Electric Power Materials & Equipment Co., Ltd., general manager of Beijing Zhongtang Electrical Engineering Consultancy Co., Ltd. (北京南電工程諮詢有限公司), deputy head of the materials management department of China Datang Corporation, general manager and deputy secretary of the Party Committee of China National Water Resources & Electric Power Materials & Equipment Group Co., Ltd. He served as director of the general office of China Datang Corporation in December 2016, director of the general office and member of the Party Discipline Inspection Committee of China Datang Corporation Ltd., Datang International Power Generation Co., Ltd. and China Datang Corporation Renewable Power Co., Ltd. in December 2017, standing committee member of the Party Committee and deputy general manager of HE since August 2018, and a senior vice-president and standing committee member of the Party Committee of the Company since November 2018.

Mr. Lu Zhi-qiang, born in September 1973, is a holder of a doctoral degree in engineering and a senior engineer of researcher level. He is currently a senior vice-president and standing committee member of the Party Committee of the Company, and a standing committee member of the Party Committee and the deputy general manager of HE. Mr. Lu graduated from Harbin Institute of Technology with a degree in thermal turbine, and obtained a Ph.D. in dynamical machinery and engineering from Harbin Institute of Technology. Mr. Lu joined HE in 1995. He has served as a designer of the design institute, deputy chief designer of the design research center (design institute), deputy head of the design research center, vice principal of the research institute, head of the technical management department and deputy chief engineer of Harbin Turbine Company Limited. He served as the assistant to the general manager of Harbin Turbine Company Limited in March 2015, general manager and deputy secretary of the Party Committee of Harbin Turbine Company Limited in January 2016, chairman and secretary of the Party Committee of Harbin Turbine Company Limited in March 2017, standing committee member of the Party Committee and deputy general manager of HE since August 2018, and a senior vice-president and standing committee member of the Party Committee of the Company since November 2018.

Mr. Wang De-xing, born in September 1959, is a holder of a master's degree in business administration and a senior economist of researcher level. He is currently a vice president of the Company, and the chief economist of HE. Mr. Wang was graduated from the School of Materials Science and Engineering of Beijing Steel and Iron Institute (北京鋼鐵學院) and obtained an MBA degree from the Harbin Institute of Technology. Mr. Wang joined HE in 1982 and held various positions ever since, such as a technician of the central laboratory, secretary and acting manager of the heavy vessel factory of Harbin Boiler Works which used to be a member of the Group, as well as a secretary, factory manager, head of water wall branch, deputy chief economist and director of labor affairs, deputy general manager, deputy managing director, chairman and general manager of pipe first branch factory of Harbin Boiler Company Limited, before taking the position of the chief economist of HE in October 2016. He has been the Vice President of the Company since October 2016.

Mr. Zhang Hai-quan, born in September 1961, is a senior engineer with an MBA degree. He now serves as a vice-president of the Company and an assistant to the general manager of HE. Mr. Zhang graduated from Harbin Institute of Electrical Engineering in 1984 and joined HE in the same year. He has been an engineer of the enginery repairing workshop, the secretary and an assistant to the director of the Communist Party Committee Office of the former Boiler Works of the Group. In 1994, Mr. Zhang participated in the reorganization of HE to be a shareholding enterprise and the issuance and listing of the Company's shares. Since November 1994, he has been appointed as the deputy director of the general manager office, the deputy director of the planning department and director of the enterprise management department, and the director of the auditing and law department of the Boiler Company of the Group. Since 1998, he was a member of the HE's and the Company's Standing Communist Party Committee and director of the organization department. Since 1999, Mr. Zhang was appointed as the secretary of the Communist Party Committee and vice chairman of Archeng Relay Group Company and Archeng Relay Company Limited. He has been serving as the deputy general manager of the Company since September 2000 and the Vice-President of the Company since March 2013.

Mr. Qu Zhe, born in July 1962, is a senior engineer with a postgraduate degree. He now serves as the vice-president of the Company and an assistant to the general manager of HE. Mr. Qu graduated from Harbin Shipbuilding Engineering Institute with a master's degree in August 1988 and joined HE in the same year. He has been an assistant engineer, business representative in Pakistan and engineer of Harbin Power Station Equipment Import And Export Company, and served as the deputy general manager of the company since February 1994. Since November 1994, he was appointed as the deputy manager of operation and development department of Harbin Power Engineering Company Limited, deputy general manager and deputy manager of operation and development department of cycle power plant project in UCH, Pakistan, deputy chief engineer, assistant to general manager of the company. He served as the executive deputy general manager of Harbin Power Engineering Company since April 2003, and chairman and Party Secretary since September 2007 respectively. Mr. Qu has been serving as deputy general manager of the Company since June 2010 and vice-president of the Company since March 2013.

COMPANY SECRETARY

Mr. Ai Li-song, born in March 1970, is a senior economist with a master degree. He is currently a company secretary, deputy manager of the securities and legal department and a deputy director of the secretariat of the Board of the Company. Mr. Ai graduated from Jilin University of Technology majoring in technical economics and he obtained a master degree from Harbin Institute of Technology. Mr. Ai has been a staff of the former Harbin Electric Machinery Works, a subsidiary of the Company, General Manager of the Sales Office of Shenyin & Wanguo Securities Co., Ltd. (申銀萬國證券公司) at Nanma Road, Harbin, deputy manager of the investment and reforming department and manager of investment management department of HE Corporation, manager of the planning and development department of HE Corporation and the Company, and director of the secretariat of the Board. Mr. Ai has been deputy manager of the securities and legal department and a deputy director of the secretariat of the Board. Mr. Ai has been deputy manager of the securities and legal department and a deputy director of the secretariat of the Board. Mr. Ai has been deputy manager of the securities and legal department and a deputy director of the secretariat of the Board since February 2016, and a company secretary of the Company since May 2015.

PRINCIPAL ACTIVITIES

The Group is mainly engaged in the manufacture and sales of various kinds of power generation equipment and provision of power station engineering services, and its major businesses currently include: manufacturing of large scale thermal power, hydro power, nuclear power and its ancillary equipment, turnkey construction of power station projects, development, design and manufacturing of major products such as power equipment of ships and electric power equipment etc. The operations of the Group are mainly located in China, with approximate two-third of its revenue deriving from China.

In 2018, the revenue from export of the Group amounted to RMB7,397.40 million, representing 28.58% of the Group's operating income, representing a year-on-year decrease of RMB3,205.75 million. The Group's major regions for export included Asia and South America, which respectively amounted to RMB6,841.70 million and RMB382.96 million.

BUSINESS REVIEW

Details of a fair review of the Group's business in 2018, key financial performance indicators and possible future developments of the Group are set out in the section headed "Management Discussion and Analysis" of this Annual Report.

Major Risks and Uncertainties

In 2018, the Group actively carried out the collection and analysis of risk information. In line with the characteristics of the industry, the Group categorized, gathered, weighted and analyzed the five types of risk information from strategy, market, finance, law, and operations. By adopting a "from bottom to top, vertical and horizontal integration, internal and external combination" evaluation method, it identified three major risks, such as business structure and transformation risk, cash flows risk as well as internal integration and synergistic risk, etc., and took effective measures to reduce the risk.

REPORT OF THE DIRECTORS (CONTINUED)

Risk type	Risk description	Countermeasures
Business structure and transformation risk	With a single product structure, the traditional power generation equipment accounted for a larger portion, and the development of new industries was slow. The strategic layout of product structure adjustment and transformation explored slowly and the substitution effect of new industries was not obvious.	(2) Accelerate the development of new industries.
Cash flows risk	In 2018, the Group's monetary capital declined significantly. It is expected that the capital size will continue to decline in general in 2019, and the cash flow risk trend to spread to its owned enterprises due to the continuous low level of market order.	(2) Continuously promote collection of receivables;
Internal integration and synergistic risk	The implementation of the industrial planning with the business department as the main body was not in place, and the industrial management system was not sound; Functional departments, business departments and owned enterprises under the headquarters did not synergize well, and the overall coordination of business departments is still subject to improvement.	 (2) rationalize the management relationship of business department; (3) promote the transformation of business models with business department as the main body; (4) develop smooth and easy channels for

Significant Events Affecting The Group

On 24 December 2018, the Board of Harbin Electric Corporation Co., Ltd. ("HE") and the Board of the Company jointly announced that Citigroup Global Markets Asia Limited, on behalf of HE, firmly intends to make a voluntary conditional cash offer to acquire all the issued H Shares of the Company on the basis of HK\$4.56 per H Share.

In addition, on 24 December 2018, HE entered into the Merger Agreement with the Company. If the Merger is implemented and completed, the Company will be merged and absorbed by HE in accordance with Article 172 of the PRC Company Law and other applicable PRC Laws.

For details, please refer to the announcement dated 24 December 2018 published by the Company on the website of The Stock Exchange of Hong Kong Limited.

Other significant events affecting the Group in 2018 are set out in the section headed "Disclosure of Significant Events" in this annual report.

Environmental Policy and Performance

In 2018, the Group continued to realize its social responsibility of "Friendly Environment, Warm Home" to highlight scientific development as the main principle, devoted into maintaining a high standard of corporate governance, continuously enhanced supply chain management, and improved product quality to upgrade the operation value. It continued to carry out environmental protection activities, vigorously promote energy conservation and emission reduction, enhance the harmonious relationship between human and nature, maintain effective communication with employees, suppliers, customers, market investors, and other stakeholders, taking the interests of related parties into account, creating a mutually beneficial and win-win relationship to continuously promote the healthy development of the Company.

Compliance with Relevant Laws and Regulations

In 2018, none of non-compliant events occur to the Group with respect to relevant laws and regulations that have a significant impact on the business of the Group. Relevant laws and regulations are listed as follows:

Principal Laws and Regulations	Кеу ѕсоре	Compliance Measures		
Contract Law of the People's Republic of China	The Company's business contract signed with customers must comply with basic requirements stipulated in the Contract Law.	 Business contracts signed by each business department of the Company need to be reviewed by the company's legal advisers. 		
		2. The legal adviser puts emphasis on reviewing the main terms of the contract subject, contract subject, quantity, quality, price or remuneration, performance period, place, method, liability for breach of contract and dispute resolution, proposes amendments and controls contract legal risk of the Company.		
Securities Law of the People's Republic of China and the Rules Governing the Listing of Securities on The Stock Exchange of Hong Kong Limited	Relevant regulations required to be comply with by the Company as a securities issuer.	The company appoints professional leg advisers to assist with related work as th securities issuer and formulates related system to regulate internal governance and informatic disclosure and other related works.		
Tendering and Bidding Law of the People's Republic of China	The tendering activities and procurement of the Company must be strictly carried out in accordance with the Tendering and Bidding Law.	 Participating in the bidding, the Company must set up a particular team to convene evaluation meeting before bidding, and departments including operation, finance and legal shall attend the meeting and give professional advices. 		
		2. In accordance with the "Administrative Measures on Tendering Procedures" and other regulations, the Company must conduct open tendering or selective tendering if purchases of goods or services reach certain amount.		

REPORT OF THE DIRECTORS (CONTINUED)

Principal Laws		
and Regulations	Key scope	Compliance Measures
Labor Law of the People's Republic of China and Labor Contract Law of the People's Republic of China	employer-employment relationship,	A fixed labor contract model and cancelling clauses reviewed by the legal department should be possessed by the human resources department of the Company.
Intellectual property rights laws, mainly include: Copyright Law, Patent Law, Trademark Law	Relevant laws on intellectual property rights should be strictly abided by on the production and operation, technology research and development and commercial brand protection of the Company.	The Company's technology management department is responsible for centralized management of the Company's intellectual property rights. The assistance from legal adviser of the Company is required by the application of intellectual property rights and the protection of trademark and goodwill. Electric Machinery Company and Boiler Company, subsidiaries of the Company, have successfully applied for well-known trademarks in China.

Employees, Major Customers and Suppliers

1. Employees

As of 31 December 2018, the Group had 15,783 employees, of which female employees totaled 2,743, accounting for 17.38%. The Company had a workforce of 13,741 current employees, of which female employees totaled 2,456, accounting for 17.87%, 1,154 employees aged above 55, accounting for 8.4%; 2,126 employees aged 50–54, accounting for 15.47%, 3,894 employees aged 40–49, accounting for 28.34%, 5,035 employees aged 30–39, accounting for 36.64% and 1,532 employees aged below 29, accounting for 11.15%.

In 2018, with recent decline in domestic demand for coal and electricity, the Group implemented reallocation and job reassignment plan for excessive employees and reduced labor costs to increase its competitiveness in the market, which results in a decrease in the total amount of employee from 2017.

In 2018, the Group organized 1,690 classes in total for various trainings, with over 68,600 persons participating in.

2. Major suppliers

As of 31 December 2018, the top five suppliers of the Group attributed 19.99% of the total purchases, of which the largest supplier accounted for 12.52% of the total purchases.

REPORT OF THE DIRECTORS (CONTINUED)

3. Major customers

As of 31 December 2018, the Group's top five customers attributed 37.05% of total operating revenue, of which the largest customer accounted for 20.34% of total operating revenue.

None of the Directors, Supervisors, their associates and any shareholders of the Company (which to the knowledge of the Board of Directors own 5% or above of the Company's shares) has any interest in the above-mentioned suppliers or customers.

LIST OF SUBSIDIARIES AND DIRECTORS OF SUBSIDIARIES

Details of major subsidiaries of the Company and directors of the subsidiaries as of 31 December 2018 are set out in note 8 to the financial statements of this annual report.

RESULTS

As of 31 December 2018, the operating income of the Group amounted to RMB25,879.46 million, and net profit attributable to the owners of the parent company was RMB71.32 million. The results of the Group for the year ended 31 December 2018 are set out in the consolidated income statement of this annual report.

DIVIDEND

The Board does not propose the payment of a final dividend for 2018 of the Company.

As of 31 December 2018, the Company received no notification from any shareholders to waive or agree to waive any dividends.

INFORMATION ABOUT DIRECTORS, SUPERVISORS AND SENIOR MANAGEMENT

Details of Directors and Supervisors are set out in the section headed "Directors, Supervisors and Senior Management" in this annual report.

CONFIRMATION OF INDEPENDENCE OF INDEPENDENT NON-EXECUTIVE DIRECTORS

The Company confirmed to have received annual confirmation of independence from each independent non-executive director pursuant to Rule 3.13 of the Rules Governing The Listing of Securities on The Stock Exchange of Hong Kong Limited(the "Listing Rules"), confirming all independent non-executive Directors are independent.

INTERESTS OF DIRECTORS, SUPERVISORS AND SENIOR MANAGEMENT IN THE SHARE CAPITAL

As of 31 December 2018, none of the directors, supervisors and senior management of the Company had any interest or short position in the shares, underlying shares and debentures (as the case may be) of the Company and any of its associated

REMUNERATION OF DIRECTORS AND SUPERVISORS

Remuneration of directors and supervisors of the Company was approved at the general meeting of the Company, in which executive directors, shareholder supervisors and employee supervisors will not receive any remuneration as directors and supervisors. The remuneration of independent non-executive directors and independent supervisors was determined with reference to remuneration of the relevant personnel of companies engaging in similar business or with similar scale as the Company. None of the directors waived or agreed to waive any remuneration.

The remuneration of the directors and supervisors of the Company as of 31 December 2018 is as follows:

(Unit: RMB)

			Contribution to	
		Salaries and other	retirement benefits	
	Fees	benefits	scheme	Total
Executive Directors				
Mr. Si Ze-fu	0	0	0	0
Mr. Wu Wei-zhang	0	618,530	96,499	715,029
Mr. Zhang Ying-jian	0	553,845	91,721	645,566
Mr. Song Shi-qi	0	550,130	89,741	639,871
Total	0	1,722,505	277,961	2,000,466
Independent Non- Executive				
Directors				
Mr. Zhu Hong-jie	0	60,000	0	60,000
Mr. Yu Wen-xing	0	60,000	0	60,000
Mr. Hu Jian-min	0	60,000	0	60,000
Mr. Tian Min	0	50,000	0	50,000
(appointed on 21 March 2018)				
Total	0	230,000	0	230,000
Supervisors				
Mr. Feng Yong-qiang	0	31,020	7,478	38,498
Mr. Chen Guang	0	372,480	75,435	447,915
Mr. Zhu Peng-tao	0	198,764	40,589	239,353
Mr. Zhang Wen-ming	0	367,524	33,444	400,968
Mr. Zhang Jun-quan	0	405,479	58,162	463,641
Total	0	1,375,267	215,108	1,590,375

Details of the remuneration of directors, supervisors and senior management of the Company as of 31 December 2018 are set out in note XI(5) to the financial statements in this annual report.

FIVE HIGHEST PAID PERSONNEL

As of 31 December 2018, the five highest paid personnel in the Company are all senior management of the Company and its subsidiaries. Remuneration of them was over HK\$1 million but below HK\$1.5 million.

		Salaries and other		
	Fees	benefits	scheme	Total
Total remuneration of the five highest paid personnel	НК\$0	HK\$4.9815 million	HK\$0.9995 million	HK\$5.9810 million

CONTINGENT LIABILITIES – GUARANTEES

As of 31 December 2018, total internal guarantees in favour of the Group made by the Company and its subsidiaries amounted to RMB2,035.42 million. No external guarantee was provided. Details of guarantees are set out in note XII(2) to the financial statement of this annual report.

PERMITTED INDEMNITY PROVISION

As provided by applicable laws, each directors of the Company is entitled to be indemnified by respective companies for all costs, charges, losses, fees and liabilities which arise in or are connected to the execution or performance of their duties according to the Articles of Association of the Company. The provision becomes effective in the financial year ended 31 December 2018 and is in effect as at the date of this report.

The Company purchased directors' liability insurance for all directors during the year.

SIGNIFICANT INVESTMENT IN SECURITIES

On 9 October 2018, the Company and HPI entered into the Agreement on the Subscription for Shares Issued Under Nonpublic Issuance by Huaneng Power International, Inc., pursuant to which, the Company will subscribe for 76,335,877 ordinary shares (A shares) issued under the Non-public Issuance by HPI at the subscription price of RMB6.55 per share (equivalent to approximately 90% of the average trading price of the A shares of HPI for 20 consecutive trading days before the Price Determination Date), with the total subscription amount of RMB499,999,994.35 (equivalent to approximately HK\$568,188,268.05). The Company undertook not to transfer the subscribed A shares of HPI within 12 months from the completion date of issuance.

STAFF REMUNERATION, RETIREMENT AND BENEFITS SCHEME

In 2018, the Group continued to deepen its remuneration reform, and further increased the salary distribution to its production core staffs, key positions with significant contribution and backbone persons, so as to make a better flexibility for the income distribution of our staff and promote their enthusiasm, initiative and creativity and also to realize that the income distribution will be matched with economic benefit growth and improvement of labor efficiency, with a view to establishing a harmonious income distribution relationship.

REPORT OF THE DIRECTORS (CONTINUED)

In 2018, the total salaries of the Group amounted to RMB1,639.78 million. The Group has no long-term award scheme for the time being.

Details of the staff retirement and benefits scheme are set out in Note VI(26) to the financial statements in this annual report.

FIXED ASSETS

TAX POLICIES

According to the provisions of Administrative Measures with regard to the Recognition of High and New Technology Enterprises (《高新技術企業認定管理辦法》) jointly issued by the Ministry of Science and Technology, the Ministry of Finance and the State Administration for Taxation of the PRC on 14 April 2008 and the Administrative Guidance with Regard to the Recognition of High and New Technology Enterprises (《高新技術企業認定管理工作指引》) jointly issued by the Ministry of Science and Technology, the Ministry of Finance and the State Administration of Taxation of Finance and the State Administration of Taxation on 8 July 2008, corporations including the Company and its affiliates, including Harbin Electrical Machinery Company Limited, Harbin Boiler Company Limited, Harbin Turbine Company Limited, Harbin Electric Power Equipment Company Limited and HE Harbin Power Plant Valve Company Limited were re-recognised as High and New Technology Enterprises, and shall continue to enjoy a 15% preferential income tax rate, which is significant to their long-term development.

In accordance with regulations of the State Administration of Taxation, the rate for tax rebate applicable to the Group's new export products contracts is 13% effective from 15 October 2003.

Pursuant to the Implementation Measures of the Provisional Regulations of the PRC on Value-added Tax (《中華人民共和國增 值稅暫行條例實施細則》), the Group has been included in the general framework of the value-added tax system reform, which allows the Group to deduct the value-added tax incurred for the purchase of equipment.

Under the Opinions of Central Committee of the Communist Party of China and the State Council on the Comprehensive Revitalization of Historical Industrial Bases of the Northeast Regions (《中共中央國務院關於全面振興東北地區等老工業基地的若 干意見》) in 2016, the Group will continue to enjoy the relevant favourable policies in supporting such revitalization for historical industrial bases of the northeast regions.

CONNECTED TRANSACTIONS AND CONTINUING CONNECTED TRANSACTIONS

The Group has established Measures for Managing Connected Transactions (關連交易管理辦法) to regulate performance of connected transactions and continuing connected transactions. The continuing connected transactions of the Company are monitored by the responsible departments, including the economic operations department, asset finance department and secretariat of the Board. The amendment of relevant system and pricing policies are carried out by the responsible departments which are in charge of relevant works and shall be approved by the Board after discussion with the management of the Company. In addition, relevant pricing systems, process and their implementation are supervised by the responsible departments, and those of our subsidiaries were monitored by relevant departments so as to ensure continuing connected transactions were carried out in accordance with their systems.

The annual review of continuing connected transactions by independent non-executive directors of the Company were based on the annual progress of continuing connected transactions detailed state in the annual report and financial report of the Company, and also the review letter of annual progress of continuing connected transactions issued by the auditor of the Company. The independent directors, where appropriate, inquiry to the management to ensure that sufficient information is obtained to review such transactions and internal control procedures. The independent non-executive directors can ensure that (i) the methods and procedures established by the issuer are sufficient to ensure that the transaction conducted on normal commercial terms and does not prejudice the interests of the issuer and the minority shareholders; and (ii) the issuer has in place internal monitoring procedures, and these transactions were also reviewed by internal audit function.

REPORT OF THE DIRECTORS (CONTINUED)

Details of connected transactions and continuing connected transactions of the Company as of 31 December 2018 are set out Note XI(5) to the financial statements in this annual report. The Company also confirmed that it has complied with the disclosure requirements under Chapter 14A of the Listing Rules in respect of such connected transactions and continuing connected transactions.

As of 31 December 2018, the Group carried out the following connected transactions and continuing connected transactions (other than connected transactions that are exempted under Rule 14A.33 of the Listing Rules):

Continuing Connected Transactions

1. Product and Service Framework Agreement between the Company and Harbin Electric Corporation Co., Ltd ("HE")

On 9 December 2016, the Company entered into a product and service framework agreement with HE, pursuant to which, the Group and HE (together with its subsidiaries excluding the Group, "the Unlisted Harbin Electric Group") will provide products and services to each other during the three financial years from 1 January 2018 to 31 December 2019.

During the financial year from 1 January 2018 to 31 December 2018, the transaction cap for providing services by the Group to the Unlisted Harbin Electric Group was RMB2.00 million, while the actual transaction amount was RMB30,000; the transaction cap for selling products to the Unlisted Harbin Electric Group was RMB12.00 million, while the actual transaction amount was zero. The transaction cap for receiving services by the Group from the Unlisted Harbin Electric Group was RMB84.00 million, while the actual transaction amount was RMB84.00 million, while the actual transaction amount was RMB84.00 million, while the actual transaction amount was RMB64.16 million; the transaction cap for purchasing products to the Unlisted Harbin Electric Group was RMB195.00 million, while the actual transaction amount was RMB19.59 million. The amounts of such transactions did not exceed the cap.

2. Financial Service Framework Agreement between the Company and HE

On 9 December 2016, the Company and HE entered into a financial service framework agreement, pursuant to which, HE Finance Company Limited (the "Finance Company"), a subsidiary of the Company, will provide financial services including depository services, loan services and other financial services to the Unlisted Harbin Electric Group, from 31 December 2016 to 30 December 2019.

During the financial year from 1 January 2018 to 31 December 2018, the Unlisted Harbin Electric Group has highest cumulative daily loan services balance from the Finance Company was RMB220.00 million, of which the actual transaction amount was RMB190.00 million; the maximum service charges and handling fees from other financial services provided by the Finance Company to the Unlisted Harbin Electric Group was RMB2.80 million, of which the actual transaction amount was zero, both of which did not exceed the cap.

3. Management Entrustment Agreement between the Company and HE

On 29 January 2016, the Company entered into the Management Entrustment Agreement with HE, pursuant to which, the Company will provide management services to HE, including but not limited to administration management, human resources and compensation management (including external affairs management), technology and quality control, assets and financial management, integrated organization management, statistic and economic operations management, auditing and internal control management, investments management, strategic developments management, legal affairs management, communications management, marketing management, projects management, production safety management, procedure monitoring management, political affairs and other affairs management. Term of the agreement was from 23 March 2016 to 22 March 2019 and HE shall pay an annual management entrustment fee of RMB3.28 million to the Company.

As of 31 December 2018, HE has fully paid the management fee of RMB3.28 million to the Company.

Confirmation on Continuing Connected Transactions

The Independent Non-Executive Directors of the Company have reviewed the continuing connected transactions (as defined in the Listing Rules) set out in Note XI to the financial statements and confirmed that:as defined in fro gov9 (.8 ats med Tentms(entruNot63.5odu

REPORT OF THE DIRECTORS (CONTINUED)

DETAILS OF SHARE CAPITAL

Shareholding Structure

As of 31 December 2018, the total share capital of the Company comprised 1,706,523,000 shares, of which 1,030,952,000 Domestic Shares (state-owned corporate shares) were held by the HE (representing 60.41% of the entire share capital) and 675,571,000 H shares were held by overseas holders of H shares (representing 39.59% of the entire share capital).

Equity Interests of Substantial Shareholders

As of 31 December 2018 and up to the date of this annual report, the shareholders having an interest and short positions in 5% or more of the issued share capital of the Company of the relevant classes as recorded in the register of interests in shares and short positions required to be kept by the Company pursuant to Section 336 of the Securities and Futures Ordinance (the "SFO") were as follows:

Long positions in the shares of the Company:

		Number of			Percentage of the relevant class of share	Percentage of entire share
Date	Name of shareholders	Class of shares	shares	Capacity	capital	capital
As at 31 December 2018	Harbin Electric Corporation Co., Ltd.	State-owned legal person shares	1,030,952,000	Beneficial Owner	100%	60.41%

Save as disclosed above, the register required to be kept under section 336 of the SFO showed that the Company had not been notified of any interests or short positions in the shares and underlying shares of the Company as of 31 December 2018.

Holding Range of Shareholders

The Company has sufficient public float. As of 31 December 2018, the top ten registered shareholders holding the largest quantity of shares were as follows:

			Percentage of	
No.	Name of Shareholder	Number of Shares	Shares Held	Remarks
1	HARBIN ELECTRIC CORPORATION CO., LTD.	1,030,952,000	60.41%	State-owned legal person shares
2	HKSCC NOMINEES LIMITED	627,978,598	36.80%	H shares
3	TANG KEUNG LAM	28,000,000	1.64%	H shares
4	TANG'S INVESTMENTS LIMITED	17,000,000	1.00%	H shares
5	YIP CHOK CHIU	360,000	0.02%	H shares
6	CHEUNG YUM TIN	200,000	0.01%	H shares
7	HO YUN HUNG	200,000	0.01%	H shares
8	NG KAM WAN	110,000	0.01%	H shares
9	HO CHI KUN	100,000	0.01%	H shares
10	NAM LEE FAT	88,000	0.01%	H shares

Analysis of Shareholding of Holders of H Shares

Based on the register of members as at 31 December 2018, the shareholding of holders of H shares as follows:

	Number of	Number of	Percentage to
Range	Shareholders	Shares Held	Issued H Shares
1–1,000	4	402	0.00%
1,001–5,000	46	128,000	0.02%
5,001-10,000	43	344,000	0.05%
10,001–100,000	44	1,250,000	0.19%
100,001 and above	7	673,848,598	99.75%
Rounding (to whole numbers)			-0.01%
Total	144	675,571,000	100.00%

MODEL CODE

The Company, having made specific enquiry to the Directors, confirms that all directors complied with the Model Code for Securities Transactions by Directors of Listed Issuers set out in Appendix 10 of the Listing Rules throughout the period.

CORPORATE GOVERNANCE CODE

The Company has been actively enhancing the Company's corporate governing structure and standardized the Company's operations through strictly complying with relevant provisions such as the Company Law of the People's Republic of China and the Securities Law of the People's Republic of China. Directors of the Company strived to maintain corporate governance of high standard and believe quality governance is a key to long-term success and sustainable development of the Company's business.

In 2018, the Company has complied with the Corporate Governance Code and Corporate Governance Report contained in Appendix 14 of the Listing Rules of the Hong Kong Stock Exchange. Details of which are set out in the section headed "Corporate Governance Report" in the annual report.

AUDIT COMMITTEE

The Audit Committee has reviewed the audited financial statements, continuing connected transactions, internal control and risk management of the Group for the year ended 31 December 2018, and discussed with the Board the financial reporting procedures as well as the internal control system of the Group.

AUDITORS

The financial statement of the Company for the year ended 31 December 2018 has been audited by BDO China Shu Lun Pan Certified Public Accountants LLP, which was appointed at the 2017 annual general meeting of the Company. Its annual remuneration for the year was RMB2.50 million. The auditor is eligible and willing to offer itself for re-appointment. The resolution to re-appoint the auditor and to authorise the Board to determine its remuneration will be proposed at the 2018 annual general meeting of the Company.

By order of the Board Harbin Electric Company Limited Ai Li-song Company Secretary

7 March 2019

REPORT OF THE BOARD OF SUPERVISORS

To all shareholders:

For the year ended 31 December 2018, all members of the Board of Supervisors ("the Board of Supervisors") of Harbin Electric Company Limited ("the Company") duly performed their functions with taking the interests of the Company and all shareholders into account in accordance with the relevant regulations of the Company Law of the People's Republic of China, the Rules Governing the Listing of Securities on The Stock Exchange of Hong Kong Limited and the Articles of Association of the Company. The Board of Supervisors has carried out an all-round supervision on significant decision matters including operation management, financial conditions and dividend distribution of the Company. In addition, the Board of Supervisors actively participated in significant events of the Company, such as the production and operation of the Company, which promoted the Company's work in a smooth manner.

During the period, the Board of Supervisors convened two meetings and attended five Board meetings in person.

	Number of attendance					
	required in meetings of			Number of attendance		
	the Board of	Attendances	Attendance	required in the	Attendances	Attendance
Name of Directors	Supervisors	in person	rate	Board meetings	in person	rate
Mr. Feng Yong-qiang	2	1	50%	5	1	20%
Mr. Chen Guang	2	2	100%	5	5	100%
Mr. Zhang Wen-ming	2	2	100%	5	5	100%
Mr. Zhang Jun-quan	2	2	100%	5	5	100%
Mr. Zhu Peng-tao	2	2	100%	5	5	100%

Attendance of Supervisors at meetings in 2018

For all related works of the Company in 2018, the Board of Supervisors gave the following independent opinions:

 During the period, the Company strictly complied with the nation's laws and regulations, operated in accordance with the procedures regulating listing companies, and duly executed various resolutions passed at the general meetings. The Company achieved satisfying results from all works during the year, which laid a solid foundation for the smooth and sound development of the Company.

- 2. The Board of Supervisors considered that the Board of Directors and Senior Management of the Company have duly and actively performed their duties and protected the interests of the shareholders. The Board and all Directors earnestly carried out their rights and obligations under the Company Law of the People's Republic of China, the Rules Governing the Listing of Securities on The Stock Exchange of Hong Kong Limited and the Articles of Association of the Company, made decisions on significant issues such as production and operation of the Company in accordance with laws and regulations. The Senior Management duly implemented resolutions passed at the Board meetings, advanced each work on all fronts and ensured smooth going concern of the Company. During the period, none of the members of the Board and Senior Management was found to breach of the nations' laws and rules and the Articles of the Association of the Company or act against the interests of the Company, the shareholders and employees.
- 3. The Board of Supervisors has reviewed the Company's financial system and conditions and considered that the Company's financial system has an integrated structure and a sound system, and the financial works have been operated orderly according to the internal control system and risk management. Relevant information such as annual financial report and the dividend payment scheme to be proposed by the Board of Directors for approval at the Annual General Meeting has objectively and truly reflected the financial position and operating results of the Company. The dividend payment scheme has taken into account both the interests of the shareholders and the Company's long-term development. Statutory surplus reserve made in the year has complied with the provisions of the laws and regulations and the Articles of Association of the Company.
- 4. The Board of Supervisors has reviewed the Report of the Directors and considers that the report truly and objectively reflected the actual conditions of each related work of the Company during the period.

The Board of Supervisors sincerely appreciates the trust and support from all colleagues and the shareholders of the Company, and will continue to explore new supervisory approaches and methods, further consolidate resources for supervision so as to enhance our management, assisting and ensuring the realization of the Company's targets for all works.

By order of the Board of Supervisors Feng Yong-qiang Chairman

Harbin, the PRC 7 March 2019

CORPORATE GOVERNANCE PRACTICES

The Company has been actively enhancing the Company's corporate governing structure and standardized the Company's operations through strictly complying with relevant provisions such as the Company Law of the People's Republic of China and the Securities Law of the People's Republic of China. The Board of the Company is committed to maintaining a high standard of corporate governance, and believes that good corporate governance practices are crucial to the success and sustainable development of the Company's operation in the long run.

In 2018, the Company has fully complied with all code provisions set out in the Corporate Governance Code and Corporate Governance Report in Appendix 14 of the Listing Rules of The Stock Exchange of Hong Kong and, where appropriate, adopted the recommended best practices as specified therein.

The Board of the Company is responsible for the corporate governance functions. In 2018, the Board of the Company has strictly observed the policies and practices in compliance with laws and regulatory requirement, and also enacted and amended its regulations with reference to those policies and practices, with an aim to perfect our corporate governance policies and practices. The Company continues to focus on the training and continuing professional development of directors and senior management, and actively carries out internal review and rectification work to improve the level of the Company's governance.

CODE OF CONDUCT REGARDING DIRECTORS' SECURITIES TRANSACTIONS

The Company has adopted the Model Code for Securities Transactions by Directors of Listed Issuers set out in Appendix 10 of the Listing Rules of The Stock Exchange of Hong Kong as the code of conduct regarding directors' securities transactions. In response to a specific enquiry by the Company, all Directors confirmed that they complied with the Model Code for Securities Transactions by Directors of Listed Issuers at all applicable times during 2018.

BOARD OF DIRECTORS

The major duties of the Board of Directors of the Company are to exercise the discretion in management decision according to the authorization by the general meeting with respect to the development strategies, management structure, investment and financing, planning and management and financial control, details are set out in the Articles of Association.

Composition of Board of Directors

During 2018, the Board of Directors of the Company has 8 directors, of which 4 are independent non-executive directors. During the period, on 21 March 2018, the Board of directors appointed Mr. Tian Min as independent non-executive directors in accordance with the authorization from the general meeting. As of 31 December 2018, members of the Board of Directors of the Company were:

Executive directors: Si Ze-fu (Chairman), Wu Wei-zhang, Zhang Ying-jian, Song Shi-qi

Independent non-executive directors: Zhu Hong-jie, Yu Wen-xing, Hu Jian-min, Tian Min

CORPORATE GOVERNANCE REPORT (CONTINUED)

Biographies of the members of the Board of Directors are included in the section headed "Directors, Supervisors and Senior Management" in this annual report.

There were no financial, business, family or other material or relevant relationships among members of the Company's Board of Directors.

Independent non-executive directors

During 2018, the Board of Directors of the Company was comprised of 4 independent non-executive directors, namely Mr. Zhu Hong-jie, Mr. Yu Wen-xing, Mr. Hu Jian-min, Mr. Tian Min.

During the reporting period, all the Independent non-executive Directors attended the meetings of the Board of Directors with a prudent and responsible attitude during the term of directorship. They fully utilized their experiences and expertise, made substantial contribution towards the improvement and perfection of the corporate governance mechanism, the important decision-making process and the review of connected transactions. They also provided balanced and objective advice with regard to important decisions and connected transactions of the Company, further standardized the decision-making process of the Board of Directors and made this process more scientific, thereby protecting the interests of the Company and all shareholders as a whole.

The Company confirmed that it has received annual confirmation from each independent non-executive director in respect of his/her independence.

Meetings of the Board of Directors

During 2018, the Board of the Company convened 14 meetings to discuss and make decision on the major issues in the production and operation of the Company, including the Company's overall strategy, investment plan, operation and financial performance, appointment and removal of major personnel, and major institutional adjustments, 5 of which were regular meetings that directors presented in person or by authorized proxy. The Independent non-executive Directors of the Company did not have dissenting opinions regarding any of the Company's decisions. Attendances of the meetings are as follows:

Attendance of Directors at meetings of the Board of Directors in 2018

Name of Director	Number of Attendance Required	Attendances in Person	Number of Attendance by Alternate Director	Attendance rate
	· · · ·			
Mr. Si Ze-fu	14	14	0	100%
Mr. Wu Wei-zhang	14	13	1	92.86%
Mr. Zhang Ying-jian	14	13	1	92.86%
Mr. Song Shi-qi	14	14	0	100%
Mr. Zhu Hong-jie	14	13	1	92.86%
Mr. Yu Wen-xing	14	14	0	100%
Mr. Hu Jian-min	14	14	0	100%
Mr. Tian Min	12	12	0	100%

CORPORATE GOVERNANCE REPORT (CONTINUED)

The relevant information and latest development of the statutory, regulatory and other continuous responsibilities of the Company's Board of Directors can be obtained by all Directors through the Company Secretary in a timely manner, so as to ensure all Directors understand his/her duties, and the procedures of the Board of Directors are consistently followed by and applicable laws and regulations are duly complied with. The Directors and the Board of Directors' special committees of the Company have the right to engage independent professional organizations for their service according to the requirement of their duties; reasonable costs incurred therefrom are borne by the Company.

In 2018, the Company held the annual general meeting, general meeting for holders of H Shares and general meeting for holders of Domestic Shares once respectively, and all the directors attended the general meeting.

Attendance of Directors at general meeting in 2018

	Number of Attendance	Attendances	Attendance
Name of Director	Required	in Person	rate
Mr. Si Ze-fu	3	3	100%
Mr. Wu Wei-zhang	3	3	100%
Mr. Zhang Ying-jian	3	3	100%
Mr. Song Shi-qi	3	3	100%
Mr. Zhu Hong-jie	3	3	100%
Mr. Yu Wen-xing	3	3	100%
Mr. Hu Jian-min	3	3	100%
Mr. Tian Min	3	3	100%

The management of the Company is authorized by the Board to be responsible for the management of the Company's operations and day-to-day affairs, and to report to the Board. In 2018, the management of the Company takes its responsibilities seriously and conscientiously by constantly improving the Company's management level and preventing from risks, to ensure the steady and healthy development of the Company throughout the year.

Training of the Directors

Ongoing development and training helps Directors keep abreast of current trends and issues facing the Company, while enabling them to update and refresh their skills and knowledge necessary for the performance of their duties. During 2018, the Company actively organized the training and provided sustainable development opportunities for the Directors, and reported the daily business briefing and market information of the Company, which greatly strengthened the knowledge and skills necessary for all the Directors.

In 2018, the directors of the Company attended the training courses such as training course for external directors of central enterprises organized by the SASAC, and listened to the specialized seminars such as key work related to macroeconomic situation analysis and the central enterprise reform and development; the executive directors of the Company attended the training courses such as "Seminar on Deepening Supply-side Structural Reform". In 2018, the directors of the Company received an aggregate of above 900 hours of training courses. These courses further enhanced the directors' skills and knowledge, enabling them to make greater contributions to the development of the Company.

CHAIRMAN AND PRESIDENT

During 2018, the Chairman of the Company was Mr. Si Ze-fu, and the President of the Company was Mr. Wu Wei-zhang.

Positions of the Chairman and the President of the Company are held by different individuals with distinct division of responsibilities. The Chairman presides over meetings of the Board of Directors and reviews on the implementation of matters resolved by the Board of Directors. The President is responsible for management and coordination of the operations of the Company, implementation of the resolutions passed by the Board of Directors and making day-to-day decisions.

SPECIAL COMMITTEES UNDER THE BOARD

The Board of the Company has established four special committees, namely the Audit Committee, the Nomination Committee, the Remuneration Committee and the Strategy Development Committee, whose members are all Directors of the Company.

During 2018, the meetings convened by the special committees under the Board of the Company included 2 Nomination Committee meetings; 1 Remuneration Committee meeting; 2 Audit Committee meetings; and 3 Strategy Development Committee meeting. Each Director has attended the meeting of the committee in which he/she acted as a member, and had a thorough discussion on the related issues, providing quality, constructive opinions and advices. Attendances of the meetings are as follows:

Audit Committee		No	mination Commi	Committee Remuneration Committee			Strateg	Strategy Development Committee				
	Attendance	Attendances	Attendance	Attendance	Attendances	Attendance	Attendance	Attendances	Attendance	Attendance	Attendances	Attendance
Name of Director	Required	in Person	Rate	Required	in Person	Rate	Required	in Person	Rate	Required	in Person	Rate
Mr. Si Ze-fu				2	2	100%						
Mr. Wu Wei-zhang				-	-	100/0				3	3	100%
Mr. Zhang Ying-												
jian										3	3	100%
Mr. Song Shi-qi							1	1	100%			
Mr. Zhu Hong-jie	2	2	100%				1	1	100%			
Mr. Yu Wen-xing	2	2	100%				1	1	100%	3	3	100%
Mr. Hu Jian-min				2	2	100%				3	3	100%
Mr. Tian Min	2	2	100%	1	1	100%						

Attendance of Directors at meetings of special committees under the Board in 2018

Audit Committee

The main responsibilities of the Audit Committee under the Board of the Company are: to monitor the Company's compliance with accounting standards and rules of stock exchanges, to review and supervise the internal control and risk management of the Company, to audit interim and annual results of the Company, and to discuss any issues with the auditors.

The Audit Committee under the Board of the Company totally comprises of independent non-executive directors: prior to 21 March 2018, the members of the Audit Committee under the Board of the Company were Mr. Zhu Hong-jie and Mr. Yu Wen-xing, and chairman of the Committee was vacant. On 21 March 2018, Mr. Tian Min was appointed as chairman of the Audit Committee. As at 31 December 2018, the members of the Audit Committee under the Board of the Company were Mr. Tian Min, Mr. Zhu Hong-jie and Mr. Yu Wen-xing, and independent non-executive, Mr. Tian Min was the chairman of the Committee.

CORPORATE GOVERNANCE REPORT (CONTINUED)

In 2018, the Audit Committee held a total of 2 meetings and accomplished the following key tasks:

No.	Summary of Work
1	Agreeing the proposal of conducting entrusted investment business by subsidiaries and submitting it to the Board of Directors
2	Agreeing the proposal of renewal loan by subsidiaries and submitting it to the Board of Directors
3	Agreeing the proposal of financial writing-off of assets impairment provision made by subsidiaries and submitting it to the Board of Directors
4	Agreeing the contents in Annual Report of 2017 and submitting them to the Board of Directors
5	Agreeing the Company's self-assessment report of 2017 on internal control and risk management and submitting it to the Board of Directors
6	Agreeing the Company's contents of Interim Report of 2018 and submitting them to the Board of Directors

The Audit Committee together with external auditor BDO China Shu Lun Pan Certified Public Accountants LLP (special general partnership) have reviewed the financial statements included in the 2018 Annual Report, confirmed that these financial statements were prepared in accordance with China Accounting Standards and fairly presented the annual financial positions and results of the Group for the year ended 31 December 2018.

The Audit Committee has reviewed the self-assessment report of 2018 on internal control and risk management and confirmed that: as of 31 December 2018, the risk management and internal control system has operated effectively; the Company has adopted effective monitoring mechanism to rectify the issues in time; and the Company has properly complied with the stipulations on the risk management and internal control system in the Corporate Governance Code.

Nomination Committee

The main responsibilities of the Nomination Committee under the Board of the Company are: to make recommendations to the Board on its structure and composition according to the actual status of the Company, and to make recommendations on the election of directors and the appointment of senior management.

Before 21 March 2018, the members of the Nomination Committee under the Board of the Company included Mr. Si Ze-fu and Mr. Hu Jian-min, Chairman of the Company, Mr. Si Ze-fu being the chairman of the committee. On 21 March 2018, Mr. Tian Min was appointed as independent non-executive director and member of the Nomination Committee under the Board of the Company. As of 31 December 2018, the members of the Nomination Committee under the Board of the Company included Mr. Si Ze-fu, Mr. Hu Jian-min and Mr. Tian Min; and two thirds of the members of the Nomination Committee were independent non-executive directors, Chairman of the Company, Mr. Si Ze-fu being the chairman of the Committee.

CORPORATE GOVERNANCE REPORT (CONTINUED)

In 2018, the Nomination Committee held a total of 2 meetings and accomplished the following key tasks:

No.	Summary of Work
1	Agreeing the nomination of independent non-executive directors and submitting it to the Board of Directors
2	Agreeing the nomination of senior Vice-president and submitting it to the Board of Directors

The Nomination Committee is committed to identifying, reviewing and screening the candidates of the director and senior management of the Company, and making recommendations to the Board after a strict consideration on various factors, such as gualification, work experience and operation capability. The Nomination Committee recognizes that diversity in Board members would be beneficial to the improvement of performance of the Company. The composition of the Board has been based on a range of diversified perspectives, including but not limited to age, educational background, professional experience, knowledge and skills.

Remuneration Committee

The main responsibilities of the Remuneration Committee under the Board of the Company are: to research into the remuneration system and policies of the Company and to make recommendations on the remuneration of the Directors and Senior Management to the Board.

As of 31 December 2018, the members of the Remuneration Committee were Mr. Yu Wen-xing, Mr. Zhu Hong-jie and Mr. Song Shi-qi, and two thirds of the members of the committee were independent non-executive directors and independent non-executive director Mr. Yu Wen-xing was the chairman of the Remuneration Committee.

In 2018, the Remuneration Committee held one meeting and accomplished the following key tasks:

No.	Summary of Work
1	Listening to the management measure of business performance appraisal of subordinate units
2	Listening to the business performance appraisal results of subordinate units in 2017

Strategy Development Committee

The main responsibilities of the Strategy Development Committee under the Board of the Company are: to conduct research on the Company's strategic development plans, governance policies, significant investment and financing plans that require the approval of the Board, capital operation and asset operation, and to advise and make recommendations on the above matters.

As of 31 December 2018, the members of the Strategy Development Committee under the Board of the Company were Mr. Wu Wei-zhang, Mr. Zhang Ying-jian, Mr. Yu Wen-xing and Mr. Hu Jian-min and executive director Mr. Wu Wei-zhang was the chairman of the committee.

In 2018, the Strategy Development Committee held a total of 3 meetings and accomplished the following key tasks:

No.	Summary of Work
1	Agreeing the related major investment issues and submitting them to the Board of Directors
2	Agreeing the 2017 governance report and submitting to the Board of Directors

The Strategy Development Committee under the Board of has reviewed this report and confirmed that: the Company strived to maintain corporate governance of high standard and believed that quality governance is a key to long-term success and sustainable development of the Company's business. In 2018, the Company fully complied with the stipulations in the Corporate Governance Code and Corporate Governance Report contained in Appendix 14 of the Listing Rules of the Hong Kong Stock Exchange and, when appropriate, adopted the recommended best practices as specified therein.

AUDITORS AND THEIR REMUNERATION

During 2018, the remuneration of BDO China Shu Lun Pan Certified Public Accountants LLP (special general partnership), the Company's auditor, amounted to RMB2.50 million. The Company did not pay the remuneration in terms of services such as the review of the interim financial statements and connected transaction letters provided by BDO China Shu Lun Pan Certified Public Accountants LLP (special general partnership).

BDO China Shu Lun Pan Certified Public Accountants LLP (special general partnership) and the Board of Directors have reviewed the financial statements included in the Annual Report of 2018, confirmed that the financial statements were prepared in accordance with China Accounting Standards and fairly presented the annual financial positions and results of the Group for the year ended 31 December 2018.

The Board of Directors has recommended to the General Meeting to re-appoint BDO China Shu Lun Pan Certified Public Accountants LLP (special general partnership) as the auditors for the Company's 2019 financial statements.

CORPORATE GOVERNANCE REPORT (CONTINUED)

COMPANY SECRETARY

In 2018, Mr. Ai Li-song was the Company Secretary of the Company, and Mr. Tung Tat Chiu, Michael, Joint Secretary of the Company, will assist Mr. Ai to carry out the duties as the Company Secretary. In 2018, Mr. Ai participated in no less than 15 hours of professional training held by organizations such as the Hong Kong Institute of Chartered Secretaries.

SHAREHOLDERS RIGHTS

Pursuant to the Articles of Association, upon the requisition in writing of holders of 10% or more shares issued by the Company with voting rights, the Board shall convene an interim general meeting within two months. When the Company convenes an annual general meeting, shareholders holding 5% or more of the total shares carrying the voting right of the Company are entitled to propose new proposals to the Company in writing. The Company shall include in the agenda of that meeting those matters contained in the proposal that fall within scope of the responsibility of the general meeting.

Shareholders who intend to attend the general meeting shall give a written reply to the Company for confirming his attendance 20 days prior to the meeting.

When shareholders request to convene an interim general meeting or class meeting, the following procedures shall be followed:

- (I) Two or more shareholders who hold more than 10% (including 10%) of the shares in total with voting rights at the meeting to be held may sign one or more written request in the same format, and submit to the Board of Directors to convene interim general meeting or class meeting of shareholders and clarify the issue of the meeting. The Board of Directors shall convene an interim general meeting or a class meeting in time after receiving the above written request.
- (II) If the Board of Directors does not dispatch a notice for convening the meeting within 30 days after receiving the above written request, shareholders requesting may convene the meeting on their own within 4 months after receipt of the request by Board of Directors.

The Company safeguards interests of the shareholders, treats all shareholders equally, and initiates active participation of shareholders in corporate governance. As the stakeholders of the Company, shareholders enjoy the rights provided by laws and regulations and undertake commensurate obligations. Shareholders enjoy rights to information and rights to decision-making in respect of the Company's important matters. Shareholders may put forward their enquiries on any relevant matters to the Board. The Board shall provide sufficient information to enable these enquiries to be properly directed.

Shareholders can contact the Company via various channels, such as telephone, fax and e-mail. The recommendations of shareholders can be smoothly fed back to the Board of the Company. The copies of the minutes of general meeting are available for inspection during the business hours of the Company free of charge. Shareholders of the Company can request a copy of the minutes, the Company will send out the copy within 7 days after collection of reasonable charges.

The controlling shareholder of the Company is Harbin Electric Corporation Co., Ltd., a state-owned company registered in the People's Republic of China.

INFORMATION DISCLOSURE AND MANAGEMENT OF INVESTOR RELATIONS

The Company continuously enhances its information disclosure management and promotes its investor relations management. The Company discloses information on an open, fair, true, accurate, complete and timely ground and strictly follows the related disclosure requirements of relevant laws and regulations, the Listing Rules and the Articles of Association of the Company. In our effort to enhancing the management of investor relations, the Company issues its Interim Reports and Annual Reports and discloses matters such as connected transaction and change of directors, and profitability of the Company in a timely manner and enhancing the transparency of the Company.

The Company diligently receives its investors. During 2018, the Company communicated with more than 80 investors, and organized activities such as press conferences, performance presentations and road shows, with a view to updating the investors on the Company's latest development and prospects, and in turn strengthening the relationship with the investors and enhancing the transparency of the Company.

The secretariat of the Board of the Company is responsible for the information disclosure and investor relations management. The Company strictly performs its duties, and continuously enhances its corporate governance structure so as to improve its management standard by strictly following the requirements of relevant laws and regulations of local and overseas securities regulatory organizations.

AMENDMENTS TO ARTICLES OF ASSOCIATION

There is no amendment to the Articles of Association the Company during the year of 2018.

RISK MANAGEMENT AND INTERNAL CONTROL

The Audit Committee of the Board of the Company is responsible for assessing and determining the nature and extent of risk which the Company is willing to accept in reaching its strategic goals, as well as ensuring that the Company establishes and maintains an appropriate and effective risk management and internal control system. The Board of Directors monitors and supervises the management in the design, implementation and supervision of the risk management and internal control system, while the management provides confirmation to the Board of Directors as to whether such system is effective.

The Company has a comprehensive risk management and internal control system in place, where the Board of Directors is responsible for the risk management and internal control system, and fully implements the relevant requirements of the Internal Control Guideline and continues to optimize the internal control system and self-assessments and continuous improvements. Through incentive measures and the guidance of corporate culture, the complete internal control system of the Company and its effective implementation are ensured.

The Company monitors and supervises the disclosure of financial information by the Company, as well as operations and internal control activities regularly or where necessary, so as to ensure the transparency of information disclosure and effectiveness of its risk management and internal control mechanism.

In 2018, the Company has reviewed the risk management and internal control system and has completed its self-assessment report on internal control and risk management and then approved by the Audit Committee of the Board.

AUDITORS' REPORT

Xin Kuai Shi Bao Zi [2019] No.ZE10033

To the shareholders of Harbin Electric Company Limited:

I. AUDIT OPINION

We have audited the accompanying financial statements of Harbin Electric Company Limited (the "Company"), which comprise the consolidated and parent company's balance sheets as at 31 December, 2018, the consolidated and parent company's income statements as at 31 December, 2018, the consolidated and parent company's cash flow statements, and the consolidated and parent company's statements of changes in equity, as well as notes to the financial statements.

We believe that the attached financial statements are prepared in all material respects which in accordance with the Accounting Standards for Business Enterprises, and fairly reflect the consolidated and parent company's financial position of Company as at 31 December 2018, the Company's operating results and cash flow.

II. THE BASIS FOR THE FORMATION OF AUDIT OPINIONS

We conducted the audit in accordance with the Chinese Auditing Standards for Certified Public Accountants. The "Responsibilities of Certified Public Accountants for Auditing of Financial Statements" in the audit report further illustrate our responsibilities under these guidelines. In accordance with the Code of Professional Ethics of Chinese Certified Public Accountants, we are independent of HEC and have performed other duties in respect of professional ethics. We believe that the audit evidence we have obtained is sufficient and appropriate to provide the basis for the publication of the audit opinion.

AUDITORS' REPORT (CONTINUED)

Key audit matters	Audi	Audit reaction		
	(5)	We adopted the sampling method to execute the following procedures on the estimated total cost of the project:		
		 Check the component items of the estimated total costs to the supporting documentations such as procurement contracts to identify whether the estimated total cost is missing or not; 		
		 Assess the reasonableness of the estimated cost by discussing with the project engineers and reviewing relevant supporting documentations. 		
(II) Bad debt provision for accounts	receivable			
On December 31, 2018, the or value of notes receivable and acc receivable and other receivab the consolidated financial statem The "Company" was 15,880,887,0 yuan, and the total provision o	counts les in nent of 068.82	We evaluated and tested the internal control of management's review, assessment and determination of impairment of receivables, including control of identifying objective evidence of impairment and calculating impairment allowances.		
debts was 4,823,699,812.46 When there was objective evid that the receivables are impaire management calculated the pro for individual impairment based difference between the present va	yuan. (2) dence d, the vision on the	We selected the sample to check the accuracy of the aging analysis form of the receivables prepared by the management, and tested the automatic control of the information system related to the maintenance aging analysis table.		
the estimated future cash flows a carrying amount. For receivables v objective evidence of impairmer management estimated by class them into many portfolios accord the characteristics of credit risk. on the actual loss rate of the por	nd the (3) vithout nt, the sifying ling to Based	We selected receivables with significant amount or high risk and tested the recoverability independently. In assessing the recoverability of receivables, we examined relevant supporting evidence, including post-acquisition receipts, customer credit history, operations and repayment ability, and external lawyers' confirmation reply letters.		
of receivables with similar cred characteristics in previous year the ageing analysis, the manag determined the provision for bad associating with the current situ As the amount was significan the management had made ma judgments in determining the impa	ement debts uation. It and aterial irment	We assessed whether the management's method and calculation of classifying receivables into several portfolios for impairment assessment are proper by considering the actual amount and circumstances of actual bad debts in the history of similar receivables portfolios, combined with factors such as customer credit and market conditions.		
of the receivables, we identified impairment of receivables as a key				

issue.

IV. OTHER INFORMATION

Harbin Electric Company Limited's management (hereinafter referred to as management) is responsible to other information which includes information covered in Harbin Electric's 2018 Annual Report, but does not include financial statements and our audit reports.

Our audit opinion on the financial statements does not cover any other information, and we do not publish any form of forensic conclusions on other information.

In conjunction with our audit of the financial statements, our responsibility is to read other information in the course of considering whether other information is materially inconsistent with the financial statements or what we have learned in the course of the audit or that there is a material misstatement.

Based on the work we have already done, we should report the fact if we determine that there is a material misstatement of the other information. In this respect, we have no need to report any matter.

V. MANAGEMENT AND GOVERNANCE'S RESPONSIBILITY FOR THE FINANCIAL STATEMENTS

The management of the Company shall be responsible for the preparation of financial statements in accordance with the Accounting Standards for Business Enterprises to enable them to be fairly reflected and to design, implement and maintain the necessary internal controls so that there is no material misstatement due to fraud or error in the financial statements.

In the preparation of the financial statements, the management is responsible for assessing the Company's continuing operating capacity, disclosing matters relating to continuing operations (if applicable) and applying the continuing operating assumptions unless the management plans to liquidate the Company, cease to operate or otherwise Realistic choice.

The governance is responsible for overseeing the financial reporting process of the Company.

VI. THE CPA'S RESPONSIBILITY OF AUDITING FINANCIAL STATEMENTS

Our objective is to obtain a reasonable assurance of the financial statements whether there is a material misstatement due to fraud or error and to issue an audit report containing audit opinion. Reasonable assurance is a high level of assurance, but there is no guarantee that audits carried out in accordance with the audit criteria will always be found in the presence of a material misstatement. Mistakes may be caused by fraud or error, and it is generally considered that the misstatement is significant if it is reasonably expected that the misstatement alone or aggregates may affect the economic decisions made by the users of the financial statements based on the financial statements.

AUDITORS' REPORT (CONTINUED)

In the course of carrying out the audit in accordance with the audit criteria, we used professional judgment and maintained professional suspicion. At the same time, we also perform the following tasks:

- (1) Identify and evaluate the risk of material misstatement of financial statements due to fraud or error; design and implement audit procedures to address these risks and obtain adequate and appropriate audit evidence as a basis for issuing audit opinions. As fraud may involve collusion, forgery, intentional omission, false statements may above internal controls, the risk of significant misstatement due to fraud is higher than the risk of not finding a significant misstatement due to an error.
- (2) Understand the internal controls related to auditing to design appropriate audit procedures, but not for the purpose of commenting on the effectiveness of internal controls.
- (3) Evaluate the appropriateness of accounting policies adopted by management and the rationality of accounting estimates and relevant disclosures.
- (4) Draw conclusions about the appropriateness of management's use of the going concern assumption. At the same time, according to the audit evidence obtained, it is possible to draw conclusions on whether there are material uncertainties on the events or circumstances that result in significant doubt about Harbin Electric Corporation's ability to continue as a going concern. If we conclude that there is material uncertainty, the auditing standards require us to bring the relevant disclosures in the financial statements to the users of the statements in the audit report; if the disclosure is not sufficient, we should publish non-unqualified opinions. Our conclusions are based on information available as of the date of the audit report. However, future events or circumstances may result in Harbin Electric Corporation's inability to continue to operate.
- (5) Evaluate the overall presentation, structure and content (including disclosure) of the financial statements and to assess whether the financial statements reflect the relevant transactions and events fairly.
- (6) Obtain sufficient and appropriate audit evidence of the financial information of the entity or business activity of the Company to express an opinion on the financial statements. We are responsible for directing, supervising and performing group audits. We take full responsibility for the audit opinion.

We communicate with the governance about planned audit scope, timing, and major audit findings, including communicating the internal control deficiencies identified in our audit.

We also provide the governance with a statement that we have complied with the ethical requirements relating to our independence and communicate with the governance on all relationships and other matters that may reasonably be considered to affect our independence, as well as the relevant precautions (if applicable).

AUDITORS' REPORT (CONTINUED)

From the matters passed through the governance, we determine which matters are most important to the audit of the current financial statements and thus constitute key audit matters. We describe these matters in our audit reports,

CONSOLIDATION BALANCE SHEET

		December 31,	January 1,	December 31,
Items	Notes	2018	2018	2017
Current assets:				
Cash and bank	VI (I)	12,543,251,700.19	16,165,238,281.47	16,165,238,281.47
Settlement reserve				
Due from banks and other financial institutions	VI (II)	600,000,000.00		
Transactional financial assets				
Financial assets at fair value through profit and loss				
Derivative assets				
Notes receivable and accounts receivable	VI (III)	9,787,027,952.87	11,585,761,383.44	14,951,037,967.00
Prepayments	VI (IV)	3,592,286,216.57	5,389,851,256.88	5,389,851,256.88
Premium receivable				
Reinsurance premium receivable				
Reinsurance reserve receivable				
Other receivables	VI (V)	1,270,159,303.49	956,987,640.88	956,987,640.88
Buying back the sale of financial assets				
Inventories	VI (VI)	10,454,912,311.25	12,099,669,344.43	15,546,042,302.41
Including: raw materials		3,212,257,379.48	3,480,285,176.50	3,480,285,176.50
Merchandise inventories (finished goods)		344,585,898.98	426,733,313.77	426,733,313.77
Contract assets	VI (VII)	8,233,457,249.78	6,811,649,541.54	
Held-for-sale assets				
Current portion of non-current assets	VI (VIII)	49,955,000.00		
Other current assets	VI (IX)	781,645,718.79	3,009,630,060.28	3,009,630,060.28
Total current assets		47,312,695,452.94	56,018,787,508.92	56,018,787,508.92

(Apart from special notes: the unit of amount is RMB)

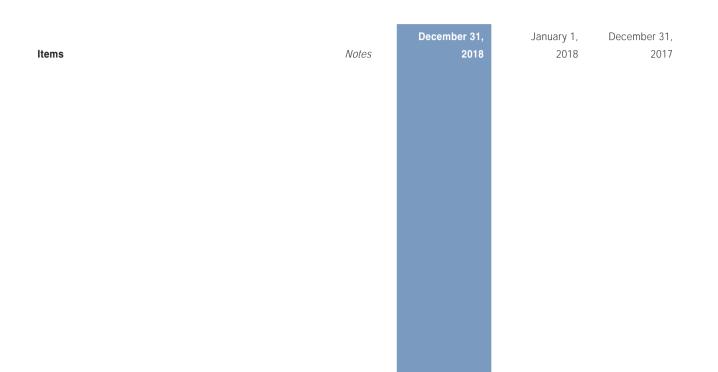
		December 31,	January 1,	December 31,
Items	Notes	2018	2018	2017
Non-current assets:				
Loans and advances issued	VI (X)		492,068.11	492,068.11
Debt investments				
Available-for-sale financial assets				85,895,000.00
Other debt investments	VI (XI)		49,300,000.00	
Held-to-maturity investments				
Long-term receivables	VI (XII)	3,358,126.45	2,831,982.28	2,831,982.28
Long-term equity investments	VI (XIII)	182,173,650.81	202,785,739.51	202,785,739.51
Other equity instruments investments	VI (XIV)	716,953,772.26	36,595,000.00	
Other non-current financial assets				
Investment property	VI (XV)	233,173,255.85	230,786,722.78	230,786,722.78
Fixed assets	VI (XVI)	5,868,709,413.99	5,960,919,220.49	5,960,919,220.49
Construction in progress	VI (XVII)	664,086,992.85	863,769,342.73	863,769,342.73
productive biological assets				
Oil and gas assets				
Intangible assets	VI (XVIII)	767,164,480.73	771,625,366.77	771,625,366.77
Development disbursements	VI (XIX)	274,062,234.32	239,205,849.67	239,205,849.67
Goodwill				
Long-term deferred expenses	VI (XX)	29,463,079.46	30,412,529.89	30,412,529.89
Deferred tax assets	VI (XXI)	490,142,216.40	430,581,741.83	430,581,741.83
Other non-current assets				
Including: authorised reserve material				
Total non-current assets		9,229,287,223.12	8,819,305,564.06	8,819,305,564.06
Total assets		56,541,982,676.06	64.838.093.072.98	64,838,093,072.98

Corporate representative:

Chief Accountant:

Accounting Supervisor:

		December 31,	January 1,	December 31,
Items	Notes	2018	2018	2017
Current liabilities:	/			
Short-term borrowings	VI (XXII)	1,572,908,534.19	3,083,568,542.78	3,083,568,542.78
Borrowings from central bank				
Deposits and placements from other financial institutions	VI (XXIV)	1,701,564,614.29	803,027,749.69	803,027,749.69
Placement from banks and other financial institutions	VI (XXIII)	300,000,000.00		
Transactional financial liabilities				
Financial liabilities at fair value through profit and loss				
Derivative liabilities				
Notes payable and Accounts payable	VI (XXV)	19,051,847,769.30	19,531,513,198.03	19,531,513,198.03
Advances from customers				19,691,124,928.12
Contract liabilities	VI (VII)	14,596,720,387.12	19,691,124,928.12	
Securities sold under agreement to repurchase				
Fees and commissions payable				
Employee benefits payable	VI (XXVI)	296,206,737.79	319,715,914.16	319,715,914.16
Including: Salary payable		47,549,236.28	91,949,227.59	91,949,227.59
Welfare benefits payable		20,641.00		
#Including: Employee bonus and welfare				
fund				
Taxes and surcharges payable	VI (XXVII)	374,043,503.79	240,442,949.52	240,442,949.52
Including: taxes payable excluding surcharges		359,389,161.53	227,313,951.19	227,313,951.19
Other payables	VI (XXVIII)	282,211,997.43	406,316,171.00	406,316,171.00
Reinsurance amounts payable				
Reserve of insurance contract				
Securities brokering				
Securities underwriting				
Held-for-sale liabilities				
Current portion of non-current liabilities	VI (XXIX)	200,000,000.00	2,999,707,500.00	2,999,707,500.00
Other current liabilities	VI (XXX)	188,548.80	134,893.80	134,893.80
	. ,			
Total current liabilities		38,375,692,092.71	47,075,551,847.10	47,075,551,847.10



(Apart from special notes: the unit of amount is RMB)

Notes /I (XXXVI) /I (XXXVI)	2018 1,706,523,000.00 1,030,952,000.00 1,030,952,000.00 675,571,000.00	2018 1,706,523,000.00 1,030,952,000.00 1,030,952,000.00 675,571,000.00	2017 1,706,523,000.00 1,030,952,000.00 1,030,952,000.00 675,571,000.00
	1,030,952,000.00 1,030,952,000.00 675,571,000.00	1,030,952,000.00 1,030,952,000.00	1,030,952,000.00 1,030,952,000.00
	1,030,952,000.00 1,030,952,000.00 675,571,000.00	1,030,952,000.00 1,030,952,000.00	1,030,952,000.00 1,030,952,000.00
Ч (XXXVI)	1,030,952,000.00 675,571,000.00	1,030,952,000.00	1,030,952,000.00
۲I (XXXVI)	675,571,000.00		
'I (XXXVI)		675,571,000.00	675,571,000.00
'I (XXXVI)		675,571,000.00	675,571,000.00
'l (XXXVI)		675,571,000.00	675,571,000.00
'I (XXXVI)		675,571,000.00	675,571,000.00
′I (XXXVI)			
/I (XXXVI)			
	1,706,523,000.00	1,706,523,000.00	1,706,523,000.00
'I (XXXVII)	3,715,737,494.12	3,690,197,230.17	3,690,197,230.17
I (XXXVIII)	66,045,215.97	18,514,209.22	18,514,209.22
	2,716,262.19	-691,329.32	-691,329.32
/I (XXXIX)	30,812,983.78	19,377,426.96	19,377,426.96
VI (XL)	809,136,649.47	786,529,945.86	786,529,945.86
	809,136,649.47	786,529,945.86	786,529,945.86
VI (XLI)	8,698,026,738.58	8,649,609,089.09	8,649,609,089.09
	15,026,282,081.92	14,870,750,901.30	14,870,750,901.30
	1,282,748,516.51	1,271,400,777.32	1,271,400,777.32
	16,309,030,598.43	16,142,151,678.62	16,142,151,678.62
		(1 000 000 070 00	(1 000 000 070 00
	I (XXXVIII) /I (XXXIX) VI (XL)	I (XXXVIII) 666,045,215.97 2,716,262.19 30,812,983.78 VI (XL) 809,136,649.47 809,136,649.47 809,136,649.47 VI (XLI) 8,698,026,738.58 15,026,282,081.92 1,282,748,516.51	I (XXXVIII) 66,045,215.97 18,514,209.22 2,716,262.19 -691,329.32 30,812,983.78 19,377,426.96 VI (XL) 809,136,649.47 809,136,649.47 786,529,945.86 809,136,649.47 786,529,945.86 809,136,649.47 786,529,945.86 VI (XLI) 8,698,026,738.58 8,649,609,089.09 15,026,282,081.92 14,870,750,901.30 1,271,400,777.32 16,309,030,598.43 16,142,151,678.62

Corporate representative:

Chief Accountant:

Accounting Supervisor:

BALANCE SHEET

		December 31,	January 1,	December 31,
Items	Notes	2018	2018	2017
Current assets:				
Cash and bank		1,390,590,030.37	3,481,580,580.67	3,481,580,580.67
Settlement reserve				
Due from banks and other financial institutions				
Transactional financial assets				-
Financial assets at fair value through profit and loss				
Derivative assets				
Notes receivable and accounts receivable	XV (I)	936,507,072.39	924,818,564.15	1,101,257,645.38
Prepayments		3,000,163,923.64	3,166,229,261.29	3,166,229,261.29
Premium receivable				
Reinsurance premium receivable				
Reinsurance reserve receivable				
Other receivables	XV (II)	1,816,491,322.56	1,062,474,651.28	1,062,474,651.28
Buying back the sale of financial assets				
Inventories		1,233,925,646.06	1,530,848,812.74	1,530,848,812.74
Including: raw materials				
Merchandise inventories (finished goods)				
Contract assets		149,143,326.49	176,439,081.23	_
Held-for-sale assets				
Current portion of non-current assets				
Other current assets		864,094,371.93	524,584,052.35	524,584,052.35
Total current assets		9,390,915,693.44	10,866,975,003.71	10,866,975,003.71

BALANCE SHEET (CONTINUED)

(Apart from special notes: the unit of amount is RMB)

		December 31,	January 1,	December 31,
Items	Notes	2018	2018	2017
Non-current assets:				
Loans and advances issued				
Debt investments				
Available-for-sale financial assets				12,000,000.00
Other debt investments				
Held-to-maturity investments				
Long-term receivables				
Long-term equity investments	XV (III)	5,466,291,041.58	5,425,552,052.05	5,425,552,052.05
Other equity instruments investments		677,358,772.26	12,000,000.00	
Other non-current financial assets				
Investment property		6,150,320.21	6,708,228.65	6,708,228.65
Fixed assets		795,309,836.61	798,179,797.82	798,179,797.82
Construction in progress		23,645,834.05	3,933,699.89	3,933,699.89
productive biological assets				
Oil and gas assets				
Intangible assets		82,557,354.89	84,260,507.51	84,260,507.51
Development disbursements		21,493,873.47	2,611,819.30	2,611,819.30
Goodwill				
Long-term deferred expenses				
Deferred tax assets				
Other non-current assets				
Including: authorised reserve material				
Total non-current assets		7,072,807,033.07	6,333,246,105.22	6,333,246,105.22
			0,000,210,100.22	5,550,210,100.22
Total assets		16,463,722,726.51	17,200,221,108.93	17,200,221,108.93

Corporate representative:

Chief Accountant:

Accounting Supervisor:

BALANCE SHEET (CONTINUED) (Apart from special notes: the unit of amount is RMB)

		December 31,	January 1,	December 31,
Items	Notes	2018	2018	2017
Current liabilities:				
Short-term borrowings		1,148,730,000.00	398,730,000.00	398,730,000.00
Borrowings from central bank				
Deposits and placements from other financial institutions				
Placement from banks and other financial institutions				
Transactional financial liabilities				
Financial liabilities at fair value through profit and loss				
Derivative liabilities				
Notes payable and Accounts payable		1,915,471,859.11	1,933,778,095.00	1,933,778,095.00
Advances from customers				4,115,565,251.44
Contract liabilities		3,933,048,846.51	4,115,565,251.44	
Securities sold under agreement to repurchase				
Fees and commissions payable				
Employee benefits payable		5,159,724.21	62,564,298.43	62,564,298.43
Including: Salary payable		61,601.84	52,061,601.84	52,061,601.84
Welfare benefits payable				
#Including: Employee bonus and welfare fund				
Taxes and surcharges payable		6,488,694.44	-146,164,679.47	-146,164,679.47
Including: taxes payable excluding surcharges		6,488,694.44	-146,164,679.47	-146,164,679.47
Other payables		1,668,151,838.88	609,236,413.12	609,236,413.12
Reinsurance amounts payable				
Reserve of insurance contract				
Securities brokering				
Securities underwriting				
Held-for-sale liabilities				
Current portion of non-current liabilities		200,000,000.00	2,999,707,500.00	2,999,707,500.00
Other current liabilities				
Total current liabilities		8,877,050,963.15	9,973,416,878.52	9,973,416,878.52

BALANCE SHEET (CONTINUED) (Apart from special notes: the unit of amount is RMB)

Items	Notes	December 31, 2018	January 1, 2018	December 31, 2017
Non-current liabilities: Long-term borrowings Bonds payable including: preferred stocks		300,000,000.00	200,000,000.00	200,000,000.00
perpetual debts Long-term payable Long-term employee benefits payable Provisions Deferred income Deferred tax liabilities Other non-current liabilities Including: authorized reserve fund		34,700,000.00 41,455,972.22	34,700,000.00 42,831,672.22	34,700,000.00 42,831,672.22
Total non-current liabilities		376,155,972.22	277,531,672.22	277,531,672.22
Total liabilities		9,253,206,935.37	10,250,948,550.74	10,250,948,550.74

BALANCE SHEET (CONTINUED)

(Apart from special notes: the unit of amount is RMB)

		December 31,	January 1,	December 31,
Items	Notes	2018	2018	2017
Equity:				
Paid-in capital (share capital)		1,706,523,000.00	1,706,523,000.00	1,706,523,000.00
State-owned capital		1,030,952,000.00	1,030,952,000.00	1,030,952,000.00
Including: state-owned legal person's capital		1,030,952,000.00	1,030,952,000.00	1,030,952,000.00
Collectively owned capital				
Private capital				
Including: individual capital				
Foreign capital		675,571,000.00	675,571,000.00	675,571,000.00
#Less: payback capital				
Paid-in capital (share capital)-net value		1,706,523,000.00	1,706,523,000.00	1,706,523,000.00
Other equity instruments				
Including: Preferred stock				
Perpetual debt				
Capital reserve		3,625,820,100.48	3,628,404,836.53	3,628,404,836.53
Less: treasury shares				
Other comprehensive income		63,358,777.91		
Including: Currency translation reserve				
Specialized reserve				
Surplus reserve		645,909,005.07	623,302,301.46	623,302,301.46
Including: statutory surplus reserve		645,909,005.07	623,302,301.46	623,302,301.46
Other surplus reserve				
#Reserve fund				
#Corporate development fund				
#Return of investment				
General risk reserve				
Retained earnings		1,168,904,907.68	991,042,420.20	991,042,420.20
Total owner's equity		7,210,515,791.14	6,949,272,558.19	6,949,272,558.19
Total liabilities and owner's equity		16,463,722,726.51	17,200,221,108.93	17,200,221,108.93

Corporate representative:

Chief Accountant:

Accounting Supervisor:

CONSOLIDATION INCOME STATEMENTS

Ite	ms	Notes	Current Period	Prior Period
1.	Revenue		26,302,310,419.37	31,980,647,049.20
	Including: operating revenue	VI (XLII)	25,879,460,850.62	31,540,323,856.38
	Interest income	VI (XLIII)	422,786,538.17	440,314,100.89
	Premium earned			
	Fees and commissions income	VI (XLIV)	63,030.58	9,091.93
2.	Total cost		26,407,437,378.71	31,704,374,594.40
	Including: operating cost	VI (XLII)	22,687,530,919.78	27,267,954,227.34
	Interest expenses	VI (XLIII)	20,736,138.63	24,780,211.04
	Fees and commissions expenses	VI (XLIV)	27,263.79	15,292.72
	Cash surrender amount			
	Net expenses of claim settlement			
	Net provisions for insurance contract reserves			
	Policy dividend expenses			
	Reinsurance expenses			
	Taxes and surcharges	VI (XLV)	203,240,789.57	178,624,849.16
	Selling expenses	VI (XLVI)	731,236,125.20	639,375,988.88
	Administrative expenses	VI (XLVII)	1,465,162,135.63	1,695,026,548.09
	Including: Party building work funds		17,227,024.91	
	Research and development expenses	VI (XLVIII)	591,928,067.08	558,679,659.76
	Financial expenses	VI (XLIX)	36,096,224.78	322,789,200.85
	Including: interest expenses		124,294,753.28	241,715,596.09
	Interest income		62,278,154.48	47,822,335.41
	Net proceeds of exchange		43,507,919.60	
	Net exchange loss			100,183,554.29
	Impairment on assets	VI (L)	179,934,482.68	1,017,128,616.56
	Credit impairment losses	VI (LI)	491,545,231.57	
	Other costs and expenses			
	Add: Other income	VI (LII)	174,777,343.70	45,731,908.93
	Investment income ("-" for loss)	VI (LIII)	139,663,587.58	121,466,718.09
	Including: investment income from associates and			
	joint ventures		33,832,648.30	26,360,761.31
	Gain on foreign exchange ("-" for loss)	VI (LIV)	-4,285.22	496.06
	Net exposure hedging returns ("-" for losses)	VI (LV)	812,129.03	
	Gain from fair-value changes ("-" for loss)	VI (LVI)		-12,995,817.33
	Proceeds from asset disposal ("-" for loss)	VI (LVII)	2,283,473.35	3,627,423.23

CONSOLIDATION INCOME STATEMENTS (CONTINUED)

lte	ms		Notes	Current Period	Prior Period
2	Onevetin			212 405 280 10	424 102 102 70
3.	1 C C C C C C C C C C C C C C C C C C C	ng profits ("-" for loss)		212,405,289.10	434,103,183.78
		ion-operating income	VI (LVIII)	47,261,642.78	72,224,866.35
	Inclu	uding: Government grants		4,876,415.01	50,539,789.12
		Gain from debt restructuring		1,620,168.00	325,314.71
		non-operating expenses	VI (LIX)	102,812,797.65	162,961,645.20
	Inciu	uding: Loss on debt restructuring		38,647,346.91	
4.	Profit be	efore tax ("-" for loss)		156,854,134.23	343,366,404.93
	Less: i	ncome tax	VI (LX)	54,166,496.62	82,397,811.03
5.	Net prof	it ("-" for net loss)		102,687,637.61	260,968,593.90
	(1) B <u>y</u>	y ownership			
	N	et profit attributable to parent company		71,316,651.84	194,226,740.00
	*F	Profit/loss attributable to minority share-holders		31,370,985.77	66,741,853.90
	(2) B	y going concern basis			
	С	ontinuous operating profit and loss		103,075,019.32	234,628,922.24
	Te	ermination of the business profit and loss		-387,381.71	26,339,671.66
6.	Other co	omprehensive income after tax		66,567,309.74	27,890,241.37
	Other of	comprehensive income after tax attributable to			
	pare	ent company		66,510,166.44	25,453,003.92
	(1) C	omprehensive income not to be reclassified as			
	pr	rofit or loss		63,358,777.91	
	1.	. Remeasure the change in net liabilities or net			
		assets of defined beneficiary plans			
	2.	Shares in other comprehensive income that the			
		investee cannot reclassify into profit or loss			
		under the equity method			
	3.	Net gain on equity instruments at fair value			
		through other comprehensive income		63,358,777.91	
	4.	Fair value changes in enterprise's own credit risk			
	5.	Others			

CONSOLIDATION INCOME STATEMENTS (CONTINUED)

(Apart from special notes: the unit of amount is RMB)

Items		Notes	Current Period	Prior Period
(2)	Other comprehensive income to be reclassified as profit or loss 1. Share of other comprehensive income of an		3,151,388.53	25,453,003.92
	 associate Net gain on debt instruments at fair value 			
	through other comprehensive income		434,106.70	
	3. Gain or loss from fair value changes of			
	available-for-sale financial assets			18,515,228.86
	4. The amount of financial assets reclassified int other comprehensive income	0		
	5. Gain or loss from reclassification of held-to-			
	maturity investments as available-for-sale			
	 Other debt investment credit impairment provis 	ion		
	 Cash flow hedging reserve 		-690,309.68	11.046.444.74
	8. Currency translation reserve		3,407,591.51	-4,108,669.68
	9. Other profit or loss to be reclassified			
*Oth	ner comprehensive income after tax attributable to			
m	inority share-holders		57,143.30	2,437,237.45
	comprehensive income		169,254,947.35	288,858,835.27
	al comprehensive income attributable to parent			
	ompany		137,826,818.28	219,679,743.92
	al consolidated income attributable to minority share olders	<u>)</u> -	31,428,129.07	69,179,091.35
8. Earniı	ngs per share:			
	Basic earnings per share		0.04	0.14
(2)	Diluted earnings per share		0.04	0.14

Corporate representative:

Chief Accountant:

Accounting Supervisor

INCOME STATEMENTS

INCOME STATEMENTS (CONTINUED)

ems	Notes	Current Period	Prior Perioc

INCOME STATEMENTS (CONTINUED)

(Apart from special notes: the unit of amount is RMB)

Items	Notes	Current Period	Prior Period
7. Total comprehensive income		289,425,814.00	-179,141,999.95
8. Earnings per share:			
(1) Basic earnings per share			
(2) Diluted earnings per share			

Corporate representative:

Chief Accountant:

Accounting Supervisor

CONSOLIDATION CASH FLOW STATEMENT

	Notes	Current Period	Prior Period
1. Cash flows from operating activities:			
Cash received from sales and services		22,354,782,681.00	28,225,962,462.60
Net increase in deposits and placements from financial		,,,	
institutions		898,590,519.60	-1,871,034,396.96
Net increase in due to central banks			,
Net increase in placement from financial institutions		-400,000,000.00	
Cash received from premiums of original insurance			
contracts			
Net amount of reinsurance business			
Net increase in insured's deposits and investments			
Net increase in disposal of financial assets at fair value			
through profit and loss			
Cash received from interests,fees and commissions		424,925,505.86	447,167,753.39
Net increase of placement from banks and other financia	al		
institutions			
Net increase in repurchasing			
Taxes and surcharges refunds		126,401,116.57	482,180,368.30
Other cash receipts related to operating activities		736,892,044.63	546,476,733.08
Total cash inflows from operating activities		24,141,591,867.66	27,830,752,920.41
Cash paid for goods and services		19,119,364,492.84	24,402,799,893.73
Net increase in loans and advances		-492,068.11	24,402,777,075.75
			-6 059 019 07
Net increase in deposits with central banks and other		,	-6,059,019.07
Net increase in deposits with central banks and other financial institutions			
financial institutions		-112,415,761.06	-6,059,019.07 -36,795,414.91
financial institutions Cash paid for claim settlements on original insurance contracts		-112,415,761.06	-36,795,414.91
financial institutions Cash paid for claim settlements on original insurance contracts Cash paid for interest,fees and commissions			
financial institutions Cash paid for claim settlements on original insurance contracts		-112,415,761.06	-36,795,414.91 28,321,122.91
financial institutions Cash paid for claim settlements on original insurance contracts Cash paid for interest,fees and commissions Cash paid for policy dividends Cash paid to and for employees		-112,415,761.06 36,902,209.86 2,839,831,972.33	-36,795,414.91 28,321,122.91 2,815,255,957.74
financial institutions Cash paid for claim settlements on original insurance contracts Cash paid for interest,fees and commissions Cash paid for policy dividends		-112,415,761.06 36,902,209.86	-36,795,414.91 28,321,122.91 2,815,255,957.74 1,312,144,726.28
financial institutions Cash paid for claim settlements on original insurance contracts Cash paid for interest,fees and commissions Cash paid for policy dividends Cash paid to and for employees Taxes and surcharges cash payments		-112,415,761.06 36,902,209.86 2,839,831,972.33 1,496,406,732.76	-36,795,414.91 28,321,122.91 2,815,255,957.74 1,312,144,726.28
financial institutions Cash paid for claim settlements on original insurance contracts Cash paid for interest,fees and commissions Cash paid for policy dividends Cash paid to and for employees Taxes and surcharges cash payments Other cash payments related to operating activities		-112,415,761.06 36,902,209.86 2,839,831,972.33 1,496,406,732.76 1,437,993,936.57	-36,795,414.91 28,321,122.91 2,815,255,957.74 1,312,144,726.28 2,007,334,731.37
financial institutions Cash paid for claim settlements on original insurance contracts Cash paid for interest,fees and commissions Cash paid for policy dividends Cash paid to and for employees Taxes and surcharges cash payments		-112,415,761.06 36,902,209.86 2,839,831,972.33 1,496,406,732.76	-36,795,414.91 28,321,122.91

CONSOLIDATION CASH FLOW STATEMENT (CONTINUED)

lte	ms	Notes	Current Period	Prior Period
2.	Cash flows from investing activities:			
2.	Cash received from withdraw of investments		4,220,000,000.00	3,390,000,000.00
	Cash received from investment income		107,622,371.16	207,910,838.39
	Net cash received from disposal of fixed assets, intangible		,	, ,
	assets and other long-term assets		4,456,938.83	7,040,342.41
	Net cash received from disposal of subsidiaries and other		.,,	110 1010 12111
	business units		3,607,833.22	
	Other cash receipts related to investing activities		18,173,074.77	8,143,264.60
			- / - / -	-, -, -,
То	tal cash inflows from investing activities		4,353,860,217.98	3,613,094,445.40
	Cash paid for fixed assets, intangible assets and other		200 720 060 62	1 000 007 044 40
	long-term assets		398,730,260.63	1,029,227,966.42
	Cash payments for investments		2,267,999,994.35	4,090,000,000.00
	Net increase in pledged loans			
	Net cash paid for acquiring subsidiaries and other business units			
			F 407 400 00	2 002 041 00
	Other cash payments related to investing activities		5,467,409.36	2,983,041.09
То	tal cash outflows from investing activities		2,672,197,664.34	5,122,211,007.51
Ne	t cash flows from investing activities		1,681,662,553.64	-1,509,116,562.11

CONSOLIDATION CASH FLOW STATEMENT (CONTINUED)

(Apart from special notes: the unit of amount is RMB)

Items	Notes	Current Period	Prior Period
2 Cook flows from financing activities.			
3. Cash flows from financing activities:			1 260 000 456 00
Cash received from investments by others Including: cash received by subsidiaries from minority			1,269,999,456.00
shareholders' investments			
		1 004 550 000 57	1 410 400 000 00
Cash received from borrowings Cash received from bond issues		1,064,550,263.57	1,410,490,000.00
		F 470 F04 70	(070 000 00
Other cash receipts related to other financing activities	<u> </u>	5,178,584.78	6,970,000.00
Total cash inflows from financing activities		1,069,728,848.35	2,687,459,456.00
Cash repayments for debts		5,412,652,622.16	136,076,363.31
Cash payments for distribution of dividends, profit and			
interest expenses		192,880,766.41	178,148,351.58
Including: dividends or profit paid by subsidiaries to			
minority shareholders		31,707,132.77	
Other cash payments related to financing activities		1,208,154.36	79,404,090.85
Total cash outflows from financing activities		5,606,741,542.93	393,628,805.74
Net cash flows from financing activities		-4,537,012,694.58	2,293,830,650.26
4 Effect of feating evolutions rate changes on each and			
4. Effect of foreign exchange rate changes on cash and		00 740 045 44	00 212 7// 02
cash equivalents		30,740,345.41	-90,313,766.92
5. Net increase in cash and cash equivalents		-3,500,609,443.06	-1,997,848,756.41
Add: beginning balance of cash and cash equivalents		15,206,290,892.00	17,204,139,648.41
<u> </u>			
6. Ending balance of cash and cash equivalents		11,705,681,448.94	15,206,290,892.00

Corporate representative:

Chief Accountant:

Accounting Supervisor:

CASH FLOW STATEMENT

Items	Notes	Current Period	Prior Perioc
1. Cash flows from operating activities:			
Cash received from sales and services		2,284,435,082.17	2,369,086,908.66
Net increase in deposits and placements from financial			
institutions			
Net increase in due to central banks			
Net increase in placement from financial institutions			
Cash received from premiums of original insurance contracts			
Net amount of reinsurance business			
Net increase in insured's deposits and investments			
Net increase in disposal of financial assets at fair value			
through profit and loss			
Cash received from interests, fees and commissions			
Net increase of placement from banks and other financial institutions			
Net increase in repurchasing			
Taxes and surcharges refunds			
Other cash receipts related to operating activities		110,126,927.74	672,088,711.7
1 1 5			
otal cash inflows from operating activities		2,394,562,009.91	3,041,175,620.4
Cash paid for goods and services		2,234,749,819.07	1,986,568,134.4
Net increase in loans and advances			
Net increase in deposits with central banks and other			
financial institutions			
Cash paid for claim settlements on original insurance			
contracts			
Cash paid for interest, fees and commissions			
Cash paid for policy dividends			00.044.000.0
Cash paid to and for employees		116,912,538.19	92,964,309.2
Taxes and surcharges cash payments		36,707,033.42	121,417,152.8
Other cash payments related to operating activities		164,676,925.99	800,306,047.5
otal cash outflows from operating activities		2,553,046,316.67	3,001,255,643.9
Net cash flows from operating activities		-158,484,306.76	39,919,976.4

CASH FLOW STATEMENT (CONTINUED)


Ite	ms	Notes	Current Period	Prior Period
2.	Cash flows from investing activities: Cash received from withdraw of investments Cash received from investment income Net cash received from disposal of fixed assets,intangible assets and other long-term assets Net cash received from disposal of subsidiaries and other		386,468,386.17	800,000,000.00 268,448,263.88
	business units Other cash receipts related to investing activities		15,183,675.00	
То	tal cash inflows from investing activities		401,652,061.17	1,068,448,263.88
	Cash paid for fixed assets,intangible assets and other long-term assets Cash payments for investments Net increase in pledged loans Net cash paid for acquiring subsidiaries and other business units Other cash payments related to investing activities		1,050,000.00 1,157,979,994.35	33,481,914.02 600,000,000.00
То	tal cash outflows from investing activities		1,159,029,994.35	633,481,914.02
Ne	t cash flows from investing activities		-757,377,933.18	434,966,349.86

CASH FLOW STATEMENT (CONTINUED)

lte	ms	Notes	Current Period	Prior Period
3.	Cash flows from financing activities: Cash received from investments by others Cash received from borrowings Cash received from bond issues Other cash receipts related to other financing activities		2,050,000,000.00	1,269,999,456.00 200,000,000.00
То	tal cash inflows from financing activities		2,050,000,000.00	1,469,999,456.00
	Cash repayments for debts Cash payments for distribution of dividends, profit and interest expenses Other cash payments related to financing activities		3,147,157,350.00 77,970,960.36	41,302,273.53
То	tal cash outflows from financing activities		3,225,128,310.36	41,302,273.53
Ne	t cash flows from financing activities		-1,175,128,310.36	1,428,697,182.47
4.	Effect of foreign exchange rate changes on cash and cash equivalents			502,287.23
5.	Net increase in cash and cash equivalents Add: beginning balance of cash and cash equivalents		-2,090,990,550.30 3,481,580,580.67	1,904,085,795.98 1,577,494,784.69

CONSOLIDATION STATEMENTS OF CHANGES IN EQUITY

CONSOLIDATION STATEMENTS OF CHANGES IN EQUITY (CONTINUED)



STATEMENTS OF CHANGES IN EQUITY

							Current period						
		Other e	Other equity instruments				Jahar J						Total
Items	Paid-in capital	Preferred stock	Perpetual bonds	Others	Capital reserve	Less: treasury shares	comprehensive income	Specialized reserve	Surplus reserve	∆General risk provision	Retained earnings	Others	owner's equity
 Ending balance of last year Add: increase dier to changes in accounting policies Increase due to correctors of errors in Phor Period Others 	1,706,523,000,00				3,628,404,836.53				623,302,301,46		991,042,420,20		6,949,272,558.19
2. Beginning balance of current year	1,706,523,000.00				3,628,404,836.53				623,302,301.46		991,042,420.20		6,949,272,558.19
 Increasedecrease for current year "" for decrease Total comprehensive income Owner's contributions and withdrawals of capital Common stock contributed by owners Capital contributed by other equity instruments hodies State-based payment recorded in 					-2,384,736.05 -2,584,736.05		63,388,777,91 63,388,777,91		22,606,703.61		177,882,487,48 226,007,036.09		261,243,222.95 289,425,814.00 -2,584,736.05
5					-2,584,736.05								-2,584,736.05
otit									22,606,703,61 22,606,703,61 22,606,703,61		-48,204,548.61 -22,808,703.61 -22,808,703.61		-25,597,845.00
 Accual of general instriesence Distribution to owner/strateholder (.) Others I. Copile search instricted to paid-in capital Surplus searce transferred to paid-in capital Recover of fors by surplis resence U. Defined benefit plan changes carried forward to relative terminys Other comprehensive income carried forward to relative terminys Others 											-25,597,845,00		00 SHS, 19 S.
4. Ending balance of current year	1,706,523,000.00				3,625,820,100.48		63,358,777.91		645,909,005.07		1,168,904,907.68		7,210,515,791.14
Corporate representative:	entative:			C	Chief Accountant:	untant:				Accountin	Accounting Supervisor:	or:	

STATEMENTS OF CHANGES IN EQUITY (CONTINUED)

						-	Prior periou						
		Other e	Other equity instruments				Other						Total
Items	Paid-in capital	Preferred stock	Perpetual bonds	Others	Capital Less: reserve	Less: treasury c shares	comprehensive income	Specialized reserve	Surplus reserve	General risk provision	Retained earnings	Others	owner's equity
 Ending balance of last year Add: increaseld acrease due to dranges in accounting policles Increasel decrease due to corrections of errors in Phor Period Others 	1,376,806,000.00			2,681	2,688,122,380.53				623,302,301.46		1,211,488,600.15	5,899,719,282,14	,282.14
2. Beginning balance of current year	1,376,806,000.00			2,685	2,688,122,380.53				623,302,301.46		1,211,488,600.15	5,899,719,282.14	,282.14
 Increase/decrease for current year "" for decrease Total comprehensive income Owner's contributions and withdrawels of capital Common stock contributed by owners 	329,717,000.00 329,717,000.00 329,717,000.00			94(94C	940,282,456,00 940,282,456,00 946,282,456,00						-220,446,179,95 -179,141,999,95	1,049,555,276,05 -179,141,999,95 1,269,999,456,00 1,269,999,456,00	, 276.05 999.95 456.00 456.00
 Offices Accrual and utilization of specialized reserve Accrual of Specialized reserve Intervent of convolution de convo													
et e											-41,304,180.00	-41,304,180.00	180.00
Discretionary surplus reserve Discretionary surplus reserve Reserve fund													
											-41,304,180.00	-41,304,180.00	180.00
Sug													
 Recover of toss by surplus reserve Defined benefit plan changes carried forward to calained azerions 													
 Other comprehensive income carried forward to retained earnings Others 													
4. Ending balance of current year	1,706,523,000.00			3,626	3,628,404,836.53				623,302,301.46		991,042,420.20	6,949,272,558.19	558.19
Corporate representative:	sentative:			Chie	Chief Accountant:	ant:				Accountin	Accountina Supervisor:	č	
				I							L D		

NOTES TO FINANCIAL STATEMENTS

(In addition to the special note, the unit of amount is CNY)

I. INFORMATION ABOUT THE COMPANY

(I) Company profile

Harbin Electric Company Limited (the "Company") was initially and was formed through the restructuring of Harbin Electric Corporation ("HE Corporation") and its three affiliates: Harbin Electrical Machinery Works, Harbin Boiler Works and Harbin Turbine Works (the "three major power factories"). The Company was established in Harbin on October 6, 1994. The reconstruction and listing of its shares in Hong Kong with limited liabilities has been approved by the State Commission for Restructuring the Economic Systems on November 5, 1994.

The initial share capital of the Company was CNY1,189,151,000, of which CNY720,000,000 was held by HE Corporation, representing 60.55% of its total share capital. Offshore H Shares of CNY469,151,000, representing 39.45% of its total share capital, was listing on the Stock Exchange of Hong Kong on 16 December 1994. After obtaining the approval by the resolution on the general meeting and by the China Securities Regulatory Commission and the approval from the Stock Exchange of Hong Kong, the Company placed a total of 93,830,000 H Shares, including 85,300,000 new shares and the domestic shares it held was decreased by 8,530,000 shares in 2005. After the completion of the placing of H Shares, the share capital of the Company was changed to CNY1,274,451,000. After obtaining the approval by the resolution on the 2005 annual general meeting of the Company and Zheng Jian Guo He Zi [2007] No. 6 of China Securities Regulatory Committee, in February 2007, the Company issued an additional of 112,590,000 overseas listed foreign shares ("H Shares"), including 102,355,000 shares and the shareholding of domestic shareholders was decreased by 10,235,000 shares. Pursuant to the approval of the State-Owned Property [2006] No. 1492 issued by the State-owned Assets Supervision and Administration Commission of the State Council, the Company shall transfer 10,235,000 shares of state-owned enterprise legal person held by Harbin Electric Corporation to the National Social Security Fund Council upon the placing of its H shares. On 2 March 2007, the Company received an additional share capital of CNY102,355,000.00 paid by overseas shareholders in their currency. Hence, the registered capital and share capital changed to CNY1,376,806,000.00, of which CNY701,235,000.00 were held by state-owned enterprise legal person, representing 50.93% of the total share capital. Overseas H shares amounted to CNY675,571,000.00, representing 49.07% of the total share capital. On December 1, 2017, the shareholders' meeting approved the proposal to issue new domestic shares to Harbin Group, including 3,297,700 new shares. On December 1, 2017, the shareholders' meeting approved the proposal to issue new domestic shares to Harbin Group, including 3,297,700 new shares. On December 6, 2017, the company received an additional share capital of CNY329,717,000.00 paid by Harbin Group in currency, and the registered capital and share

I. INFORMATION ABOUT THE COMPANY (CONTINUED)

(I) Company profile (Continued)

Registration Number of the legal enterprise business license of the Company: 91230100127575573H

Legal representative: Si Ze-fu

Address: No. 1399 Chuangxin Road, Songbei District, Harbin

Parent and ultimate controller of the Company: Harbin Electric Corporation

The Company is engaged in manufacturing of power generator and generator units, its principal businesses are production and sales of power generator and turn-key construction of power station projects.

Major business segments are: Manufacturing of large scale thermal power, hydro power, nuclear power and its ancillary equipment, turn-key construction of power station projects, research and development, design and manufacturing of major products such as power equipment of ships and electric power equipment etc.

The financial statements were approved by the board of directors on March 7, 2019.

(II) Scope of consolidated financial statements

As of December 31, 2018, the company scope of consolidated financial statements had the company are as follows:

Name of subsidiaries Harbin Boiler Company Limited Harbin Electric Machinery Co., Ltd. Harbin Steam Turbine Works Co., Ltd. Harbin Electric International Engineering Co., Ltd. Harbin Power Equipment National Engineering Research Centre Co., Ltd Harbin Power Technology and Trade Co., Ltd. Harbin Electric Corporation (QHD) Heavy Equipment Company Limited Harbin Electric Power Equipment Co., Ltd. Harbin Power Group Harbin Power Station Valve Co., Ltd. Harbin Electric Corporation Finance Company Limited Chengdu Sanliya Technology Company Harbin Electric (H.E) Corporation Harbin Electric Group Shanxi Environmental Protection Engineering Co., Ltd.

For the details of the scope and changes of the consolidated financial statements of the current period, please refer to "VII. Changes in the scope of consolidation" and "VIII. Rights in other entities" in this note.

NOTES TO FINANCIAL STATEMENTS (CONTINUED)

(In addition to the special note, the unit of amount is CNY)

II. BASIS FOR THE PREPARATION OF FINANCIAL STATEMENTS

(I) Basis of preparation

Based on going concern and actual transactions and events, the Company prepared financial statements in accordance with the basic and specific standards of the Accounting Standards for Business Enterprises, the Application Guidance for Accounting Standard for Business Enterprises, interpretations of the Accounting Standards for Business Enterprises and other relevant regulations issued by the Ministry of Finance (hereinafter collectively referred to as "CAS"), and the disclosure requirements in the Preparation Convention of Information Disclosure by Companies Offering Securities to the Public No. 15 – General Provisions on Financial Reporting issued by the China Securities Regulatory Commission, and "Hong Kong Companies Ordinance" of the Hong Kong Stock Exchange prepare financial statements.

(II) Going concern

The company has continuous operation capability for at least 12 months from the end of the reporting period, and has no major issues affecting its ability to continue to operate.

III. IMPORTANT ACCOUNTING POLICIES AND ACCOUNTING ESTIMATES

The Company and its subsidiaries have formulated certain specific accounting policies and accounting estimates for transactions and events such as revenue recognition in accordance with the actual production and operation characteristics and in accordance with the relevant accounting standards. For details, see Note III (XXVII) "Revenue" description.

(I) Statement of compliance with corporate accounting standards

The financial statements prepared by the company are in compliance with the requirements of the Accounting Standards for Business Enterprises, and truly and completely reflect the financial status, operating results, cash flow and other relevant information of the company and its subsidiaries.

(II) Accounting period

The accounting period of the Company is from 1 January to 31 December of each calendar year.

(III) Operating Cycle

The Group's operating cycle is 12 months.

(IV) Reporting currency

The reporting currency of the Company is Renminbi ("CNY").

III. IMPORTANT ACCOUNTING POLICIES AND ACCOUNTING ESTIMATES (CONTINUED)

(V) Accounting treatments for business combinations involving entities under and not under common control

Business combinations involving entities under common control: The assets and liabilities acquired by the Group in business combination shall be measured at the carrying value of the assets, liabilities of the acquire (including goodwill incurred in the acquisition of the acquire by ultimate controlling party) in the financial statements of the ultimate controlling party at the date of combination. The difference between the. carrying amount of the net assets obtained and the carrying amount of the consideration paid for the combination (or total nominal value of the issued shares) is adjusted to capital premium in capital reserve.

Business combinations involving entities not under common control: The assets paid and liabilities incurred or committed as a consideration of business combination by the Company were measured at fair value on the date of acquisition and the difference between the fair value and its carrying value shall be charged to the profit or loss for the period. Where the cost of combination is higher than the fair value of the identifiable net assets acquired from the acquire in business combination, the Company shall recognize such difference as goodwill; where the cost of combination is less than the fair value of the identifiable net assets acquired from the acquire shall be charged to the profit or loss for the current period.

The agency fee such as audit, legal service and evaluation consultation and other fees which are directly related to the above matters shall be recognized as the profit or loss in the period when the costs are incurred; the transaction costs for the equity securities issued for corporate combination shall be written-off against equity.

(VI) Preparation of consolidated financial statements

The consolidated financial statements are prepared by the Company based on the financial statements of the Company and its subsidiaries and in accordance with the other relevant information. In preparation of the Company's consolidated financial statements, the Company will treat the enterprise group as a single accounting entity. The Group's overall financial condition, operating results and cash flow are reflected based on the relevant accounting standards, measurement and presentation requirements and in accordance with the unified accounting policy.

The subsidiaries that are within the scope of the consolidation shall have the same accounting policies and the accounting periods with those of the Company. In preparing the consolidated financial statements, where the accounting policies and the accounting periods are inconsistent between the Company and subsidiaries, the financial statements of subsidiaries are adjusted in accordance with the accounting policies and accounting period of the Company. For subsidiaries acquired from a business combination involving entities not under common control, the individual financial statements of the subsidiaries acquired from a business combination involving entities combination involving entities under common control, the individual financial statements of the subsidiaries acquired from a business combination involving entities under common control, the individual financial statements of the subsidiaries are adjusted based on the carrying value of the assets, liabilities of the acquire (including goodwill incurred in the acquisition of the acquire by ultimate controlling party) in the financial statements of the ultimate controlling party.

III. IMPORTANT ACCOUNTING POLICIES AND ACCOUNTING ESTIMATES (CONTINUED)

(VI) Preparation of consolidated financial statements (Continued)

The owner's equity, the net profit or loss and the comprehensive income attributable to minority shareholders of a subsidiary of the current period are presented separately under the owners' equity in the consolidated balance sheet, the net profit and the total comprehensive income in the consolidated income statement respectively. Where losses attributable to the minority shareholders of a subsidiary exceed the minority shareholders' interest entitled in the shareholders' equity of the subsidiary at the beginning of the period, the excess is allocated against the minority shareholders interest.

a subsi3310.2 ()7,xcepenseegan510.2 ()]TJ)sheetd seitfif the c3 ocarasthe o10.2 (42 tncipa(]TJ 0.9 (

NOTES TO FINANCIAL STATEMENTS (CONTINUED)

(In addition to the special note, the unit of amount is CNY)

NOTES TO FINANCIAL STATEMENTS (CONTINUED)

(In addition to the special note, the unit of amount is CNY)

III. IMPORTANT ACCOUNTING POLICIES AND ACCOUNTING ESTIMATES (CONTINUED)

(VI) Preparation of consolidated financial statements (Continued)

(2) Disposal of subsidiaries or business (Continued)

Step-by-step disposal of subsidiaries

When disposal of equity interests of subsidiaries through multiple transaction until control is lost, generally transactions in stages are treatment as a package deal in accounting if the transaction terms, conditions, and economic impact of disposal of the subsidiary's equity interests comply with one or more of the following:

- i. These transactions are achieved at the same time or the mutual effects on each other are considered.
- ii. A complete set of commercial results can be achieved with reference to the series of transactions as a whole.
- iii. Achieving a transaction depends on at least achieving of one of the other transaction.
- iv. One transaction recognized separately is not economical, but it is economical when considered together with other transactions.

If losing control of a subsidiary in disposal of equity interests through multiple transactions is recognized as a package deals, these transactions shall be in accounting treated as loss control of a subsidiary in disposal of equity interests achieved. However, the differences between price on each disposal and disposal of investment on the subsidiary's net assets shall be recognized in other comprehensive income in the consolidated financial statements, and included in profit or loss for the period when the control is lost.

If all transactions in disposal of equity interests of subsidiaries until losing control are not a package deals, accounting treatment for partial disposal of equity investments of subsidiary without losing control shall be applied before control is lost. When control is lost, general accounting treatment for disposal of a subsidiary shall be used.

(3) Acquisition of minority stake of subsidiaries

The Company shall adjust the share premium in the capital reserve of the consolidated balance sheet with respect to any difference between the long-term equity investment arising from the purchase of minority interest and the net assets attributing to the parent company continuously calculated on the basis of the newly increased share proportion as of the acquisition date (or date of combination) or, adjust the retained earnings in case the share premium in the capital reserve is insufficient for write-down.

III. IMPORTANT ACCOUNTING POLICIES AND ACCOUNTING ESTIMATES (CONTINUED)

(VI) Preparation of consolidated financial statements (Continued)

(4) Partial disposal of equity investment in subsidiaries without losing control

The difference between disposal consideration of long-term equity investment in subsidiaries partially disposed by the Group without losing control and the share of net assets calculated from the date of acquisition or combination date shall be adjusted to share premium in the capital reserve in the consolidated balance sheet. Adjustments shall be made to retained earnings in the event that the share premiums in the capital reserves are not sufficient.

(VII) Classification of joint venture arrangements and accounting treatment

Joint venture arrangements are divided into joint operations and joint ventures.

When the Company is a joint operator of joint arrangement, which means the Company have rights to the assets, and obligations for the liabilities, relating to the arrangement.

The Company recognizes the following items in relation to its interest in a joint operation, and method for them in accordance with relevant accounting standards:

- (1) The Company's solely-held assets, and the Company's share of any assets held jointly;
- (2) The Company's solely-assumed liabilities, and the Company's share of any liabilities incurred jointly;
- (3) The Company's revenue from the sale of its share of the output arising from the joint operation;
- (4) Recognize the income generated by the joint operation due to the sale of the output according to the company's share;
- (5) Confirm the expenses incurred separately and the expenses incurred in the joint operation according to the company's share.

For the accounting policy of the company's investment in joint ventures, see Note "III. (15) Long-term equity investment".

(VIII) Determination of cash and cash equivalents

In preparing the cash flow statement, the cash on hand and deposits that are available for payment at any time of the Company are recognized as cash. The short-term (due within 3 months of the date of purchase) and highly liquid investments that are readily convertible to known amounts of cash and which are subject to an insignificant risk of value change are recognized as cash equivalents.

III. IMPORTANT ACCOUNTING POLICIES AND ACCOUNTING ESTIMATES (CONTINUED)

(IX) Foreign currency transactions and translation of foreign currency financial statements

1. Foreign currency transactions

The foreign currency business is converted into CNY for the foreign currency amount using the exchange rate intermediate price announced by the State Administration of Foreign Exchange on the first working day of the month of the transaction.

The balance of foreign currency monetary items is converted at the exchange rate intermediate exchange rate announced by the State Administration of Foreign Exchange on the balance sheet date. The resulting exchange differences are excluding exchange differences arising from foreign currency special borrowings related to the acquisition and construction of assets eligible for capitalization. Except for the principle of capitalization of borrowing costs, they are included in the current profit and loss.

2. Conversion of foreign currency financial statements

All assets and liabilities items in balance sheet are converted based on central parity rate announced by the State Administration of Foreign Exchange on the balance sheet date; Owners' equity items except "undistributed profit" items, Other items are converted using the central parity rate announced by the State Administration of Foreign Exchange on the first working day of the month when the transaction occurs. The income and expense items in the income statement shall be converted at the central parity rate announced by the State Administration of Foreign Exchange on Foreign Exchange on the first working day of the month when the transaction when the transaction occurs.

For disposal of overseas operation, the conversion difference as stated in the foreign currency financial statements relating to overseas operation, is accounted for in the profit and loss account in the current period from owners' equity items. If part of the overseas operations is disposed of, the difference in the foreign currency financial statements of the disposal part shall be converted based on the proportion of the disposal and transferred to the profit or loss of the current period of disposal.

III. IMPORTANT ACCOUNTING POLICIES AND ACCOUNTING ESTIMATES (CONTINUED)

(X) Financial instruments

Financial instruments include financial assets, financial liabilities and equity instruments.

1. Classification of the financial instruments

The scope of the merger that apply the guidelines for the application of new financial instruments include: Harbin Electric Co., Ltd. and all its subsidiaries; according to the business model of the company's management of financial assets and the contractual cash flow characteristics of financial assets, financial assets are classified at the initial recognition as: Financial assets measured at amortized cost, financial assets measured at fair value through profit or loss, and other financial assets that are measured at fair value through profit or loss. For non-trading equity instrument investments, the Company determines at the initial recognition whether it is designated as a financial asset (equity instrument) that is measured at fair value and whose changes are included in other comprehensive income.

Financial liabilities are classified into financial liabilities at fair value through profit or loss and financial liabilities measured at amortized cost.

2. Confirmation basis and measurement method of financial instruments

Financial assets measured at amortized cost

Financial assets measured at amortized cost include notes receivable and accounts receivable, other receivables, long-term receivables, and debt investment, which are initially measured at fair value, and related transaction costs are included in the initial recognition amount; Accounts receivable that do not contain significant financing components and accounts receivable that the Company has decided not to consider for a financing component of no more than one year are initially measured at the contractual transaction price.

Interest calculated by the effective interest method during the period of holding is included in the current profit and loss.

When recovering or disposing, the difference between the price obtained and the book value of the financial asset is included in the current profit and loss.

III. IMPORTANT ACCOUNTING POLICIES AND ACCOUNTING ESTIMATES (CONTINUED)

(X) Financial instruments (Continued)

2. Confirmation basis and measurement method of financial instruments (Continued)

Financial assets measured at fair value and whose changes are included in other comprehensive income (debt instruments)

Financial assets (debt instruments) that are measured at fair value and whose changes are included in other comprehensive income include other debt investments, which are initially measured at fair value, and related transaction costs are included in the initial recognition amount. The financial assets are subsequently measured at fair value. Changes in fair value are included in other comprehensive income except for interest, impairment losses or gains and exchange gains and losses calculated using the effective interest method.

When the recognition is terminated, the accumulated gain or loss previously recognized in other comprehensive income is transferred from other comprehensive income and recognized in profit or loss.

Financial assets measured at fair value and whose changes are included in other comprehensive income (equity instruments)

Financial assets measured by fair value and whose changes are included in other comprehensive income (equity instruments), including other equity instruments, are initially measured at fair value, and related transaction costs are included in the initial recognition amount. The financial assets are subsequently measured at fair value, and changes in fair value are included in other comprehensive income. The dividends obtained are included in the current profits and losses.

When the recognition is terminated, the accumulated gain or loss previously included in other comprehensive income is transferred from other comprehensive income and included in retained earnings.

Financial assets measured at fair value through profit or loss

Financial assets measured at fair value through profit or loss include held-for-trading financial assets, derivative financial assets and other non-current financial assets, which are initially measured at fair value. The financial assets are subsequently measured at fair value, and changes in fair value are recognized in profit or loss.

When the recognition is terminated, the difference between the fair value and the initially recorded amount is recognized as investment income, and the gains and losses from changes in fair value are adjusted.

III. IMPORTANT ACCOUNTING POLICIES AND ACCOUNTING ESTIMATES (CONTINUED)

(X) Financial instruments (Continued)

2. Confirmation basis and measurement method of financial instruments (Continued)

Financial liabilities measured at fair value through profit or loss

Financial liabilities measured at fair value through profit or loss, including held-for-trading financial liabilities, derivative financial liabilities, etc., are initially measured at fair value, and related transaction expense is recognized in profit or loss. The financial liabilities are subsequently measured at fair value, and changes in fair value are recognised in profit or loss.

When the recognition is terminated, the difference between the fair value and the initially recorded amount is recognized as investment income, and the gains and losses from changes in fair value are adjusted.

Financial liabilities measured at amortized cost

Financial liabilities measured at amortized cost include short-term borrowings, bills payable and accounts payable, other payables, long-term borrowings, bonds payable, long-term payables, initially measured at fair value, and related transaction costs are included in the initial recognition amount.

Interest calculated by the effective interest method during the period of holding is included in the current profit and loss.

When the derecognition is terminated, the difference between the consideration paid and the carrying amount of the financial liability is recognized in profit or loss.

III. IMPORTANT ACCOUNTING POLICIES AND ACCOUNTING ESTIMATES (CONTINUED)

(X) Financial instruments (Continued)

Confirmation conditions and measurement methods for financial asset transfer

When a company transfers a financial asset, if it has transferred almost all the risks and rewards of ownership of the financial asset to the transferee, the financial asset is derecognised; If almost all risks and rewards of ownership of a financial asset are retained, the recognition of the financial asset is not terminated.

When judging whether the transfer of financial assets satisfies the conditions for derecognition of the above-mentioned financial assets, the principle of substance over form is adopted. The company divides the transfer of financial assets into the overall transfer and partial transfer of financial assets. If the overall transfer of financial assets meets the conditions for derecognition, the difference between the following two amounts is included in the current profit and loss:

- (1) The book value of the transferred financial assets;
- (2) The consideration received as a result of the transfer is the sum of the cumulative change in fair value (which is the case in which the transferred financial asset is an available-for-sale financial asset).

If the partial transfer of financial assets meets the conditions for derecognition, the book value of the transferred financial assets as a whole is apportioned between the derecognised portion and the unrecognized portion at their respective fair values, and the difference between the following two amounts is included in the current profit and loss:

- (1) The book value of the derecognition part;
- (2) The sum of the consideration for the derecognition portion and the amount of the derecognised portion of the cumulative amount of changes in fair value that is directly recognised in owners' equity (when the transferred financial asset is an available-for-sale financial asset).

If the transfer of financial assets does not meet the conditions for derecognition, the financial assets continue to be recognized and the consideration received is recognized as a financial liability.

III. IMPORTANT ACCOUNTING POLICIES AND ACCOUNTING ESTIMATES (CONTINUED)

(X) Financial instruments (Continued)

4. Conditions for termination of financial liabilities

If all or part of the current obligations of a financial liability have been discharged, the financial liability or part of it is derecognised; If the company signs an agreement with the creditor to replace the existing financial liabilities with new financial liabilities, and the contractual terms of the new financial liabilities and the existing financial liabilities are substantially different, the existing financial liabilities are derecognised and the new financial liabilities are recognized.

If all or part of the contract terms of the original financial liabilities are substantially amended, the original financial liabilities will be derecognized in full or in part, and the financial liabilities whose terms have been amended shall be recognized as a new financial liability.

When financial liabilities is derecognized in full or in part, the difference between the carrying amount of the financial liabilities derecognized and the consideration paid (including transferred non-cash assets or new financial liability) is recognized in profit or loss for the current period.

Where the Company repurchases part of its financial liabilities, the carrying amount of such financial liabilities will be allocated according to the relative fair value between the continued recognized part and derecognized part on the repurchase date. The difference between the carrying amount of the financial liabilities derecognized and the consideration paid (including transferred non-cash assets or new financial liability) is recognized in profit or loss for the current period.

5. Method of determining the fair values of financial assets and liabilities

A financial instrument with an active market that determines its fair value by quoted prices in an active market. Financial instruments that do not exist in an active market use valuation techniques to determine their fair value. At the time of valuation, the Company uses valuation techniques that are applicable in the current circumstances and that are sufficiently supported by data and other information, inputs that match the characteristics of the asset or liability considered by the market participants in the transaction of the relevant asset or liability, and prioritizes the use of relevant observable inputs. Unobservable inputs are used only if the relevant observable inputs are not available or are not practicable.

III. IMPORTANT ACCOUNTING POLICIES AND ACCOUNTING ESTIMATES (CONTINUED)

(X) Financial instruments (Continued)

6. Testing methodology and accounting method for impairment of financial assets (excluding accounts receivable)

The Group shall assess the carrying amount of financial assets other than those at fair value through profit or loss at the balance sheet date. If there is objective evidence that the financial asset is impaired, the Company shall make provision of any impairment.

The Company considers all reasonable and evidenced information, including forward-looking information, to estimate the expected credit losses of financial assets measured at amortized cost and financial assets (debt instruments) measured at fair value through other comprehensive income, either individually or in combination. The measurement of expected credit losses depends on whether the financial assets have increased significantly since the initial recognition.

The expected credit loss refers to the weighted average of the credit losses of financial instruments that are weighted by the risk of default. Credit loss refers to the difference between all contractual cash flows receivable from the contract and all cash flows expected to be received by the Group at the original effective interest rate, that is, the present value of all cash shortages. Among them, financial assets that have been credit-depreciated by the Group or purchased by the Group shall be discounted according to the actual interest rate adjusted by the financial assets.

The Group's measurement of expected credit losses reflects the following elements:

- an unbiased probability weighted average amount determined by evaluating a range of possible outcomes;
- (2) the time value of money;
- (3) Reasonable and evidence-based information on past events, current conditions, and future economic conditions that are not available at the balance sheet date without unnecessary additional costs or effort.

III. IMPORTANT ACCOUNTING POLICIES AND ACCOUNTING ESTIMATES (CONTINUED)

(X) Financial instruments (Continued)

6. Testing methodology and accounting method for impairment of financial assets (excluding accounts receivable) (Continued)

For financial instruments included in the measurement of expected credit losses, the Group assesses whether the credit risk of the relevant financial instruments has increased significantly since the initial recognition. The "three-phase" impairment model is used to measure the loss provision and confirm the expected credit losses:

- Phase 1: If the credit risk of the financial instrument has not increased significantly since the initial recognition, the Group measures its loss provision based on the amount equivalent to the expected credit loss of the financial instrument in the next 12 months;
- Phase 2: If the credit risk of the financial instrument has increased significantly since the initial recognition, but it is not regarded as the credit impairment that has occurred, the Group measures its loss provision based on the amount equivalent to the expected credit loss for the entire duration of the financial instrument;
- Phase 3: For financial instruments that have suffered credit impairment, the Group measures its loss provision based on the amount of expected credit losses for the entire life of the financial instrument.

Debt instrument investments that are measured at fair value through profit or loss are recognized its provision in other comprehensive income, and the impairment loss or gain is recognized in profit or loss, and the listed book value of the financial asset is not reduced in the balance sheet.

In the previous accounting period, the loss provision has been measured in accordance with the amount equivalent of the expected credit loss for the entire duration of the financial instrument, but on the current balance sheet date, the financial instrument is no longer in a situation where the credit risk has increased significantly since the initial recognition. The Group measures the loss provision for the financial instrument based on the amount of expected credit loss in the next 12 months on the current balance sheet date. The reversal of the loss provision resulting from the loss is recognized in profit or loss as an impairment gain. Except for financial assets that have been purchased or sourced for credit impairment.

III. IMPORTANT ACCOUNTING POLICIES AND ACCOUNTING ESTIMATES (CONTINUED)

(X) Financial instruments (Continued)

7. Offset of financial assets and financial liabilities

When the legal rights have the power to offset the creditor's rights and debts and the statutory rights are currently enforceable, and both parties to the transaction are prepared to settle on a net basis, or to settle assets and liabilities at the same time, the net amount of financial assets and liabilities after offset is presented in the balance sheet.

8. Distinction between financial liabilities and equity instruments and related treatment

An equity instrument is a contract that proves that a company has a residual interest in an asset after deducting all liabilities. If the company cannot unconditionally avoid delivering a contractual obligation by delivering cash or other financial assets, the contractual obligation is a financial liability.

Financial instruments are financial liabilities, and related interest, dividends, gains, losses, and gains or losses arising from redemption or refinancing shall be included in the current profits and losses.

When financial instruments are equity instruments, when they are issued, repurchased, sold or canceled, the issuer shall deal with the change of equity, and shall not recognize the change in the fair value of the equity instrument. The issuer's allocation to the holder of the equity instrument shall be treated as profit distribution.

(XI) Provision for bad debt of the accounts receivable

Receivables include accounts receivable, other receivables, etc. The accounts receivable formed by the Company's external sales of goods or provision of labor services shall be deemed as the initial recognition amount based on the fair value of the contract or agreement receivable from the purchaser. The receivables are presented using the effective interest method and the amortized cost less the provision for bad debts.

Enterprises involved in the provision of bad debts for the applicable credit loss model within the scope of the merger include: Harbin Electric Co., Ltd. and all its subsidiaries.

III. IMPORTANT ACCOUNTING POLICIES AND ACCOUNTING ESTIMATES (CONTINUED)

(XI) Provision for bad debt of the accounts receivable (Continued)

(1) Accounts receivable

For accounts receivable, whether it contains significant financing components, the company always measures its loss reserves in accordance with the amount of expected credit losses for the entire life period, and the increase or reversal of the loss provision resulting therefrom is included in the current profit and loss as an impairment loss or gain.

The Company combines the accounts receivable according to similar credit risk characteristics (aging) and estimates the proportion of the provision for bad debts of the accounts receivable based on all reasonable and evidenced information, including forward-looking information.

Aging	Accounts receivable accrual ratio
	(%)
Within 1 year (including 1 year)	0-5
1-2 years	5–25
2–3 years	50
3-4 years	80
4-5 years	80
Over 5 years	100

If there is objective evidence that a receivable has been credit impaired, the Company makes provision for bad debts and confirms the expected credit losses for the accounts receivable.

The Company's accounts receivable with provision for bad debts and confirmation of expected credit losses are disclosed separately according to the significant amount of individual items or the insignificant amount of individual items.

I) The standard of receivables with a single significant amount:

The Company recognizes accounts receivable with an amount of CNY30 million (including CNY30 million) as receivables with significant single amount.

NOTES TO FINANCIAL STATEMENTS (CONTINUED)

(In addition to the special note, the unit of amount is CNY)

III. IMPORTANT ACCOUNTING POLICIES AND ACCOUNTING ESTIMATES (CONTINUED)

(XI) Provision for bad debt of the accounts receivable (Continued)

- (1) Accounts receivable (Continued)
 - *II)* The accrual method of single insignificant amount with separate provision for bad debts:

The Company conducts impairment test separately for receivables that are not significant in terms of individual amounts but have the following characteristics. If there is objective evidence that it has been impaired, the impairment loss is recognized and the provision for bad debts is made based on the difference between the present value of its future cash flows and its carrying amount:

III) The scope of amounts receivable are not accrued for bad debts.

Account Receivables between related parties;

Others receivables to the relevant national industry authorities and industry associations, etc, which belong to the nature of deposits, deposits and the internal receivables of the enterprise or the in-service employees for the business operations, temporary borrowings, reserve funds and other receivables. Except there is evidence showing impairment, no impairment provision is made.

(2) Other receivables

The measurement of impairment loss for other receivables is treated in accordance with the measurement method of impairment loss of the aforementioned financial assets (excluding receivables).

The standard of receivables with a single significant amount:

Other receivables with an amount of CNY10 million (including CNY10 million) are recognized as receivables with significant single amount.

III. IMPORTANT ACCOUNTING POLICIES AND ACCOUNTING ESTIMATES (CONTINUED)

(XII) Inventories

1. Category of inventory

Inventories include raw materials, self-produced semi-finished goods and work in progress, turnover materials, Stock goods (finished goods).

2. Valuation method for issuing inventory

Inventories are determined at the actual cost when acquired. Cost of inventories included purchasing cost, processing cost and other cost. When acquired and approved the subsidiaries of the Company measure the cost by the following two methods:

Actual cost: Cost of inventories is determined using the weighted average method.

Intended cost: difference between the intended cost and the actual cost will be calculated by cost variance account, and the cost difference assumed for the inventories will be pay by installment, so as to adjust the intend cost to the actual cost.

3. Determination basis of net realizable value of inventories and provision method of inventory depreciation reserve

After a full inspect of the inventory at the end of the period, the provision for decline in value of inventories shall be withdrawn or adjusted at the lower of the cost of inventory and the net realizable value.

Net realizable value of held-for-sale commodity stocks, such as finished goods, goods-in-stock, and held-for-sale raw materials, during the normal course of production and operation, shall be determined by their estimated sales less the related selling expenses and taxes; the net realizable value of material inventories, which need to be processed, during the normal course of production and operation, shall be determined by the amount after deducting the estimated cost of completion, estimated selling expenses and relevant taxes from the estimated selling price of finished goods; the net realizable value of inventories held for execution of sales contracts or labor contracts shall be calculated on the ground of the contracted price. If an enterprise holds more inventories than the quantity stipulated in the sales contract, the net realizable value of the exceeding part shall be calculated on the ground of general selling price.

III. IMPORTANT ACCOUNTING POLICIES AND ACCOUNTING ESTIMATES (CONTINUED)

(XII) Inventories (Continued)

3. Determination basis of net realizable value of inventories and provision method of inventory depreciation reserve (Continued)

At the end of the period, provision for inventory depreciation is made based on individual inventory items; For large quantity and low value items of inventories, provision may be made based on categories of inventories; for items of inventories relating to a product line that is produced and marketed in the same geographical area and with the same or similar end uses or purposes, which cannot be practicable evaluated separately from other items in that product line, provision for inventory depreciation may be determined on an aggregate basis.

If the influencing factors of the previous write-down of inventories have disappeared, the amount of write-down shall be restored, and shall be reversed from the provision for falling price of inventories that has been accrued, and the amount transferred back shall be recorded in the current profit or loss.

Unless there is evidence clearly shows that abnormality in market price exists as of the balance sheet date, the net realisable value of inventories is determined based on the market price as of the balance sheet date.

The judgment basis for market price anomalies on the balance sheet date is:

The net realizable value of inventories at the end of current period is determined based on the market price of the balance sheet date.

4. Inventory system

The perpetual inventory system is adopted.

- 5. Amortization of low-value consumables and packaging materials
 - (1) Low-value consumables are a mortised using the immediate write-off method.
 - (2) Packaging materials are a mortised using the immediate write-off method.

III. IMPORTANT ACCOUNTING POLICIES AND ACCOUNTING ESTIMATES (CONTINUED)

(XIII) Contract assets and contract liabilities

The Company presents contract assets or contract liabilities in the balance sheet based on the relationship between performance obligations and customer payments. The consideration (except for receivables) that the company has the right to transfer goods or provide services to customers is listed as contract assets; The obligation of the Company to transfer or receivable customers' considerations and to transfer goods or provide services to customers is presented as contract liabilities.

For contract assets, whether they contain significant financing components, the loss preparation is always measured at the amount equivalent to the expected credit loss for the entire life period., and the increase or reversal of the loss provision resulting therefrom is included in the current profit and loss as an impairment loss or gain.

(XIV) Classified as assets held for sale

The Company recognizes component (or non-current assets) which meet the following conditions as assets held for sale:

- Based on the practice of selling such assets or disposal groups in similar transactions, they can be sold immediately under current conditions;
- (2) The sale is very likely to happen, that is, the company has already made a resolution on a sales plan and obtained a certain purchase commitment. It is expected that the sale will be completed within one year. Those regulations that require the approval of the company's relevant authorities or regulatory authorities before they can be sold have already been approved.

III. IMPORTANT ACCOUNTING POLICIES AND ACCOUNTING ESTIMATES (CONTINUED)

(XV) Long-term equity investments

1. Joint control or significant influence criterion

Joint control is the contractually agreed sharing of control of an arrangement, and exists only when decisions about the relevant activities of the arrangement require the unanimous consent of the parties sharing control. The Company together with the other joint venture parties can jointly control over the investee and are entitled to the right of the net assets of the investee, the investee is joint venture of the Company.

Significant influence refers to the power to participate in making decisions on the financial and operating policies of an enterprise, but not the power to control, or jointly control, the formulation of such policies with other parties. Where the Company can exercise significant influence over the investee, the investee is an associate of the Company.

- 2. Determination of initial investment cost
 - (1) Long-term equity investments formed through business combination of entities

For business combinations involving entities under common control: where the Company pays cash, transfers non-cash assets, bear debts or issue equity securities as consideration of combinations, the initial investment cost of long-term equity investments are the share with reference to the book value of the shareholders' equity of the acquire in the financial statements of the ultimate controlling party on the date of combinations. In connection with imposing control over the investee under joint control as a result of additional investment and other reasons, on the combination date, the initial cost of long-term equity investments shall be determined based on share of carrying amounts in the consolidated financial statement of the ultimate controlling party by net assets of the combined party after the combination. The difference between initial investment cost and the carrying value of long-term equity investment before combination and the sum of carrying value of newly paid consideration for additional shares acquired on the date of combination is to adjust share premium. If the balance of share premium is insufficient, any excess is adjusted to retained earnings.

Business combinations involving entities not under common control: the cost of the combination ascertained on the date of acquisition shall be taken as the initial investment cost of the long-term equity investments. In connection with imposing control over the investee not under joint control as a result of additional investment and other reasons, the initial investment cost when changing to the cost method shall be the sum of the carrying value of the equity investment originally held and the newly increased initial investment cost.

III. IMPORTANT ACCOUNTING POLICIES AND ACCOUNTING ESTIMATES (CONTINUED)

(XV) Long-term equity investments (Continued)

- 2. Determination of initial investment cost (Continued)
 - (2) Long-term equity investments acquired by other means

The initial cost of investment of a long-term equity investment obtained by the Company by cash payment shall be the purchase cost which is actually paid.

The initial cost of investment of a long-term equity investment obtained by the Company by means of issuance of equity securities shall be the fair value of the equity securities issued.

If the non-monetary assets transaction is commercial in nature and the fair value of the assets received or surrendered can be reliably measured, the initial cost of investment of a long-term equity investment received the non-monetary assets transaction, shall be determined on the basis of the fair value of the assets surrendered and the related tax payable, unless there are concrete evidence that the fair value of the assets received is more reliable; For non-monetary assets transaction which does not meet the above conditions, the initial cost of investment of a long-term equity investment received shall be the book value of the assets surrendered and the relevant taxes payable.

The initial cost of investment of a long-term equity investment obtained by the Company through debt restructurings shall be ascertained based on their fair value.

3. Subsequent measurement and recognition of profit or loss

(1) Long-term equity investment accounted for by cost method

Long-term equity investment in subsidiaries of the Company is accounted for by cost method, except for the actual consideration paid for the acquisition of investment or the declared but not yet distributed cash dividends or profits which are included in the consideration, investment gains is recognized as the Company' shares of the cash dividends or profits declared by the investee.

III. IMPORTANT ACCOUNTING POLICIES AND ACCOUNTING ESTIMATES (CONTINUED)

(XV) Long-term equity investments (Continued)

- 3. Subsequent measurement and recognition of profit or loss (Continued)
 - (2) Long-term equity investment accounted for by equity method

Long-term equity investments of associates and jointly controlled entities are accounted for using equity method. Where the initial investment cost of a long-term equity investment exceeds the investor's interest in the fair value of the investee's identifiable net assets at the acquisition date, no adjustment shall be made to the initial investment cost; where the initial investment cost is less than the investor's interest in the fair value of the investee's identifiable net assets at the.

III. IMPORTANT ACCOUNTING POLICIES AND ACCOUNTING ESTIMATES (CONTINUED)

(XV) Long-term equity investments (Continued)

- 3. Subsequent measurement and recognition of profit or loss (Continued)
 - (2) Long-term equity investment accounted for by equity method (Continued)

In recognition of share of losses in the investee, the Company treats it in the following order: Firstly, the Company will write off the carrying value of long-term equity investments. Secondly, in the event the aforesaid carrying value is insufficient for write off, it shall continue to recognize investment loss and write off carrying values of long-term receivables to the extent of the carrying amount of the long-term equity which substantively constitutes the net investment in the investee. Finally, after the above treatment, for the additional obligations which shall be still assumed by entities according to investment contract or agreement, the estimated liabilities shall be recognized based on the obligations which are expected to assume and included in the investment loss for the current period.

(3) Disposal of long-term equity investments

For disposal of long-term equity investment, the difference between the book value and the consideration actually received shall be included in the current profit or loss.

For the long-term equity investment under the equity method, when disposing of such investment, part of amounts that shall be originally included in other comprehensive income shall be accounted for in proportion by using the same basis as the investee used for direct disposal of relevant assets or liabilities. The owner's equity which is recognized due to other changes of owner's equity except for net profits and losses, other comprehensive income and profit distributions shall be transferred in proportion into the current profit or loss, excluding the other comprehensive income derived from changes of net liabilities or net assets due to re-measurement on defined benefit plan by the investee.

When the Group loses the controls or material influence over the investee due to partially disposal of equity investment and other reasons, the remaining equities shall be accounted for in accordance with the standards on recognition and measurement of financial instruments, and the difference between the fair value and the carrying value at the date of losing control or material influence shall be included in current profit or loss. For other comprehensive income recognized in the original equity investment due to the equity method is adopted, it shall be treated using the same accounting basis as the investee used for direct disposal of relevant assets or liabilities when ceasing to use the equity method. All owner's equities which are recognized due to other changes of owner's equity except for net profits and losses, other comprehensive income and profit distributions shall be transferred into the current profit or loss when ceasing to use the equity method.

III. IMPORTANT ACCOUNTING POLICIES AND ACCOUNTING ESTIMATES (CONTINUED)

(XV) Long-term equity investments (Continued)

- 3. Subsequent measurement and recognition of profit or loss (Continued)
 - (3) Disposal of long-term equity investments (Continued)

When the Group loses the controls over the investee due to partially disposal of equity investment and other reasons, the remaining equities after disposal shall be accounted for under equity method in preparation of individual financial statements provided that common control or material influence over the investee can be imposed, and shall be adjusted as if such remaining equities has been accounted for under the equity method since they are obtained. Where the remaining equities after disposal can not impose common control or material influence over the investee, it shall be accounted for according to relevant provisions of the standards on recognition and measurement of financial instruments, and the difference between fair value and the carrying value on the date of losing control shall be included in the current profit or loss.

The disposed equity interest was acquired in a business combination as resulted from such as making additional investment, the remaining equity interest after disposal will be accounted for using cost method or equity method when preparing the separate financial statements. Other comprehensive income and other owners' equity recognized when the equity interests held on the acquisition date is accounted for using equity method and shall be transferred on pro rata basis; For the remaining equity interest after disposal accounted for using the recognition and measurement standard of financial instruments, other comprehensive income and other owners' equity shall be fully transferred.

(XVI) Investment property

Investment property is held to earn rentals or for capital appreciation or both which include leased land use rights; land use rights held for sale after appreciation; leased buildings (including buildings after self-completion of construction or development for the purpose of leasing and buildings that is being constructed or developed for the purpose of leasing in future).

The Company's existing investment property is measured at cost. Investment property measured at cost – buildings held for leasing shall adopt the same depreciation policy for fixed assets of the company, land use rights held for leasing shall adopt the same amortization policy for the intangible assets.

III. IMPORTANT ACCOUNTING POLICIES AND ACCOUNTING ESTIMATES (CONTINUED)

(XVII) Fixed assets

1. Conditions for recognition of fixed assets

Fixed assets are tangible assets that are held for use in the production or supply of goods or services, for rental to others, or for administrative purposes; and have a useful life of more than one accounting year. Fixed asset is recognized when it meets the following conditions:

- (1) It is probable that the economic benefits associated with the fixed asset will flow to the enterprise;
- (2) Its cost can be reliably measured.

2. Depreciation method for various fixed assets

Fixed assets are depreciated by categories using the straight-line method, and the annual depreciation rates are determined by categories based upon their estimated useful lives and their estimated residual values. Where the parts of a fixed asset have different useful lives or cause economic benefits for the enterprise in different ways, different depreciation rates or depreciation methods shall apply, and each part is depreciated separately.

For fixed assets leased under finance lease, if it can be reasonably determined that the ownership of the leased asset can be acquired upon the expiry of the lease term, depreciation policies in line with the fixed assets will be adopted for depreciation during the remaining useful life of the leased asset. If it cannot be reasonably determined that the ownership of the leased asset can be acquired upon the expiry of the lease term, depreciation policies in line with the fixed assets will be adopted for depreciation during the shorter of the lease term and the remaining useful life of the leased asset.

The depreciation period and annual depreciation rate of various fixed assets are as follows:

Categories	Depreciation period	Estimated residual value (%)	Annual depreciation rate (%)	Depreciation method
	15 20	2		otroiclet line, method
Houses and buildings	15-30	3	3.23-6.47	straight line method
Machinery and equipment	7–15	3	6.47–13.86	straight line method
Transportation	5-6	3	16.17-19.40	straight line method
equipment				
Electronic equipment	5–10	3	9.70-19.40	straight line method
Office equipment	5-9	3	10.78–19.40	straight line method
Others	5-9	3	10.78–19.40	straight line method

III. IMPORTANT ACCOUNTING POLICIES AND ACCOUNTING ESTIMATES (CONTINUED)

(XVII) Fixed assets (Continued)

3. Impairment test method of fixed assets and accrual method of impairment provision

At the end of each period, the company judges whether the fixed assets may show signs of impairment.

If there are signs of impairment of fixed assets, the recoverable amount should be estimated. The recoverable amount is determined based on the higher one between the net amount of the fair value of the fixed assets minus the disposal expenses and the current value of the estimated future cash flow of the fixed assets.

When the recoverable amount of a fixed asset is lower than its book value, the book value of the fixed asset is written down to the recoverable amount. The amount of write-down is recognized as impairment loss of fixed assets and recorded in the current profit and loss, and meanwhile accrue impairment of assets.

After the impairment loss of fixed assets is confirmed, the depreciation of the impaired fixed assets shall be adjusted accordingly in the future period so that the book value of the adjusted fixed assets (after deducting the estimated net residual value) will be systematically amortized over the remaining useful life of the fixed assets.

Once the impairment loss of fixed assets is confirmed, it will not be reversed in subsequent accounting periods.

Where there are indications that a fixed asset may be impaired, the enterprise estimates the recoverable amount based on a single fixed asset. Where it is difficult for an enterprise to estimate the recoverable amount of a single fixed asset, the recoverable amount of the asset group is determined on the basis of the asset group to which the fixed asset belongs.

III. IMPORTANT ACCOUNTING POLICIES AND ACCOUNTING ESTIMATES (CONTINUED)

(XVII) Fixed assets (Continued)

4. Recognition basis and measurement method of fixed assets under finance lease

Where any one of the following conditions is provided in the lease agreement between the Company and the lessor, assets under finance lease will be recognized:

- (1) upon the expiry of lease, the ownership of the leased asset is transferred to the Company;
- (2) The Company has the option to purchase the leased asset, the purchase consideration entered into is expected to be far less than the fair value of the leased asset upon the exercise of the option;
- (3) the lease term accounts for the majority of the useful life of the leased asset;
- (4) the present value of the minimum lease payment upon the commencement of the lease is substantially the same as the fair value of the leased asset.

On the commencement of the lease, the leased asset shall be recorded at an amount equal to the lower of the fair value of the leased asset and the present value of the minimum lease payments, and the minimum lease payments shall be recorded as the carrying amount of long-term payables. The difference between the recorded amount of the leased asset and the minimum lease payments shall be accounted for as unrecognized finance charge.

III. IMPORTANT ACCOUNTING POLICIES AND ACCOUNTING ESTIMATES (CONTINUED)

(XVIII) Construction in progress

1. Categories of construction in progress

Construction in progress is mainly accounted for by project classification; fixed assets that are purchased or not yet purchased are accounted for in long-term equipment and assets.

2. Standards and timings for converting construction in progress to fixed assets

The total value of the construction in progress before the construction of the asset is ready for its use, as the recorded value of the fixed assets. If the construction in progress of fixed assets constructed are ready for their intended use but the final account of completed project has not been issued, it should be transferred to fixed assets at an estimated cost according to the construction budget, construction price or actual cost, and depreciation should be provided according to deprecation policy for fixed assets from the date when the assets are ready for their intended use. When the final account of completed project is issued, the estimated cost will be adjusted according to the actual cost, while the original depreciation charge will not be adjusted.

III. IMPORTANT ACCOUNTING POLICIES AND ACCOUNTING ESTIMATES (CONTINUED)

(XVIII) Construction in progress (Continued)

3. Impairment test method and accrual method for impairment preparation of construction in progress

At the end of each period, the company judges whether there is any indication that the construction in progress may be impaired.

Where there are indications that a construction in progress may be impaired, the company estimates the recoverable amount on the basis of a single construction in progress. Where it is difficult for an enterprise to estimate the recoverable amount of a single construction in progress, the recoverable amount of the asset group is determined on the basis of the asset group to which the construction in progress belongs.

The recoverable amount shall be determined in light of the higher one of the net amount of the fair value of the construction in progress minus the disposal expenses and the current value of the expected future cash flow of the construction in progress.

When the recoverable amount of the construction in progress is lower than its book value, the book value of the construction in progress is written down to the recoverable amount, and the amount of the write-down is recognized as the impairment loss of the construction in progress and is included in the current profit and loss. Meanwhile, impairment provisions for construction in progress should be accrued.

Once the depreciation loss of the construction in progress is confirmed, it will not be reversed in the subsequent accounting period.

III. IMPORTANT ACCOUNTING POLICIES AND ACCOUNTING ESTIMATES (CONTINUED)

(XIX) Borrowing costs

1. Criteria for recognition of capitalized borrowing costs

Borrowing costs refers to the borrowing interests, amortization of discounts or premiums, ancillary costs and exchange differences arising from foreign currency borrowings, etc.

For borrowing costs incurred by the Company that are directly attributable to the acquisition, construction or production of assets qualified for capitalization, the costs will be capitalized and included in the costs of the related assets. Other borrowing costs shall be recognized as expense in the period in which they are incurred and included in profit or loss for the current period.

Assets qualified for capitalization are assets (fixed assets, investment property, inventories, etc.) that necessarily take a substantial period for acquisition, construction or production to get ready for their intended use or sale.

Capitalization of borrowing costs begins when the following three conditions are fully satisfied:

- expenditures for the assets (including cash paid, transferred non-currency assets or expenditure for holding debt liability for the acquisition, construction or production of assets qualified for(capitalization) have been incurred;
- (2) borrowing costs have been incurred;
- (3) acquisition, construction or production that are necessary to enable the asset reach its intended usable or saleable condition have commenced.

III. IMPORTANT ACCOUNTING POLICIES AND ACCOUNTING ESTIMATES (CONTINUED)

(XIX) Borrowing costs (Continued)

2. Capitalization period of borrowing costs

The capitalization period shall refer to the period between the commencement and the cessation of capitalization of borrowing costs, excluding the period in which capitalization of borrowing costs is temporarily suspended.

Capitalization of borrowing costs shall be suspended during periods in which the qualifying asset under acquisition and construction or production ready for the intended use or sale.

If part of an asset being acquired, constructed or produced has been completed respectively and put into use individually, capitalization of borrowing costs should be suspended.

If different parts of the assets acquired, constructor produced are completed separately, but such asset will not be ready for the intended use or sale until all parts have been completed, then the borrowing costs will be capitalized until the completion of all parts of the said asset.

3. Suspension of capitalization period

Capitalization of borrowing costs shall be suspended during periods in which the acquisition, construction or production of a qualifying asset is interrupted abnormally, when the interruption is for a continuous period of more than 3 months; if the interruption is a necessary step for making the qualifying asset under acquisition and construction or production ready for the intended use or sale, the capitalization of the borrowing costs shall continue. The borrowing costs incurred during such period shall be recognized as profits and losses of the current period. When the acquisition and construction or production of the asset resumes, the capitalization of borrowing costs commences.

III. IMPORTANT ACCOUNTING POLICIES AND ACCOUNTING ESTIMATES (CONTINUED)

(XIX) Borrowing costs (Continued)

4. Calculation method of capitalization amount of borrowing costs

Specific borrowings for the acquisition, construction or production of assets qualified for capitalization, borrowing costs of the specific borrowings actually incurred in the current period minus the interest income earned on the unused borrowing loans as a deposit in the bank or as investment income earned from temporary investment will be used to determine the amount of borrowing costs for capitalization.

For the general borrowings used for the acquisition, construction or production of assets eligible for capitalization, the weighted average of the asset expenditures over the accumulated borrowings over the special borrowings is multiplied by the capitalization rate of the general borrowings used, to calculate the amount of interest that should be capitalized for general borrowings. The capitalization rate is determined based on the weighted average interest rate of general borrowings.

If there is a discount or premium on the loan, the discount or premium amount to be amortized in each accounting period shall be determined according to the actual interest rate method, and the interest amount of each period shall be adjusted.

III. IMPORTANT ACCOUNTING POLICIES AND ACCOUNTING ESTIMATES (CONTINUED)

(XX) Intangible assets

- 1. Valuation method of intangible assets
 - (1) Intangible assets are initially measured at cost upon acquisition

The costs of an externally purchased intangible asset include the purchase price, relevant

III. IMPORTANT ACCOUNTING POLICIES AND ACCOUNTING ESTIMATES (CONTINUED)

(XX) Intangible assets (Continued)

2. Estimated useful lives for the intangible assets with finite useful life:

When estimating the service life of an intangible asset with a limited service life, the company generally considers the following factors: (1) the normal life cycle of products manufactured using the asset and information on the useful life of similar assets; (2) the current stage of technology, technology, etc. Situation and estimates of future trends; (3) Market demand for products or services provided by the assets; (4) Current or potential competitors expected actions; (5) Expected maintenance expenditures to maintain the economic benefits of the assets, and the company's ability to pay for related expenses; (6) relevant legal regulations or similar restrictions on the term of the asset's control, such as the license period, lease period, etc.; (7) and the company's use of the remaining useful life of other assets.

At the end of each period, the service life and amortization method of intangible assets with limited useful life are reviewed.

After review, the useful life and amortization method of intangible assets at the end of the year are not different from previous estimates.

3. Judgment basis of intangible assets with uncertain service life:

The company recognize those assets which cannot bring economic benefits to the company or the intangible assets with uncertain service life as intangible assets with uncertain service lives.

Judgment basis for the uncertainty of useful life: 1. It is due to contractual rights or other legal rights, but there is no clear term of use for contractual or legal provisions; 2. It is impossible to judge whether intangible assets will be brought to the company due to the situation of the same industry or the argumentation of relevant experts. The period of economic benefits.

At the end of each year, the review of the useful life of intangible assets with an indefinite useful life shall be carried out in a bottom-up manner. The relevant departments of intangible assets shall be used for basic review, and whether there is a change in the judgment basis for the indefinite useful life shall be evaluated.

III. IMPORTANT ACCOUNTING POLICIES AND ACCOUNTING ESTIMATES (CONTINUED)

(XX) Intangible assets (Continued)

4. Provision for impairment of intangible assets

For intangible assets with a certain useful life, if there is any sign of significant impairment, an impairment test will be conducted at the end of the period.

For intangible assets with indefinite useful lives, impairment tests are conducted at the end of each period.

Impairment tests are performed on intangible assets to estimate their recoverable amount. If there is any indication that an intangible asset may be impaired, the company estimates its recoverable amount on the basis of a single intangible asset. Where it is difficult for the company to estimate the recoverable amount of a single asset, the recoverable amount of the intangible asset group is determined on the basis of the asset group to which the intangible asset belongs.

The recoverable amount is determined based on the higher one between the net amount of the fair value of intangible assets minus the disposal expenses and the present value of the estimated future cash flow of the intangible assets.

When the recoverable amount of an intangible asset is lower than its book value, the book value of the intangible asset is written down to the recoverable amount. The write down amount is recognized as impairment loss of intangible assets, and is included in the current profit and loss, meanwhile, intangible assets are accrued impairment of assets.

After the impairment loss of intangible assets is confirmed, the depreciation or amortization cost of the impairment of intangible assets will be adjusted accordingly in the future period so that the intangible assets can be systematically amortized with the adjusted book value of intangible assets (net of estimated net Residual value).

Once the impairment loss of intangible assets is confirmed, it will not be reversed in subsequent accounting periods.

NOTES TO FINANCIAL STATEMENTS (CONTINUED)

(In addition to the special note, the unit of amount is CNY)

III. IMPORTANT ACCOUNTING POLICIES AND ACCOUNTING ESTIMATES (CONTINUED)

(XX) Intangible assets (Continued)

5. Specific criteria for the division of research phase and development phase

The expenses for internal research and development projects of the Company are divided into expenses in the research phase and expenses in the development phase.

Research phase: Scheduled innovative investigations and research activities to obtain and understand scientific or technological knowledge.

Development phase: The phase of applying research or other knowledge to a plan or design to produce new or substantially improved materials, devices, products, etc. prior to commercial production or use.

6. Expenditure in the development phase meets the specific criteria for capitalization

The expenses in the development phase are recognized as intangible assets if the following conditions are fulfilled:

- (1) It is technically feasible to complete this intangible asset so that it can be used or sold;
- (2) Have the intention to complete the intangible assets and use or sell them;
- (3) The ways in which intangible assets generate economic benefits include the existence of a market for intangible assets that are capable of proving the existence of a market for the products produced using such intangible assets. Intangible assets are used internally and can prove their usefulness;
- (4) Sufficient technical, financial, and other resources to support the development of this intangible asset and the ability to use or sell the intangible asset;
- (5) Expenditure attributable to the development phase of intangible assets can be reliably measured.

Expenditure in the development phase, if it does not meet the conditions listed above, is charged to profit or loss for the current period when incurred. Expenditure in the research phase is included in current profit or loss when incurred.

III. IMPORTANT ACCOUNTING POLICIES AND ACCOUNTING ESTIMATES (CONTINUED)

(XXI) Impairment of long-term assets

Long-term assets, such as long-term equity investment, investment properties, fixed assets, projects under construction, intangible assets that measured at cost are tested for impairment if there is any indication that an asset may be impaired at the balance sheet date. If the result of the impairment test indicates that the recoverable amount of the asset is less than its carrying amount, a provision for impairment and an impairment loss are recognized for the amount by which the asset's carrying amount exceeds its recoverable amount. The recoverable amount is the higher of an asset's fair value less costs to sell and the present value of the future cash flows expected to be derived from the asset. Provision for asset impairment is determined and recognized on the individual asset basis. If it is not possible to estimate the recoverable amount of an individual asset, the recoverable amount of a group of assets to which the asset belongs to is determined. A group of assets is the smallest group of assets that is able to generate cash inflows independently.

Impairment test to goodwill shall be carried out at least at the end of each year.

When the Company carry out impairment test to goodwill, the Company shall, as of the purchasing day, allocate on a reasonable basis the carrying value of the goodwill formed by merger of enterprises to the relevant asset groups, or if there is a difficulty in allocation, to allocate it to the sets of asset groups. When the carrying value of goodwill is allocated to the related asset group or sets of asset group, the allocation shall be made based on the proportion of the fair value of each asset groups or sets of asset groups to the total fair value of the relevant assets groups or sets of asset group. If there is difficulty for the fair value to be reliably measured, the allocation shall be made based on the proportion of the carrying value of each asset groups or sets of asset groups to the total carrying value of the relevant assets groups or sets of asset groups.

When performing an impairment test on a related asset group or asset group combination that includes goodwill, If there is any indication of impairment in the asset group or asset group combination related to goodwill, the asset group or asset group combination not including goodwill is tested for impairment, and the recoverable amount is calculated and compared with the relevant book value, to confirm the corresponding impairment loss. The asset group or asset group combination containing the goodwill is tested for impairment, and the book value of the relevant asset group or asset group combination (including the book value portion of the assessed goodwill) and its recoverable amount are compared. If the recoverable amount of the relevant asset group or asset group combination is lower than its book value, the impairment loss of goodwill is recognized. Once the above asset impairment loss is recognised, it will not be reversed in the subsequent accounting periods.

III. IMPORTANT ACCOUNTING POLICIES AND ACCOUNTING ESTIMATES (CONTINUED)

(XXII) Long-term prepaid expenses

Long-term prepaid expenses are expenses which have occurred but will benefit over 1 year and shall be amortized over the current period and subsequent periods.

The long-term deferred expenses incurred by the company shall be measured at the actual cost and amortized on an average basis for the expected period of benefit. For the long-term deferred expenses that cannot benefit the subsequent accounting period, the amortized value of the project shall be included in the current profit and loss when determined.

(XXIII) Employee Remuneration

1. Method of accounting treatment for short-term remuneration

During the accounting period when the staff provides service, the Company will recognize the short-term remuneration incurred as liabilities, and the liabilities would be charged into current profits and loss or costs of assets.

The Company will pay social insurance and housing funds and will make provision of trade union funds and staff education costs in accordance with the requirements. During the accounting period when the staff provides service, the Group will determine the relevant amount of employee benefits in accordance with the required provision basis and provision ratios.

When the employee welfare fee is non-monetary benefit, if it can be reliably measured, it shall be measured at fair value.

2. Method of accounting treatment for retirement benefit plan

(1) Defined contribution scheme

The Company will pay basic pension insurance and unemployment insurance in accordance with the relevant provisions of the local government for the staff. During the accounting period when the staff provides service, the Company will calculate the amount payable in accordance with the local stipulated basis and proportions which will be recognized as liabilities, and the liabilities would be charged into current profits and loss or costs of assets.

III. IMPORTANT ACCOUNTING POLICIES AND ACCOUNTING ESTIMATES (CONTINUED)

(XXIII) Employee Remuneration (Continued)

- 2. Method of accounting treatment for retirement benefit plan (Continued)
 - (2) Defined benefit scheme

The welfare responsibilities generated from defined benefit scheme based on the formula determined by projected unit credit method would be vested to the service period of the staff and charged into current profits and loss or costs of assets.

The deficit or surplus generated from the present value of obligations of the defined benefit scheme minus the fair value of the assets of defined benefit scheme is recognized as net liabilities or net assets. When the defined benefit scheme has surplus, the Company will measure the net assets of the defined benefit scheme at the lower of the surplus of defined benefit scheme and the upper limit of the assets.

All defined benefit plans obligations, including the expected duty of payment within 12 months after the end of annual reporting period during which the staff provided service, were discounted based on the bond market yield of sovereign bond matching the term of defined benefit plans obligations and currency or corporate bonds of high quality in the active market on the balance sheet date.

The service cost incurred by defined benefit scheme and the net interest of the net liabilities and net assets of the defined benefit scheme would be charged into the current profits and loss or relevant costs of assets. The changes generated from the re-calculation of the net liabilities or net assets of the defined benefit scheme would be included in the other comprehensive income and are not reversed to profit or loss in a subsequent accounting period. When the original defined benefit plan is terminated, all the parts that were originally included in other comprehensive income are carried forward to the undistributed profit within the scope of equity.

When the defined benefit scheme is settled, the gain or loss is confirmed based on the difference between the present value of obligations and the settlement price of the defined benefit scheme as at the balance sheet date.

For details, please refer to "VI. (XXVI) Employee benefits payable" in this note.

3. Accounting treatment for dismissal benefits

The Company will pay dismissal benefits when the Group can no longer withdraw the offer of termination plan or layoff proposal or when the Group recognizes costs for restructuring which involving the payment of dismissal benefits (whichever the earliest). The remuneration incurred by the dismissal benefits will be recognized as liabilities which would be charged into current profits and loss.

NOTES TO FINANCIAL STATEMENTS (CONTINUED)

(In addition to the special note, the unit of amount is CNY)

III. IMPORTANT ACCOUNTING POLICIES AND ACCOUNTING ESTIMATES (CONTINUED)

(XXIV) Estimated liabilities

When the Company is involved in litigation, debt guarantees, loss contracts, and restructuring matters, if such matters are likely to require future delivery of assets or provision of labor services, and the amount can be reliably measured, it is recognized as an estimated liability.

1. Recognition criteria for estimated liabilities

When the obligations related to the contingent events meet the following conditions at the same time, the company recognizes the estimated liabilities:

- (1) the obligation is a present obligation of the Group;
- (2) it is probable that an outflow of economic benefits will be required to settle the obligation;
- (3) the amount of the obligation can be measured reliably.

2. Method of measuring the various estimated liabilities

The Company's estimated liabilities are initially measured at the best estimate of the expenditure required to perform the relevant current obligations.

When determining the best estimate, the company considers factors such as risks, uncertainties and time value of money related to contingent events. For the significant impact of the time value of money, the best estimate is determined by discounting the relevant future cash outflows.

The best estimates are handled as follows:

If there is a continuous range (or interval) of the required expenditure, and the likelihood of occurrence of various results within the range is the same, the best estimate is determined by the average of the intermediate value of the range, that is, the upper and lower limits.

III. IMPORTANT ACCOUNTING POLICIES AND ACCOUNTING ESTIMATES (CONTINUED)

(XXIV) Estimated liabilities (Continued)

2. Method of measuring the various estimated liabilities (Continued)

The expenses required does not have a successive range (or band), or although there is a successive range (or band), the possibilities of occurrence of each result are not the same, if the contingency is related to individual item, the best estimate should be determined as the most likely amount; where the contingency is related to a number of items, the best estimate should be calculated and determined according to the possible results and the relevant possibilities.

Where some or all of the expenditure required to settle an estimated liability is expected to be reimbursed by a third party, the reimbursement is separately recognized as an asset when it is virtually certain that the reimbursement will be received. The amount recognized for the reimbursement is limited to the carrying amount of the liability recognized.

(XXV) Safety production fee

The provision of Group's machinery production enterprise safety production costs is based on the actual sales revenue in last year, which is extracted monthly by taking excess regressive manner in accordance with the following standard:

- 1. Operating income of CNY10 million and below, accrued 2%;
- 2. Operating income of CNY10 million to CNY100 million, accrued 1%;
- 3. Operating income of CNY100 million to CNY1,000 million, accrued 0.2%;
- 4. Operating income of CNY1,000 million to CNY5,000 million, accrued 0.1%;
- 5. Operating income above CNY5,000 million, accrued 0.05%.

The provision of production safety fee is recognised in profit and loss for the current period and "special reserve" account shown separately under owner's equity. When using the reserve for maintaining production safety fee, the amount will be debited from the "special reserve" if the fee is expenses nature. When using the reserve for maintaining production safety fee of fixed asset, the amount will be debited from the "construction-in-progress" item for the amount recorded in the cost of related assets. When the status of the project is ready for intended use, the costs of such Production safety fee should be recognised as fixed assets. Meanwhile, "special reserve" will be offset by the cost forming fixed asset. If the balance of "special reserve" is inadequate for offsetting purpose, the production safety fee will be recognised in profit and loss for the year.

III. IMPORTANT ACCOUNTING POLICIES AND ACCOUNTING ESTIMATES (CONTINUED)

(XXVI) Share-based payments (Continued)

2. Cash-settled share-based payments and equity instrument

A cash-settled share-based payment shall be measured in accordance with the fair value of liability calculated and confirmed based on the shares or other equity instruments undertaken by the Group. It is initially measured at fair value on the date of grant, taking account into the terms and conditions of the equity instrument granted. If the right may be exercised immediately after the grant, the fair value of the liability undertaken by the enterprise shall, on the date of the grant, be included in the relevant costs or expenses, and the liabilities shall be increased accordingly. If the right may not be exercised until the vesting period comes to an end or until the specified performance conditions are met, within the vesting period, the services obtained in the current period shall, based on the best estimate of the information about the exercisable right, be included in the relevant costs or expenses and the fair value of the liability undertaken by the enterprise. For each of the balance sheet date and settlement date before the settlement of the relevant liabilities, fair value of the liabilities will be included in the profit or loss for the current period.

(XXVII) Revenue

The scope of merger in the application of new revenue standards include: Harbin Electric Co., Ltd. and all its subsidiaries;

(1) On the contract start date, the enterprise shall evaluate the contract and identify the individual performance obligations included in the contract, and determine whether each individual performance obligation is fulfilled within a certain period of time, or is performed at a certain point in time, and then, when each individual performance obligation is fulfilled, the income is separately recognized.

The performance obligation refers to the commitment of the enterprise in the contract to transfer the goods to the customer clearly. The performance obligation includes both the commitments specified in the contract and the commitments that the client reasonably expects the company to perform when the contract is concluded due to the company's publicly announced policies, specific statements or past practices. The initial activities that an enterprise should undertake to perform a contract usually do not constitute a performance obligation unless the activity transfers the promised goods to the customer.

The enterprise shall measure the income according to the transaction price allocated to each individual performance obligation. The company shall determine the transaction price in accordance with the terms of the contract and in combination with its previous practices. When determining the transaction price, the enterprise should consider the impact of variable consideration, major financing components in the contract, non-cash consideration, and customer consideration.

III. IMPORTANT ACCOUNTING POLICIES AND ACCOUNTING ESTIMATES (CONTINUED)

(XXVII) Revenue (Continued)

(2) If one of the following conditions is met, it is a performance obligation to be performed within a certain period of time; otherwise, it is a performance obligation at a certain point in time:

The customer obtains and consumes the economic benefits brought by the performance of the enterprise at the same time as the company performs the contract.

The customer can control the goods under construction in the process of corporate performance.

The goods produced during the performance of the enterprise have irreplaceable uses, and the enterprise has the right to receive payment for the part of the performance that has been completed so far throughout the contract period.

(3) Confirmation of performance obligation income performed at a certain point in time

For performance obligations performed at a certain point in time, the enterprise shall earn income when the customer obtains control of the relevant commodity. In determining whether a customer has acquired control of a commodity, the company should consider the following signs:

The enterprise has the current right to collect the goods, that is, the customer has a current payment obligation for the goods.

The enterprise has transferred the legal title of the commodity to the customer, that is, the customer already owns the legal title of the commodity.

The enterprise has transferred the physical goods to the customer, that is, the customer has possessed the goods in kind.

The enterprise has transferred the main risks and rewards of ownership of the goods to the customer, that is, the customer has obtained the main risks and rewards of ownership of the goods.

The customer has accepted the goods.

Other indications that the customer has obtained control of the commodity.

III. IMPORTANT ACCOUNTING POLICIES AND ACCOUNTING ESTIMATES (CONTINUED)

(XXVII) Revenue (Continued)

(4) Confirmation of performance obligation income performed during a certain period of time

For performance obligations performed within a certain period of time, the enterprise shall confirm the income according to the progress of the performance during the period, unless the performance of the performance cannot be reasonably determined. Enterprises should consider the nature of the goods and use the output method or input method to determine the appropriate performance schedule. Among them, the output method is based on the value of the goods that have been transferred to the customer to determine the performance of the customer; the input method is based on the company's commitment to fulfill the performance obligations. For similar performance obligations in similar situations, companies should use the same method to determine the progress of compliance.

When the performance of the performance cannot be reasonably determined, if the costs incurred by the enterprise are expected to be compensated, the revenue shall be recognized according to the amount of costs incurred, until the performance of the performance can be reasonably determined.

(5) Specific circumstances of revenue recognition

The company's production of more than 600MW (including 600MW) units, when the completion of the degree of engineering reached 40% and above, the input method is used for accounting; When the completion degree of the project is below 40% and other units below 600MW are not accounted for by the input method, the income is confirmed by the main body.

The company's nuclear power plants, nuclear island products in line with the conditions of the construction contract, when the completion of the degree of engineering reached 10% and above, the input method is used for accounting; When the degree of completion of the project is below 10%, it is not accounted for by the input method.

NOTES TO FINANCIAL STATEMENTS (CONTINUED)

(In addition to the special note, the unit of amount is CNY)

III. IMPORTANT ACCOUNTING POLICIES AND ACCOUNTING ESTIMATES (CONTINUED)

(XXVIII) Contractual costs

Contract costs are divided into contract performance costs and contract acquisition costs.

The costs incurred by the Company for the performance of the contract are recognized as an asset as contract performance costs when the following conditions are met:

- 1. This cost is directly related to a current or expected contract.
- 2. This cost increases the resources of the company to fulfill its performance obligations in the future.
- 3. The cost is expected to be recovered.

Assets related to the cost of the contract are amortized on the same basis as the revenue recognition of the goods or services related to the asset; however, if the amortization period of the contract acquisition cost is less than one year, the Company will account for the current profits and losses when incurred.

For assets related to contract costs whose carrying amount is higher than the difference between the following two items, the Company will make provision for impairment for the excess and recognize it as asset impairment loss:

- 1. The remaining price expected to be obtained by the transfer of goods or services related to the asset;
- 2. Estimate costs that will occur in order to transfer the relevant goods or services.

III. IMPORTANT ACCOUNTING POLICIES AND ACCOUNTING ESTIMATES (CONTINUED)

(XXIX) Government grant

1. Types

Government subsidies are monetary assets and non-monetary assets that the company obtains from the government free of charge. They are divided into government subsidies related to assets and government subsidies related to income.

Government grants related to assets refer to government grants acquired by the company for the purpose of purchasing or constructing or otherwise forming long-term assets. Government grants related to income refer to government grants other than government grants related to assets.

2. Accounting treatment method and confirmation time

The company's specific criteria for dividing government subsidies into assets are:

Government grants related to the acquisition of long-term assets such as fixed assets and intangible assets are recognized as deferred income. During the useful life of the relevant assets, they are included in the current profit and loss in a reasonable and systematic manner. (According to the daily activities of the company, it is included in other income; if it is not related to the daily activities of the company, it is included in the non-operating income);

A government grant related to income is used for compensation for related expenses or losses to be incurred by the Company in subsequent periods, the grant shall be recognized as deferred income. And in the period of confirming the related cost, expense or loss, it shall be included in the current profit and loss. (The government grant related to the daily activities of the company is included in other income): If it is not related costs and losses already incurred by the company, it shall be directly included in the current profit and loss. (The government profit and loss. (The government grant related to the daily activities of the company, it shall be directly included in the current profit and loss. (The government grant related to the daily activities of the company, it is included in the company is included in other income; If it is not related to the daily activities of the company, it is included in the current profit and loss. (The government grant related to the daily activities of the company is included in other income; If it is not related to the daily activities of the company, it is included in other income; If it is not related to the daily activities of the company, it is included in non-operating income).

When the company does not explicitly approve the specific object of the government document of the comprehensive project, it will be decomposed into the part related to the asset and the part related to the income, and the accounting treatment will be carried out separately: If it is difficult to distinguish, the government subsidy as a whole is classified as a government grant related to the income, which is included in the current profit and loss as the case may be, or is recognized as the current income in the project period.

III. IMPORTANT ACCOUNTING POLICIES AND ACCOUNTING ESTIMATES (CONTINUED)

(XXX) Deferred income tax assets and liabilities

Deferred income tax assets are recognized for deductible temporary differences to the extent of taxable income that is probable in the future to deduct deductible temporary differences.

For taxable temporary differences, deferred income tax liabilities are recognized except in exceptional circumstances.

Special circumstances for not recognizing deferred income tax assets or deferred income tax liabilities include: Initial recognition of goodwill; other transactions or events that occur in addition to the business combination that do not affect accounting profits or taxable income (or deductible losses).

When there is a statutory right to settle on a net basis and it is intended to settle on a net basis or acquire assets and pay off liabilities simultaneously, the current income tax assets and current income tax liabilities are presented at the net amount after offset.

When there is a statutory right to settle the current income tax assets and current income tax liabilities on a net basis, and the deferred income tax assets and deferred income tax liabilities are related to the income tax levied by the same tax collection authority on the same taxpayer or related to different taxpayers, however, in the future period in which each of the important deferred income tax assets and liabilities are reversed, the taxpayer involved intends to settle the current income tax assets and liabilities on a net basis or acquire assets and liquidate liabilities simultaneously, the deferred income tax assets and deferred income tax liabilities are presented at the net amount after offset.

(XXXI) Leases

1. Operating lease accounting

(1) The lease fee paid by the company for renting assets shall be apportioned on a straight-line basis over the entire lease term without deduction of the rent-free period and included in the current expenses. The initial direct costs associated with the lease transaction paid by the company are included in the current expenses.

When the lessor of the asset bears the expenses related to the lease that should be borne by the company, the company deducts the part of the expenses from the total rent. The deducted rental expenses are apportioned during the lease term and included in the current expenses.

III. IMPORTANT ACCOUNTING POLICIES AND ACCOUNTING ESTIMATES (CONTINUED)

(XXXI) Leases (Continued)

- 1. Operating lease accounting (Continued)
 - (2) The rental fee charged by the company for leasing assets is apportioned on a straight-line basis over the entire lease term without deduction of the rent-free period, and is recognized as the lease-related income. The initial direct expenses related to the lease transaction paid by the company are included in the current expenses; if the amount is large, it is capitalized, and is included in the current income in the same period as the lease-related income is recognized in the entire lease period.

When the company assumes the lease-related expenses that should be borne by the lessee, the company deducts the part of the expenses from the total rental income, and distributes the deducted rental expenses during the lease term.

2. Financial lease accounting

- (1) Financing leased assets: On the date of the lease start, the company will use the lower of the fair value of the leased assets and the present value of the minimum lease payments as the book value of the leased assets, and the minimum lease payments as the long-term payables. The value of the account is recorded as the unrecognized financing fee. The company uses the effective interest rate method to amortize the unrecognized financing expenses during the asset lease period and include them in financial expenses. The initial direct costs incurred by the company are included in the value of the leased asset.
- (2) Financing leased assets: The company recognizes the difference between the sum of the unpaid guarantee residual value and its present value as unrealized financing income on the lease start date, which is recognized as rental income in each period in which the rent is received in the future. The initial direct costs incurred by the company in connection with the lease transaction are included in the initial measurement of the finance lease receivables and reduce the amount of revenue recognized during the lease term.

NOTES TO FINANCIAL STATEMENTS (CONTINUED)

(In addition to the special note, the unit of amount is CNY)

III. IMPORTANT ACCOUNTING POLICIES AND ACCOUNTING ESTIMATES (CONTINUED)

(XXXII) Discontinued Operation

Discontinued Operation is a separately distinguishable component that satisfies one of the following conditions and that has been disposed of by the Company or classified by the Company as held for sale:

- (1) This component represents an independent principal business or a separate principal operating area;
- (2) This component is part of a related plan to be disposed of for an independent primary business or a separate principal operating area;
- (3) This component is a subsidiary acquired for resale.

(XXXIII) Hedge accounting

- 1. Classification of hedging:
 - (1) A fair value hedge is a hedge of the exposure to changes in fair value of a recognized asset or liability or an unrecognized firm commitment (except foreign exchange risk).
 - (2) Cash flow hedges is a hedge of the exposure to variability in cash flows that is either attributable to a particular risk associated with a recognized asset or liability or a highly probable forecast transaction, or a foreign currency risk in an unrecognized firm commitment.
 - (3) Hedge of a net investment in a foreign operation is a hedge of the exposure to foreign exchange risk associated with a net investment in a foreign operation. Net investment in a foreign operation is the share of interest in the net asset of the foreign operation.
- 2. Designation of the hedge relationship and recognition of the effectiveness of hedging:

At the beginning of a hedge relationship, the Group formally designates and documents the hedge relationship to which the Group wishes to apply hedge accounting, the risk management objective and its strategy for undertaking the hedge. The documentation includes identification of the hedging instrument, the hedged item or transaction, the nature of the risk being hedged and how the Group will assess the hedging instrument's effectiveness.

III. IMPORTANT ACCOUNTING POLICIES AND ACCOUNTING ESTIMATES (CONTINUED)

(XXXIII) Hedge accounting (Continued)

2. Designation of the hedge relationship and recognition of the effectiveness of hedging: (Continued)

Hedging instrument's effectiveness means the degree of the change of fair value and cash flow of the hedging instrument in offsetting the exposure to changes in the hedged item's fair value or cash flows attributable to the hedged risk. The hedge is assessed by the Group for effectiveness on an ongoing basis and judged whether it has been highly effective throughout the accounting periods for which the hedging relationship was designated. A hedge is regarded as highly effective if both of the following conditions are satisfied:

- at the beginning and in subsequent periods, the hedge is expected to be highly effective in achieving offsetting changes in fair value or cash flows attributable to the hedged risk during the period for which the hedge is designated;
- (2) the actual results of offsetting are within a range of 80% to 125%.
- *3. Method of Hedge accounting:*

(1) Fair value hedges

The change in the fair value of a hedging derivative is recognized in the consolidated income statement. The change in the fair value of the hedged item attributable to the risk hedged is recorded as a part of the carrying amount of the hedged item and is also recognized in the profit and loss for the current period.

For fair value hedges relating to items carried at amortized cost, the adjustment to carrying value is amortized through the profit and loss for the current period over the remaining term to maturity. Any adjustment to the carrying amount of a hedged financial instrument for which the effective interest method is used is amortized to the profit and loss for the current period. Amortization may begin as soon as an adjustment exists and shall begin no later than when the hedged item ceases to be adjusted for changes in its fair value attributable to the risk being hedged.

If the hedged item is derecognized, the unamortized fair value is recognized in the profit and loss for the current period.

When an unrecognized firm commitment is designated as a hedged item, the subsequent cumulative change in the fair value of the firm commitment attributable to the hedged risk is recognized as an asset or liability with a corresponding gain or loss recognized in the profit and loss for the current period. The changes in the fair value of the hedging instrument are also recognized in the profit and loss for the current period.

III. IMPORTANT ACCOUNTING POLICIES AND ACCOUNTING ESTIMATES (CONTINUED)

(XXXIII) Hedge accounting (Continued)

- 3. Method of Hedge accounting: (Continued)
 - (2) Cash flow hedges

The effective portion of the gain or loss on the hedging instrument is recognized directly as other comprehensive income, while the ineffective portion is recognized immediately in the profit or loss for the current period.

If the hedged transaction affects the current profit and loss, when the hedged financial income or financial expenses are recognized or the expected sales occur, the amount recognized in other comprehensive income is transferred to the current profit and loss. If the hedged item is the cost of a non-financial asset or non-financial liability, the amount previously recognized in other comprehensive income is transferred out and included in the initial recognition amount of the non-financial asset or non-financial liability (or if it is recognized in other comprehensive income, it is transferred out in the same period in which the non-financial assets or non-financial liabilities affect profit or loss, and is included in the current profit and loss).

If the expected transaction or the determined commitment is not expected to occur, the accumulated gain or loss of the hedging instrument previously included in the shareholders' equity is transferred out and included in the current profit and loss.

If the hedging instrument has expired, been sold, the contract is terminated or has been exercised (but not replaced or extended), or the designation of the hedging relationship is revoked, then the amount previously included in other comprehensive income is not transferred out until the expected transaction or the determination of the commitment affects the current profit and loss.

(3) Net investment hedging for overseas operations

The hedging of net investments in offshore operations, including the hedging of monetary items as part of a net investment, is similar to the cash flow hedge. The portion of the gain or loss of the hedging instrument that is determined to be an effective hedge is included in other comprehensive income, and the portion of the ineffective hedge is recognised in profit or loss for the current period. When disposing of an overseas operation, any accumulated gain or loss recognised in equity is transferred to profit or loss for the current period.

IV. DESCRIPTION OF CHANGES IN ACCOUNTING POLICIES AND ACCOUNTING ESTIMATES AND CORRECTION OF ERRORS

(I) Changes in accounting policies

- 1. The nature, content and reasons for changes in accounting policies
 - On June 15, 2018, the Ministry of Finance issued the Notice of the Ministry of Finance on Revising (1)the Format of the 2018 Annual General Enterprise Financial Statements (Finance (2018) No. 15) and the Interpretation of the Issues Concerning the Format of the Financial Statements of General Enterprises in 2018, and the general corporate financial statement format has been revised. In addition to the implementation of the new financial instrument guidelines and the presentation changes resulting from the new income guidelines, in the balance sheet, the Group reclassified "receivable notes" and "accounts receivable" into the new "receivable notes and accounts receivable"; Reclassify "interest receivable" and "dividend receivable" into "other receivables"; Reclassify "Fixed Assets Cleanup" to "Fixed Assets"; Reclassify "engineering materials" into "construction in progress"; Reclassify "Accounts payable" and "Accounts payable" to the new "Payables payables and accounts payable"; Reclassify "payable interest" and "dividend payable" into "other payables"; And reclassify "special payables" to "long-term payables"; In the income statement, separate the "R&D expenses" under "Management expenses"; and separate the "interest expense" and "interest income" under the "financial expense" item; The enterprise adopts the retrospective adjustment method in accordance with relevant regulations, and adjusts the comparative data of comparable accounting periods accordingly.
 - (2) On June 12, 2017, the Ministry of Finance issued the "Accounting Standards for the Interpretation of Business Accounting Standards No. 9 Accounting Treatment of Net Loss of Investment under the Equity Method", "Interpretation of Accounting Standards for Business Enterprises No. 10 Depreciation Method Based on Income from the Use of Fixed Assets", "Accounting Standards for Business Enterprises Interpretation No. 11 Amortization Method Based on Income from the Use of Intangible Assets", and the "Accounting Standards for Business Accounts Interpretation No. 12 Whether the Providers and Recipients of Key Manager Services are Related to Each Other". According to the interpretation of the four accounting standards, since January 1, 2018, there is no need to retrospectively adjust the comparative data except for the retrospective adjustment of the interpretation of No. 9.

NOTES TO FINANCIAL STATEMENTS (CONTINUED)

(In addition to the special note, the unit of amount is CNY)

IV.

IV. DESCRIPTION OF CHANGES IN ACCOUNTING POLICIES AND ACCOUNTING ESTIMATES AND CORRECTION OF ERRORS (CONTINUED)

(I) Changes in accounting policies (Continued)

2. Execution of Accounting (2018) Circular 15 for the affected project names and adjustment amounts in the current and various prior financial statements

		Consolidated balance sheet				
				Adjustment		
			Amount of	amount under		
Number	Item	December 31, 2017	reclassification	remeasurement	January 1, 2018	
1	Notes receivable	4,362,451,678.86	-4,362,451,678.86			
2	Accounts receivable	7,223,309,704.58	-7,223,309,704.58			
3	Notes receivable and accounts receivable		11,585,761,383.44		11,585,761,383.44	
4	Interest receivable	3,277,397.20	-3,277,397.20			
5	Dividend receivable	144,453.39	-144,453.39			
6	Other receivable	953,565,790.29	3,421,850.59		956,987,640.88	
7	Fixed assets	5,960,718,217.02	201,003.47		5,960,919,220.49	
8	Liquidation of fixed assets	201,003.47	-201,003.47			
9	Construction in progress	860,049,881.44	3,719,461.29		863,769,342.73	
10	Construction materials	3,719,461.29	-3,719,461.29			
11	Notes payable	5,479,804,293.43	-5,479,804,293.43			
12	Accounts payable	14,051,708,904.60	-14,051,708,904.60			
13	Notes payable and accounts payable		19,531,513,198.03		19,531,513,198.03	
14	Interests payable	125,099,549.75	-125,099,549.75			
15	Dividends payable	3,569,638.20	-3,569,638.20			
16	Other payable	277,646,983.05	128,669,187.95		406,316,171.00	
17	Special payable	484,953,994.29	-484,953,994.29			
18	Long term payable	1,000,000.00	484,953,994.29		485,953,994.29	

Consolidated income statement (year of 2017)

				Adjustment	
		Before	Amount of	amount under	
Number	Item	adjustment	reclassification	remeasurement	After adjustment
1	Administrative expenses	2,253,706,207.85	-558,679,659.76		1,695,026,548.09
2	Research and development expenses		558,679,659.76		558,679,659.76

NOTES TO FINANCIAL STATEMENTS (CONTINUED)

(In addition to the special note, the unit of amount is CNY)

IV. DESCRIPTION OF CHANGES IN ACCOUNTING POLICIES AND ACCOUNTING ESTIMATES AND CORRECTION OF ERRORS (CONTINUED)

(I) Changes in accounting policies (Continued)

3. Affected items and adjustment amounts under new financial instrument guidelines, and new revenue guidelines

In order to improve the comparability of information in the accounting period, companies can increase the balance sheet for the first year of implementation of the new financial instrument guidelines or the new income standard at the beginning of the year. The main items are as follows:

(1) Affected items and adjustment amounts under the new financial instrument guidelines

		Consolidated balance sheet			
				Adjustment	
			Amount of	amount under	
Number	Items	December 31, 2017	reclassification	remeasurement	January 1, 2018
1	Available-for-sale financial assets	85,895,000.00		-85,895,000.00	
	Other equity instruments				
2	investment			36,595,000.00	36,595,000.00
3	Other debt investment			49,300,000.00	49,300,000.00

(2) Affected items and adjustment amounts under new revenue guidelines

		Consolidated balance sheet				
				Adjustment		
			Amount of	amount under		
Number	Items	December 31, 2017	reclassification	remeasurement	January 1, 2018	
1	Account receivable	10,588,586,288.14	-3,365,276,583.56		7,223,309,704.58	
2	Contractual assets		6,811,649,541.54		6,811,649,541.54	
3	Inventory	15,546,042,302.41	-3,446,372,957.98		12,099,669,344.43	
4	Advance receipts	19,691,124,928.12	-19,691,124,928.12			
5	Contractual liabilities		19,691,124,928.12		19,691,124,928.12	

IV. DESCRIPTION OF CHANGES IN ACCOUNTING POLICIES AND ACCOUNTING ESTIMATES AND CORRECTION OF ERRORS (CONTINUED)

(II) Change in accounting estimates

There is no change in accounting estimates in this period.

(III) Important corrections of prior period errors

No corrections to prior period accounting errors using the retrospective restatement method occurred during the reporting period.

(IV) Other matters adjustment

None.

V. TAXATION

(I) Main types of taxes and corresponding tax rates

Тах Туре	Tax basis	Tax rate
Value-added Tax ("VAT")	The output tax is calculated on the basis of the sales goods	3%, 6%, 10%,
	and taxable service income calculated according to	11%, 16%, 17%
	the tax law. After deducting the input tax amount that	
	is allowed to be deducted in the current period, the	
	difference is partly due to the value-added tax.	
City maintenance and construction tax	Based on business tax paid, VAT and sale tax	7%
Enterprise income tax	Based on taxable income	25%, 15%

According to the Circular of the Ministry of Finance and the State Administration of Taxation on Adjusting the Value-Added Tax Rate (Cai Shui [2018] No. 32), From May 1st, 2018, the VAT rate for manufacturing and other industries will be reduced from 17% to 16%, and the VAT rate for transportation, construction, basic telecommunications services and other agricultural products will be reduced from 11% to 10%.

(In addition to the special note, the unit of amount is CNY)

V. TAXATION (CONTINUED)

(I) Main types of taxes and corresponding tax rates (Continued)

Companies subject to different income tax rates are disclosed as follows:

Name of the companies	Income tax rate
Harbin Flootric Compony Limited (Note 1)	15%
Harbin Electric Company Limited (Note 1)	
Harbin Turbine Company Limited and its subsidiary (Note 2)	15%
Harbin Power Technology & Trade Inc	25%
Harbin Electrical Machinery Company Limited and its subsidiary (Note 3)	15%
Harbin Power Equipment National Engineering Research Centre Co., Ltd (Note 4)	15%
HE Harbin Power Plant Valve Company Limited (Note 5)	15%
Chengdu Sanliya Technology Company	25%
Harbin Boiler Company Limited and its subsidiary (Note 6)	15%
Harbin Electric Power Equipment Company Limited (Note 7)	15%
Harbin Electric Corporation (QHD) Heavy Equipment Company Limited (Note 8)	15%
Harbin Electric Corporation Finance Company Limited	25%
Harbin Electric International Company Limited (Note 9)	15%
Harbin Electric (H.E) Corporation	25%
Hadian Group Shanxi Environmental Protection Engineering Co., Ltd.	25%

(II) Tax Preferences

According to the relevant provisions of the "Enterpo.028 Tw q 150.3eny Limit0 1 113.3858 362.16g113.3858 362.429

V. TAXATION (CONTINUED)

(II) Tax Preferences (Continued)

2. Harbin Turbine Company Limited and its subsidiaries

On 28 August, 2017, Harbin Turbine Company Limited obtained the High and New Technology Enterprise certificate (Number: GR201723000107) jointly issued by the Heilongjiang Science and Technology Bureau (黑龍江省科學技術廳), Heilongjiang Finance Bureau (黑龍江省財政廳), Heilongjiang State Tax Bureau (黑龍江省國家稅務局), and Heilongjiang Local Tax Bureau (黑龍江省地方稅務局), for an effective period of three years, pursuant to which enterprise income tax will be charged at the rate of 15% during the period.

On 28 August, 2017, Harbin Turbine Ancillary Equipment Engineering Company Limited (哈爾濱汽 輪機廠輔機工程有限公司), the subsidiary of Harbin Turbine Company Limited obtained the High and New Technology Enterprise certificate (Number: GR201723000051) jointly issued by the Heilongjiang Science and Technology Bureau (黑龍江省科學技術廳), Heilongjiang Finance Bureau (黑龍江省財政廳), Heilongjiang State Tax Bureau (黑龍江省國家稅務局), and Heilongjiang Local Tax Bureau (黑龍江省地方 稅務局), for an effective period of three years, pursuant to which enterprise income tax will be charged at the rate of 15% during the period.

3. Harbin Electrical Machinery Company Limited and its subsidiaries

On 28 August 2017, Harbin Electrical Machinery Company Limited obtained the High and New Technology Enterprise certificate (Number: GR201723000101) jointly issued by the Heilongjiang Science and Technology Bureau (黑龍江省科學技術廳), Heilongjiang Finance Bureau (黑龍江省財政廳), Heilongjiang State Tax Bureau (黑龍江省國家稅務局), and Heilongjiang Local Tax Bureau (黑龍江省地方 稅務局), for an effective period of three years, pursuant to which enterprise income tax will be charged at the rate of 15% during the period.

On 28 August 2017, Harbin Electric Machinery Co., Ltd.'s subsidiary Harbin National Hydropower Equipment Engineering Technology Research Center Co., Ltd. obtained the High and New Technology Enterprise certificate (Number: GR201723000137) jointly issued by the Heilongjiang Science and Technology Bureau (黑龍江省科學技術廳), Heilongjiang Finance Bureau (黑龍江省財政廳), Heilongjiang State Tax Bureau (黑龍江省國家稅務局), and Heilongjiang Local Tax Bureau (黑龍江省地方稅務局), for an effective period of three years, pursuant to which enterprise income tax will be charged at the rate of 15% during the period.

4. Harbin Power Equipment National Engineering Research Centre Co., Ltd

On 28 August 2017, Harbin Power Equipment National Engineering Research Centre Co., Ltd obtained the High and New Technology Enterprise certificate (Number: GR201723000350) jointly issued by the Heilongjiang Science and Technology Bureau (黑龍江省科學技術廳), Heilongjiang Finance Bureau (黑龍 江省財政廳), Heilongjiang State Tax Bureau (黑龍江省國家稅務局), and Heilongjiang Local Tax Bureau (黑 龍江省地方稅務局), for an effective period of three years, pursuant to which enterprise income tax will be charged at the rate of 15% during the period.

(In addition to the special note, the unit of amount is CNY)

V. TAXATION (CONTINUED)

(II) Tax Preferences (Continued)

5. HE Harbin Power Plant Valve Company Limited

On 28 August 2017, HE Harbin Power Plant Valve Company Limited obtained the High and New Technology Enterprise certificate (Number: GR201723000181) jointly issued by the Heilongjiang Science and Technology Bureau (黑龍江省科學技術廳), Heilongjiang Finance Bureau (黑龍江省財政廳), Heilongjiang State Tax Bureau (黑龍江省國家稅務局), and Heilongjiang Local Tax Bureau (黑龍江省地方 稅務局), for an effective period of three years, pursuant to which enterprise income tax will be charged at the rate of 15% during the period.

6. Harbin Boiler Company Limited and its subsidiary

On 28 August 2017, the company obtained the High and New Technology Enterprise certificate (Number: GR201723000081) jointly issued by the Heilongjiang Science and Technology Bureau (黑龍江省科學技術 廳), Heilongjiang Finance Bureau (黑龍江省財政廳), Heilongjiang State Tax Bureau (黑龍江省國家稅務局), and Heilongjiang Local Tax Bureau (黑龍江省地方稅務局), for an effective period of three years, pursuant to which enterprise income tax will be charged at the rate of 15% during the period.

On 11 November 2018, Harbin Boiler Preheater Company Limited (哈爾濱鍋爐廠預熱器有限責任公司) the subsidiary of Harbin Boiler Company Limited obtained the High and New Technology Enterprise certificate (Number: GR201823000093) jointly issued by the Heilongjiang Science and Technology Bureau (黑龍江省科學技術廳), Heilongjiang Finance Bureau (黑龍江省財政廳), Heilongjiang State Tax Bureau (黑龍江省國家稅務局), and Heilongjiang Local Tax Bureau (黑龍江省地稅務局), for an effective period of three years, pursuant to which enterprise income tax will be charged at the rate of 15% during the period.

7. Harbin Electric Power Equipment Company Limited

On 24 November 2017, Harbin Electric Power Equipment Company Limited obtained the High and New Technology Enterprise certificate (Number: GR201723000424) jointly issued by the Heilongjiang Science and Technology Bureau (黑龍江省科學技術廳), Heilongjiang Finance Bureau (黑龍江省財政廳), Heilongjiang State Tax Bureau (黑龍江省國家稅務局), and Heilongjiang Local Tax Bureau (黑龍江省地方 稅務局), for an effective period of three years, pursuant to which enterprise income tax will be charged at the rate of 15% during the period.

8. Harbin Electric Corporation (QHD) Heavy Equipment Company Limited

Harbin Electric Corporation (QHD) Heavy Equipment Company Limited received High and New Technology Enterprises Certificate (高新技術企業證書) jointly issued by Hebei Provincial Department of Science and Technology, Department of Finance of Hebei Province, Hebei Provincial State Taxation Bureau, and Hebei Provincial Local Taxation Bureau on 2 November 2016. The relevant certificate number is GR20161300235, which is effective for 3 years and entitle the company to pay Enterprise Income Tax at a rate of 15% within the period.

V. TAXATION (CONTINUED)

(II) Tax Preferences (Continued)

9. Harbin Electric International Company Limited

Harbin Electric International Company Limited was recognised as Advanced Technology Service Enterprises (技術先進型服務企業). Relevant certificate number was JF20162301100003. The company paid Enterprise Income Tax at a rate of 15% this year in accordance with Cai Shui [2009] No. 63 (財稅 (2009)63號文件).

VI. NOTES TO KEY ITEMS IN CONSOLIDATED FINANCIAL STATEMENTS

Closing balance Opening balance Item Cash 7,192,181.04 6,045,527.87 Bank deposit 11,698,489,267.90 15,200,245,364.13 Other currency 837,570,251.25 958,947,389.47 Total 12,543,251,700.19 16,165,238,281.47 Among: the total amount of money deposited abroad 327,018,286.13 340,192,598.89

(I) Cash and bank

The details of the monetary funds that have restrictions on the use of mortgages, pledges or freezes, and that are placed overseas and whose remittances are restricted are as follows:

Item	Closing balance	Opening balance
The bank acceptance deposit	201,259,458.54	170,732,122.63
The I/c deposit		35,000,000.00
Guarantee deposit	1,165,233.99	653,947.06
The central bank's legal deposit reserve	635,145,558.72	747,561,319.78
The court frozen deposits		5,000,000.00

(In addition to the special note, the unit of amount is CNY)

VI. NOTES TO KEY ITEMS IN CONSOLIDATED FINANCIAL STATEMENTS (CONTINUED)

(II) Due from banks and other financial institutions

Item	Closing balance	Opening balance
Call loan to other banks	500,000,000.00	
Call loan to domestic banks	500,000,000.00	
Call loan to non-bank financial institutions	200,000,000.00	
Call loan to domestic non-bank financial institutions	200,000,000.00	
Total	700,000,000.00	
Less: loan loss reserves	100,000,000.00	
The book value of loans to other banks	600,000,000.00	

(III) Notes receivable and accounts receivable

Item	Closing balance	Opening balance
Notes receivable	3,112,281,635.68	4,362,451,678.86
Accounts receivable	6,674,746,317.19	7,223,309,704.58
Total	9,787,027,952.87	11,585,761,383.44

1. Details of notes receivable

(1) Notes receivable shown as classification

	Closing balance			Opening balance			
Туре	Bad debt Carrying Amount Provision Book value C			Bad debt e Carrying Amount Provision Book value			
Bank acceptance	2,549,245,442.79		2,549,245,442.79	3,456,249,576.99	3	,456,249,576.99	
Business acceptance	563,036,192.89		563,036,192.89	906,202,101.87		906,202,101.87	
Total	3,112,281,635.68		3,112,281,635.68	4,362,451,678.86	4	,362,451,678.86	

VI. NOTES TO KEY ITEMS IN CONSOLIDATED FINANCIAL STATEMENTS (CONTINUED)

(III) Notes receivable and accounts receivable (Continued)

- 1. Details of notes receivable (Continued)
 - (2) The notes receivable that have been endorsed at the end of the period and have not yet expired at the balance sheet date

		The amount has
	The amount has	not been
	been terminated	terminated
	at the end of	at the end of
Туре	the period	the period
Bank acceptance	1,756,160,895.09	729,407,365.00
Business acceptance	236,861,472.38	3,420,000.00
Total	1,993,022,367.47	732,827,365.00

2. Details of accounts receivable

The basis for the company's accounts receivable aging analysis is based on: confirm age of accounts receivable by the confirming time of project revenue on the basis of contract order. Under normal circumstances, the recovered receivables are first confirmed to the contract items, receivables attributable to a contract are used first to pay off early claims, when the early settlement of claims is completed, it is used to repay the subsequent claims, that is, according to the chronological order, the old ones will be paid off first and then the new accounts will be repaid.

(1) Net accounts receivable shown by age

Age	Closing balance	Opening balance
Within one year	4,020,608,853.48	4,325,601,379.58
One to two years	1,646,863,673.80	1,479,843,186.24
Two to three years	537,649,317.28	810,790,231.08
Over three years	469,624,472.63	607,074,907.68
Total	6,674,746,317.19	7,223,309,704.58

Notes: The credit period given to customers is different, generally depending on the financial strength of individual customers. For the effective management of the credit risk associated with accounts receivable, the Group regularly assesses the customer's credit.

VI. NOTES TO KEY ITEMS IN CONSOLIDATED FINANCIAL STATEMENTS (CONTINUED)

(III) Notes receivable and accounts receivable (Continued)

2. Details of accounts receivable (Continued)

(2)	Accounts receivable shown by classification
-----	---

	Closing balance					Opening balance				
	Carrying An	nount	Bad debt Pr	ovision		Carrying An	nount	Bad debt Pro	ovision	
Туре	Amount	Percentage	Amount	Percentage	Book value	Amount	Percentage	Amount	Percentage	Book value
		(%)		(%)			(%)		(%)	
Accounts receivable with										
individual significance										
and accruing bad debt										
provision individually	553,412,455.91	4.92	486,347,205.91	87.88	67,065,250.00	553,776,164.56	4.66	423,986,138.19	76.56	129,790,026.37
Accounts receivable accruing										
bad debt provision in										
credit risk characteristic										
portfolio	10,500,832,091.75	93.44	3,954,467,935.12	37.66	6,546,364,156.63	11,137,045,595.65	93.70	4,122,223,365.09	37.01	7,014,822,230.56
Accounts receivable with										
individual insignificance										
but individually accruing										
bad debt provision	183,927,379.38	1.64	122,610,468.82	66.66	61,316,910.56	195,384,697.98	1.64	116,687,250.33	59.72	78,697,447.65
Total	11,238,171,927.04		4,563,425,609.85		6,674,746,317.19	11,886,206,458.19		4,662,896,753.61		7,223,309,704.58

VI. NOTES TO KEY ITEMS IN CONSOLIDATED FINANCIAL STATEMENTS (CONTINUED)

(III) Notes receivable and accounts receivable (Continued)

- 2. Details of accounts receivable (Continued)
 - (3) Accounts receivable with individual significance and individually accruing bad debt provision at the end of year:

		Clos	sing balance	
Debtor	Accounts receivable	Bad debt provision	Percentage <i>(%)</i>	Reason
National Water Conservancy Department (Merowe project) of the Republic of Sudan	271,370,288.28	271,370,288.28	100.00	Note 1
Xinjiang Jin Hui Zhao Feng Energy Co., Ltd	95,570,000.00	95,570,000.00	100.00	Involved in litigation,may not be able to recover
Indian Lanke Project (Anuppur)	77,889,355.63	77,889,355.63	100.00	Involved in litigation,may not be able to recover
China Nuclear Engineering Co., Ltd	70,595,000.00	3,529,750.00	5.00	For item accounting, the company conducts the impairment test separately as the bad debt allowance from aging analysis method cannot reflect the actual situation
Sudan Power Dam Department (2012 Sudan Geely Phase I Fuel)	37,987,812.00	37,987,812.00	100.00	According to the future recyclability of judgment
Total	553,412,455.91	486,347,205.91		

Note 1: The company has signed Export buyer's credit insurance No. MSEC010056, No. LSA2004026 and No. LSA2005045 with the China Import & Export Credit Insurance Company on June 15, 2001, September 21, 2004 and December 27, 2001 for Merowe, Sudan, Geely Phase I Project and Geely Phase II Project, avoiding part of the collection risk through guarantee. At the end of December 31, 2018, the total balance of accounts receivable of the three projects was USD47,124,405.58, which was equivalent to the standard currency of CNY324,902,081.81. The Company has made a provision for bad debts of USD47,124,405.58 for overdue part of accounts receivable, which was equivalent to the standard currency of CNY323,424,220.37.

VI. NOTES TO KEY ITEMS IN CONSOLIDATED FINANCIAL STATEMENTS (CONTINUED)

(III) Notes receivable and accounts receivable (Continued)

- 2. Details of accounts receivable (Continued)
 - (4) Accounts receivable accruing bad debt provision in credit risk characteristic portfolio

Accounts receivables accruing bad debt provision by applying aging analysis:

	Closing balance			Opening balance		
	Accounts	Bad debt		Accounts	Bad debt	
Age	receivable	Provision	Percentage	receivable	Provision	Percentage
			(%)			(%)
Within one year	4,164,547,707.60	197,754,132.56	4.75	4,406,744,809.75	209,614,941.43	4.76
One to two years	2,091,223,697.23	512,422,687.69	24.50	1,825,034,756.23	380,758,298.83	20.86
Two to three years	1,011,291,538.11	484,229,103.95	47.88	1,249,224,915.03	445,798,448.81	35.69
Three to four years	802,848,457.94	525,640,567.92	65.47	973,915,556.76	600,431,937.21	61.65
Four to five years	593,043,790.37	423,225,754.91	71.37	618,374,889.71	441,509,862.41	71.40
Over five years	1,837,876,900.50	1,811,195,688.09	98.55	2,063,750,668.17	2,044,109,876.40	99.05
Total	10,500,832,091.75	3,954,467,935.12		11,137,045,595.65	4,122,223,365.09	

VI. NOTES TO KEY ITEMS IN CONSOLIDATED FINANCIAL STATEMENTS (CONTINUED)

(III) Notes receivable and accounts receivable (Continued)

- 2. Details of accounts receivable (Continued)
 - (5) Accounts receivable with individual insignificance but individually accruing bad debt provision at the end of year:

	Closing balance				
Debtor	Accounts receivable	Bad debt provision	Percentage <i>(%)</i>	Reason	
Sudan state power company (Sudan Geely Phase II Project)	27,167,830.53	26,083,155.92	96.01	Note 1	
Sudan state power company (Sudan Geely Phase I Project)	26,363,963.00	25,970,776.17	98.51	Note 1	
Taiyuan Boiler Group Power Engineering Co., Ltd.	24,820,291.00	1,342,788.70	5.41	There is objective evidence that the receivables have been impaired. The provision for bad debts based on the aging analysis method cannot reflect the actual situation. The company conducts impairment test separately.	
Inner Mongolia Hongyu Technologies Inc	17,510,000.00	17,510,000.00	100.00	Unable to take back	
EREN Enerji Elektrik Uretim A.S. (2017 Turkey Zetas Phase III)	17,281,971.01	925,422.56	5.35	There is objective evidence that the receivables have been impaired. The provision for bad debts based on the aging analysis method cannot reflect the actual situation. The company conducts impairment test separately.	

(In addition to the special note, the unit of amount is CNY)

VI. NOTES TO KEY ITEMS IN CONSOLIDATED FINANCIAL STATEMENTS (CONTINUED)

(III) Notes receivable and accounts receivable (Continued)

- 2. Details of accounts receivable (Continued)
 - (5) Accounts receivable with individual insignificance but individually accruing bad debt provision at the end of year: (Continued)

	Closing balance			
Debtor	Accounts receivable	Bad debt provision	Percentage <i>(%)</i>	Reason
Sudan dam Department thermal power company	15,626,395.25	7,813,197.62	50.00	According to the future recyclability of judgment
Erdos green photoelectric Co Ltd	8,420,000.00	8,420,000.00	100.00	Project suspended
SUN YUMIN	7,794,033.23	7,794,033.23	100.00	Unable to take back
Beijing Xingyi Century Science and Technology Co Ltd	7,303,000.00	7,303,000.00	100.00	Unable to take back
Accounts receivable of Bing Jia Sheng project	6,265,180.82	6,063,248.22	96.78	According to the future recyclability of judgment
Pakistan Guddu Power Plant (2017 Guddu Spare Parts Project)	3,924,711.31	196,235.57	5.00	There is objective evidence that the receivables have been impaired. The provision for bad debts based on the aging analysis method cannot reflect the actual situation. The company conducts impairment test separately.
Sichuan Chuanguo Environmental Engineering Co., Ltd.	3,277,239.74	1,711,089.99	52.21	According to the future recyclability of judgment

VI. NOTES TO KEY ITEMS IN CONSOLIDATED FINANCIAL STATEMENTS (CONTINUED)

(III) Notes receivable and accounts receivable (Continued)

- 2. Details of accounts receivable (Continued)
 - (5) Accounts receivable with individual insignificance but individually accruing bad debt provision at the end of year: (Continued)

	Closing balance			
	Accounts	Bad debt		
Debtor	receivable	provision	Percentage	Reason
			(%)	
K-Electric Limited (2018 Bing Jia	1,269,692.00	63,484.60	5.00	There is objective evidence
Sheng spare parts project)				that the receivables
				have been impaired.
				The provision for bad
				debts based on the aging
				analysis method cannot
				reflect the actual situation.
				The company conducts
				impairment test separately.
Yu Zhigang	2,637,632.48	2,082,605.98	78.96	3
				recyclability of judgment
Liu Hongkun	2,528,079.44	2,022,463.55	80.00	According to the future
				recyclability of judgment
Zhao Ziqiang	959,295.02	767,436.02	80.00	According to the future
				recyclability of judgment
Provincial Agriculture Committee	945,280.00	756,224.00	80.00	According to the future
(197 corn harvesters)				recyclability of judgment
Tianjin Binhai Energy Co., Ltd.	939,000.00	939,000.00	100.00	
Others	8,893,784.55	4,846,306.69	54.49	According to the future
				recyclability of judgment
Total	183,927,379.38	122,610,468.82		

(6) The situation of provision, return back or withdraw the bad debt provision

The bad debt provision of this year was CNY175,642,144.92, Return or recover bad debts for CNY266,333,218.77.

(In addition to the special note, the unit of amount is CNY)

VI. NOTES TO KEY ITEMS IN CONSOLIDATED FINANCIAL STATEMENTS (CONTINUED)

(III) Notes receivable and accounts receivable (Continued)

- 2. Details of accounts receivable (Continued)
 - (7) The important write-off of accounts receivable in this period

Debtor	Nature of accounts receivable	Write-off amount	Reasons for writing off	Fulfilment of verification procedures	Is it due to a related transaction
Zhejiang Toupin Import and Export Trade Co., Ltd.	quality guarantee deposit	2,440,000.00	Money cannot be recovered	board resolution	No
Xilin Thermal Power Plant	quality guarantee deposit	2,320,434.14	Money cannot be recovered	board resolution	No
Beijing Hamotor Co., Ltd.	quality guarantee deposit	2,233,790.00	Money cannot be recovered	board resolution	No
Shenyang Pump Factory Sales Company (Special Power)	quality guarantee deposit	1,343,154.00	Money cannot be recovered	board resolution	No
HZ stationed in Shenyang JS representative office Shenhai Science and Technology Achievement Promotion Center	Payment	1,059,000.00	Power plant removed and reformed	board resolution	No
Panzhihua Sanwei Power Generation Co., Ltd.	quality guarantee deposit	1,021,121.40	Money cannot be recovered	board resolution	No
Shenyang Pump Factory Sales Corporation Distribution Office	quality guarantee deposit	601,672.00	Money cannot be recovered	board resolution	No
Panzhihua Iron and Steel Co., Ltd.	quality guarantee deposit	417,000.00	Money cannot be recovered	board resolution	No
Others		13,410,464.93	Money cannot be recovered	board resolution	No
Total	-	24,846,636.47	-	-	-

VI. NOTES TO KEY ITEMS IN CONSOLIDATED FINANCIAL STATEMENTS (CONTINUED)

(III) Notes receivable and accounts receivable (Continued)

- 2. Details of accounts receivable (Continued)
 - (8) The top five debtors of accounts receivable at the end of the year

		Closing balance	
		Proportion of	
		total account	Bad debt
Debtor	Amount	receivable	provision
		(%)	
703 Research Institute of			
China Shipbuilding Industry Corp	648,080,507.44	5.77	106,616,050.37
Luoyang Wanzhong Jili Thermal			
Power Co., Ltd.	281,294,350.00	2.50	14,064,717.50
State irrigation of the Republic of			
the Sudan (Merowe Project)	271,370,288.28	2.41	271,370,288.28
Huaneng Lancang River Hydropower Inc.	164,685,894.02	1.47	8,234,294.70
Huadian International Material Co. Ltd.	145,237,060.00	1.29	33,165,725.00
Total	1,510,668,099.74	13.44	433,451,075.85

(9) Receivables derecognized due to transfer of financial assets

No accounts receivable due to transfer of financial assets during the current period.

(10) Transfer of accounts receivable and continued involvement in the formation of assets and liabilities

The amount of assets and liabilities that have not been transferred during the current period and continue to be involved in the formation.

VI. NOTES TO KEY ITEMS IN CONSOLIDATED FINANCIAL STATEMENTS (CONTINUED)

(IV) Prepayments

1. Listed by aging

	C	losing balance		Opening balance		
			Bad debt			Bad debt
Age	Amount	Percentage	provision	Amount	Percentage	provision
		(%)			(%)	
Less than a year	2,381,280,356.71	66.14		4,033,563,401.69	74.72	
One to two years	563,658,004.90	15.66		746,833,483.66	13.83	279,869.02
Two to three years	315,869,144.06	8.77	279,869.02	357,438,347.29	6.62	279,905.13
Over three years	339,606,555.43	9.43	7,847,975.51	260,459,984.07	4.83	7,884,185.68
Total	3,600,414,061.10	100.00	8,127,844.53	5,398,295,216.71	100.00	8,443,959.83

Significant advance payment over 1 year

Creditor Name	Debtor Name	Closing balance	Aging	Unliquidated Reason
Harbin Steam Turbine Works	Japan Mitsubishi, Ltd.	165,084,997.53	1-2 years;2-3	The contract has not
Co., Ltd.			years;over 3	been completed
			years	
Harbin Electric Machinery Co.,	China Power Construction	56,923,019.00	2-3 years	The contract has not
Ltd.	Group Beijing Survey and			been completed
	Design Institute Co., Ltd.			
Harbin Electric Group (QHD)	Sweden S.M.T	41,392,919.33	2-3 years;over 3	The contract has not
Heavy Equipment Co., Ltd.			years	been completed
Harbin Electric International	Northern Heavy Industry	41,120,410.00	1-2 years	The contract has not
Engineering Co., Ltd.	Group Co., Ltd.			been completed
Harbin Electric Group (QHD)	VALINOX NUCLEAIRE	39,398,157.16	2-3 years;over 3	The contract has not
Heavy Equipment Co., Ltd.			years	been completed
Harbin Electric Power	Holtec International	37,882,218.20	1-2 years	The contract has not
Equipment Co., Ltd.				been completed
Harbin Electric Power	Curtiss-Wright Electro	33,464,282.39	Over 3 years	The contract has not
Equipment Co., Ltd.				been completed
Harbin Electric Machinery Co.,	Zhongshui Northeast Survey	29,819,881.35	1-2 years	The contract has not
Ltd.	and Design Research Co.,			been completed
	Ltd.			

VI. NOTES TO KEY ITEMS IN CONSOLIDATED FINANCIAL STATEMENTS (CONTINUED)

(IV) Prepayments (Continued)

1. Listed by aging (Continued)

Creditor Name	Debtor Name	Closing balance	Aging	Unliquidated Reason
Harbin Steam Turbine Works Co., Ltd.	Greenwell Energy Research	25,379,772.48	Over 3 years	The contract has not been completed
Harbin Electric Machinery Co., Ltd.	Zhejiang Huadong Mechanical & Electrical Engineering Co., Ltd.	22,505,407.50	1-2 years	The contract has not been completed
Harbin Electric Power Equipment Co., Ltd.	Mitsubishi Heavy Industries, Ltd.	22,157,339.75	1-2 years	The contract has not been completed
Harbin Electric International Engineering Co., Ltd.	Henan First Thermal Power Construction Company	16,130,218.05	Over 3 years	The contract has not been completed
Harbin Boiler Factory Co., Ltd.	Henan Jiuye Construction Co., Ltd.	15,745,666.00	1-2 years	The contract has not been completed
Harbin Electric Machinery Co., Ltd.	Heilongjiang Construction Installation Group Co., Ltd.	15,655,131.62	1-2 years;2-3 years	The contract has not been completed
Harbin Electric International Engineering Co., Ltd.	Zhejiang Feida Environmental Protection Technology Co., Ltd.	13,560,000.00	1-2 years	The contract has not been completed
Harbin Boiler Factory Co., Ltd.	Zhejiang Guanghan Environmental Protection Technology Co., Ltd.	12,620,000.00	1-2 years	The contract has not been completed
Harbin Electric Power Equipment Co., Ltd.	Ultra Electronics Nuclear SE Sensors & Process Instrumentation	12,447,638.56	1-2 years	The contract has not been completed
Harbin Steam Turbine Works Co., Ltd.	Mitsubishi Heavy Industries, Ltd.	12,256,742.40	Over 3 years	The contract has not been completed
Harbin Electric International Engineering Co., Ltd.	Shanghai Kasby Pump Co., Ltd.	11,022,500.00	2-3 years	The contract has not been completed
Harbin Electric Machinery Co., Ltd.	Nanrui Group Co., Ltd.	15,830,374.24	1-2 years	The contract has not been completed
Harbin Boiler Factory Co., Ltd.	Jiangsu Meikailong Steel Industry Co., Ltd.	10,288,816.50	1-2 years	The contract has not been completed
Harbin Boiler Factory Co., Ltd.	Hong Kong Yuhai Company Limited	9,094,774.74	1-2 years	The contract has not been completed

(In addition to the special note, the unit of amount is CNY)

VI. NOTES TO KEY ITEMS IN CONSOLIDATED FINANCIAL STATEMENTS (CONTINUED)

(IV) Prepayments (Continued)

1. Listed by aging (Continued)

Creditor Name	Debtor Name	Closing balance	Aging	Unliquidated Reason
Harbin Electric International	Hubei Electric Power	9,060,365.55	1–2 years	The contract has not
Engineering Co., Ltd.	Construction First			been completed
	Engineering Co., Ltd.			
Harbin Electric Group (QHD)	Vallourec Heat Exchanger	9,009,949.79	Over 3 years	The contract has not
Heavy Equipment Co., Ltd.	Tubes			been completed
Harbin Boiler Factory Co., Ltd.	Qingdao Sanlian Metal	8,759,856.00	2-3 years	The contract has not
	Structure Co., Ltd.			been completed
Harbin Electric Power	Zhongjing Dongyuan Import	8,683,200.00	1-2 years	The contract has not
Equipment Co., Ltd.	and Export Co., Ltd.			been completed
Harbin Electric Group (QHD)	Waluruike nuclear pipe	8,259,256.20	1-2 years	The contract has not
Heavy Equipment Co., Ltd.	(Guangzhou) Co., Ltd.			been completed
Harbin Boiler Factory Co., Ltd.	Dalian Beisite Environmental	7,263,000.01	1-2 years	The contract has not
	Engineering Equipment			been completed
	Co., Ltd.			
Harbin Electric International	China Electric Equipment	7,250,000.00	Over 3 years	The contract has not
Engineering Co., Ltd.	Corporation			been completed
Harbin Boiler Factory Co., Ltd.	Harbin Yutian Steel Pipe	6,891,680.00	2-3 years	The contract has not
	Manufacturing Co., Ltd.			been completed
Harbin Boiler Factory Co., Ltd.	GOLD TRIPOD ZHENLONG	6,826,178.89	1-2 years	The contract has not
	(HONGKONG) LIMITED			been completed
Harbin Electric International	Zhenjiang People's Electric	6,725,154.00	Over 3 years	The contract has not
Engineering Co., Ltd.	Appliance Factory			been completed
Harbin Electric International	Harbin Electric Group Acheng	6,476,299.05	2-3 years;over 3	The contract has not
Engineering Co., Ltd.	Relay Co., Ltd.		years	been completed
Harbin Electric International	Shanghai Zhongfen New	6,434,000.00	1-2 years	The contract has not
Engineering Co., Ltd.	Energy Investment Co., Ltd.			been completed
Harbin Electric Power	Forge Monchieri	6,343,860.32	1-2 years;2-3	The contract has not
Equipment Co., Ltd.			years	been completed
Harbin Boiler Factory Co., Ltd.	Huadian Heavy Industry	6,321,600.00	1-2 years	The contract has not
	Machinery Co., Ltd.			been completed

VI. NOTES TO KEY ITEMS IN CONSOLIDATED FINANCIAL STATEMENTS (CONTINUED)

(IV) Prepayments (Continued)

1. Listed by aging (Continued)

Creditor Name	Debtor Name	Closing balance	Aging	Unliquidated Reason
Harbin Electric International	China Electric Power	5,947,500.00	1-2 years;2-3	The contract has not
Engineering Co., Ltd.	Engineering Consulting		years	been completed
	Group Zhongnan Electric			
	Power Design Institute			
Harbin Steam Turbine Works	French TPMa company	5,499,952.80	Over 3 years	The contract has not
Co., Ltd.				been completed
Harbin Boiler Factory Co., Ltd.	Jiangmen Boying Welding	5,400,000.00	1-2 years	The contract has not
	Engineering Co., Ltd.			been completed
Harbin Electric International	Wuhu Shipyard	4,813,328.00	Over 3 years	The contract has not
Engineering Co., Ltd.				been completed
Harbin Electric International	Leeson International (Hong	4,739,047.92	1-2 years;2-3	The contract has not
Engineering Co., Ltd.	Kong) Co., Ltd.		years;over 3	been completed
			years	
Total		790,484,495.33		

(V) Other receivables

Item	Closing balance	Opening balance
Interest receivable	1,378,322.24	3,277,397.20
Dividend receivable	28,606,172.42	144,453.39
Other receivables	1,240,174,808.83	953,565,790.29
Total	1,270,159,303.49	956,987,640.88

(In addition to the special note, the unit of amount is CNY)

VI. NOTES TO KEY ITEMS IN CONSOLIDATED FINANCIAL STATEMENTS (CONTINUED)

(V) Other receivables (Continued)

- 1. Details of Interest receivable
 - (1) Classification of Interest receivable

Item	Closing balance	Opening balance
Term deposits	197,637.31	2,096,712.27
Bond investment	1,180,684.93	1,180,684.93
Total	1,378,322.24	3,277,397.20

2. Details of Dividend receivable

Investee	Closing balance	Opening balance
Harbin East Force Real Estate Development Co., Ltd	144,453.39	144,453.39
Harbin Xin Run Embellish Precision Casting		
Industry Co., Ltd	38,388.88	
General Electric-Ha Power Energy Service		
(Qinhuangdao) Co., Ltd.	28,423,330.15	
Total	28,606,172.42	144,453.39

VI. NOTES TO KEY ITEMS IN CONSOLIDATED FINANCIAL STATEMENTS (CONTINUED)

(V) Other receivables (Continued)

3. Details of other receivables

			Closing balance					Opening balance		
	Carrying an	nount	Bad debt pro	vision		Carrying am	iount	Bad debt pro	vision	
Туре	Amount	proportion	Amount	proportion	Book value	Amount	proportion	Amount	proportion	Book value
		(%)		(%)			(%)		(%)	
Other receivables with										
individual										
significance and										
individually accruing										
bad debt provision	786,652,979.71	52.43	24,510,676.92	3.12	762,142,302.79	553,432,092.48	45.78	24,513,082.20	4.43	528,919,010.28
Other receivables										
accruing provision										
for bad debts										
based on credit										
risk characteristics										
portfolio	295,444,167.53	19.69	218,020,020.29	73.79	77,424,147.24	260,950,334.75	21.58	204,569,695.20	78.39	56,380,639.55
Other receivables										
without individual										
significance but										
individually accruing										
bad debt provision	418,351,864.20	27.88	17,743,505.40	4.24	400,608,358.80	394,585,307.53	32.64	26,319,167.07	6.67	368,266,140.46
Total	1,500,449,011.44		260,274,202.61		1,240,174,808.83	1,208,967,734.76	1	255,401,944.47	1	953,565,790.29

(In addition to the special note, the unit of amount is CNY)

VI. NOTES TO KEY ITEMS IN CONSOLIDATED FINANCIAL STATEMENTS (CONTINUED)

(V) Other receivables (Continued)

- 3. Details of other receivables (Continued)
 - (1) Other receivables with individual significance and individually accruing bad debt provision

	Closing balance				
	Accounts	Bad debt			
Debtor	receivable	provision	Percentage <i>(%)</i>	Reason	
Harbin Electric Group Co., Ltd.	162,095,125.59			Related parties don't accrue	
Harbin Hadian Industrial Development Corporation	20,000,000.00			Related parties don't accrue	
Harbin Electric Machinery Industry Electromechanical Industry Company	10,515,676.92	10,515,676.92	100.00	It cannot be recovered	
Ecuador Power Transmission and Transformation Corporation TransElectric	99,914,573.35			Advance Ecuadorian hydropower owners on- site costs	
Ecuador's state-owned power holding company	65,006,872.04			Advance Ecuadorian hydropower owners on- site costs	
China Water Resources and Hydropower Engineering No. 8 Engineering Co., Ltd.	33,987,149.29			Advance project funds	
Jilin Province Power Transmission and Transformation Engineering Company	29,328,435.35			Advance project funds	
LID ENERGY HOLDINGS LTD	25,942,841.57			Suma project guarantee deposit	
National Power Parks Management Company (pvt.) Limited	25,715,220.83			Advance Pakistani Bailukai project owner's customs clearance fee	
China Water Resources and Hydropower Engineering Bureau 8 Installation Branch	15,348,947.92			Advance project funds	
Pakistan Federal Government Tax Office	14,944,959.01			Pakistan Bailukai project owners withhold income tax	
China Energy Construction Group Northeast Electric Power					

VI. NOTES TO KEY ITEMS IN CONSOLIDATED FINANCIAL STATEMENTS (CONTINUED)

(V) Other receivables (Continued)

- 3. Details of other receivables (Continued)
 - (2) Other receivables accruing provision for bad debts based on credit risk characteristics portfolio

Other receivables accruing bad debt provision by applying aging analysis:

		Closing balance			Opening balance		
	Other	Bad debt		Other	Bad debt		
Age	receivables	provision	Proportion	receivables	provision	Proportion	
			(%)			(%)	
Within one year	63,476,369.59	3,670,209.91	5.78	49,738,479.97	2,486,866.91	5.00	
One to two years	5,856,051.88	1,464,012.97	25.00	2,392,280.13	595,243.75	24.88	
Two to three years	544,508.39	272,254.20	50.00	104,718.50	52,359.25	50.00	
Three to four years	49,888,513.58	39,910,810.87	80.00	23,298,484.26	18,638,787.41	80.00	
Four to five years	14,879,958.77	11,903,967.02	80.00	13,099,670.06	10,479,736.05	80.00	
Over five years	160,798,765.32	160,798,765.32	100.00	172,316,701.83	172,316,701.83	100.00	
Total	295,444,167.53	218,020,020.29		260,950,334.75	204,569,695.20		

Note: At the end of the period, the balance between the 3rd and 4th year of the account balance are not correlated with the balance of the previous balance. The main reason is that the partial long-age advance payment was reclassified to other receivables.

VI. NOTES TO KEY ITEMS IN CONSOLIDATED FINANCIAL STATEMENTS (CONTINUED)

(V) Other receivables (Continued)

- 3. Details of other receivables (Continued)
 - (3) Other receivables with individual insignificance but individually accruing bad debt:

	Closing balance					
Amount	Bad debt provision	Proportion	Reason			

Other receivables (By company)

VI. NOTES TO KEY ITEMS IN CONSOLIDATED FINANCIAL STATEMENTS (CONTINUED)

(V) Other receivables (Continued)

- 3. Details of other receivables (Continued)
 - (4) Bad debt provision situation of withdrawing, turn back or recovery

The bad debt provision of this year is CNY35,145,712.61, turn back and recover bad debts of CNY30,381,739.20.

(5) The top five other receivables by year-end balance of arrears

		Closing			Bad debt provision
Debtor	Nature	balance	Aging	Proportion	Closing balance
CELECT	advance project	164,921,445.39	1 year; 1–2 years	10.99	
	funds				
Harbin Electric Group Co., Ltd.	current account	162,095,125.59	2–3 years	10.80	
Dubai Haxiang Project	advance project	62,883,282.59	1 year; 2–3 years	4.19	
Investment Company	funds				
National Energy Agency	National special	59,076,370.11	1 year; 1-2 years;	3.94	
	research and		2-3 years		
	development				
	project costs				
	allocation				
China Water Resources and	advance project	33,987,149.29	1 year	2.27	
Hydropower Engineering	funds				
No.8 Engineering Co., Ltd.					
Total	1	482,963,372.97		32.19	

VI. NOTES TO KEY ITEMS IN CONSOLIDATED FINANCIAL STATEMENTS (CONTINUED)

(VI) Inventories

1. Classification of inventory

	Closing balance		Opening balance			
		Inventory impairment			Inventory impairment	
Item	Book balance	provision	Book value	Book balance	provision	Book value
Raw materials	3,437,551,118.48	225,293,739.00	3,212,257,379.48	3,727,697,142.78	247,411,966.28	3,480,285,176.50
Goods in process	7,061,775,611.69	247,641,332.74	6,814,134,278.95	8,463,181,236.95	293,228,903.93	8,169,952,333.02
Finished Goods	401,273,724.46	56,687,825.48	344,585,898.98	515,370,202.24	88,636,888.47	426,733,313.77
Turnover materials						
(packages, low-value						
consumables, etc.)	19,677,509.81		19,677,509.81	15,283,495.99	23,010.35	15,260,485.64
Contract performance						
cost	56,460,746.28		56,460,746.28			
Goods sold	7,796,497.75		7,796,497.75	7,438,035.50		7,438,035.50
Total	10,984,535,208.47	529,622,897.22	10,454,912,311.25	12,728,970,113.46	629,300,769.03	12,099,669,344.43

Note:

- 1. At the end of the accounting period, the company has performed an impairment test on the inventory that shows signs of impairment, and has accrued provisions for falling inventory prices in accordance with the requirements of the accounting standards.
- 2. At the end of December 31, 2018, Provision for inventory impairment was CNY529,622,897.22, which represented 4.82% of the original inventory value of CNY10,984,535,208.47.

VI. NOTES TO KEY ITEMS IN CONSOLIDATED FINANCIAL STATEMENTS (CONTINUED)

(VI) Inventories (Continued)

		Increase	1		Decrease)	
Item	Opening balance	Provision	Others	Turn Back	Resell	Others	Closing balance
Raw materials	247,411,966.28	62,578,655.44		1,678,630.00	83,018,252.72		225,293,739.00
Goods in process	293,228,903.93	80,107,047.89			118,915,719.08		254,420,232.74
Finished Goods	88,636,888.47	37,254,485.22			75,982,448.21		49,908,925.48
Turnover materials							
(packages, low-value							
consumables, etc.)	23,010.35	1,672,924.13			1,695,934.48		-
Total	629,300,769.03	181,613,112.68		1,678,630.00	279,612,354.49		529,622,897.22

2. Provision for inventory impairment

Reason for provision for inventory impairment: At the end of the accounting period, if the inventory shows signs of impairment, the company will conduct an impairment test on the inventory and make provision for falling prices based on the amount of the inventory's book value exceeding its realizable value;

Reasons for the reversal of inventory depreciation reserve: When the factors affecting inventory depreciation have disappeared and the value of inventory has rebounded, it will be transferred back within the original provision for impairment;

Reasons for the write-off of inventory depreciation provision: refer to the derecognition of the provision for depreciation provision, while at the same time carrying forward the provision for impairment.

VI. NOTES TO KEY ITEMS IN CONSOLIDATED FINANCIAL STATEMENTS (CONTINUED)

(VII) Contractual assets and contractual liabilities

1. Details of contractual assets and contractual liabilities

	Contractual assets
Opening balance	8,042,694,649.96
Increase	8,979,557,673.69
Converted in to accounts receivable in this period	7,340,262,717.42
Closing balance	9,681,989,606.23
Contract asset impairment provision	1,448,532,356.45
Net closing balance	8,233,457,249.78
Including: listed as contract assets	8,233,457,249.78
listed as other non-current assets	

	Contractual liabilities
Opening balance	19,588,274,771.42
Increase	11,459,274,863.15
Interest adjustment	
The income confirmed in the current period includes the income in the balance at	
the beginning of the year.	16,450,829,247.45
Closing balance	14,596,720,387.12
Including: listed as contractual liabilities	14,596,720,387.12
listed as other non-current liabilities	

2. Provision for impairment of assets in the current period

			Resale/	
Item	Accrual	Turn back	Write off F	leasons
Contractual assets	478,534,302.39	1,050,000.00	259,997,054.36 E	xpected credit risk
Total	478,534,302.39	1,050,000.00	259,997,054.36	

VI. NOTES TO KEY ITEMS IN CONSOLIDATED FINANCIAL STATEMENTS (CONTINUED)

(VIII) Current portion of non-current assets

Item	Closing balance	Opening balance
Long-term receivables due within one year		
Available-for-sale financial assets due within one year		
Held-to-maturity investments due within one year		
Debt investment due within one year	49,955,000.00	
Other debt investments due within one year		
Others		
Total	49,955,000.00	

Note: The debt investment due within one year is the 2016 book-entry interest-bearing (three-phase) government bond, and the fair value at the end of the period is CNY49,955,000.00

(IX) Other current assets

Item	Closing balance	Opening balance
Bank financial products		2,538,636,621.75
Entrust loans	190,000,000.00	200,000,000.00
Deductible input tax and prepay VAT	591,645,718.79	270,993,438.53
Others		
Total	781,645,718.79	3,009,630,060.28

(In addition to the special note, the unit of amount is CNY)

VI. NOTES TO KEY ITEMS IN CONSOLIDATED FINANCIAL STATEMENTS (CONTINUED)

(X) Loans and advances issued

1. Loans and advance distributed by individual and business

Item	Closing balance	Opening balance
Individual loan and advance		
- credit card		
 housing-mortgage 		
- others		
Business loan and advance		497,038.49
– Ioan		
– discount		497,038.49
- others		
Total loan and advance		497,038.49
Less: Loans impairment reserve		4,970.38
Including: individual provision amount		
Combination provision		4,970.38
Book value of loans and advance		492,068.11

2. Loans and advance distributed by industry

Industry	Closing balance	Proportion (%)	Opening balance	Proportion (%)
Farming and animal husbandry and				
fishery				
Mining industry				
Realty business				
Construction industry				
Finance and insurance industry				
Other industries			497,038.49	100.00
Total loan and advance			497,038.49	100.00
Less: Loans impairment reserve			4,970.38	1.00
Including: individual provision				
Combination provision			4,970.38	1.00
Book value of loans and advance			492,068.11	

VI. NOTES TO KEY ITEMS IN CONSOLIDATED FINANCIAL STATEMENTS (CONTINUED)

(X) Loans and advances issued (Continued)

3. Loan and advance distributed by area

Area	Closing balance	Proportion	Opening balance	Proportion
		(%)		(%)
South China				
North China				
Other China			497,038.49	100.00
Total loan and advance			497,038.49	100.00
Less: loan impairment reserves			4,970.38	1.00
Including: individual provision				
Combination provision			4,970.38	1.00
Book value of loan and advance			492,068.11	

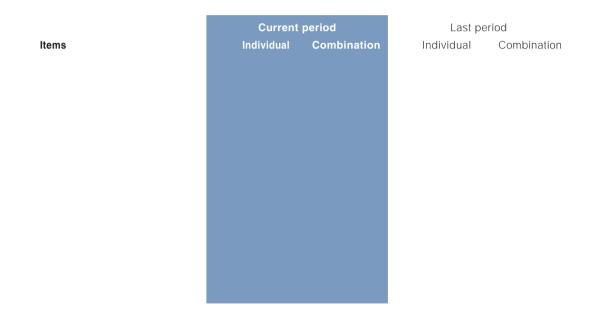
4. Loan and advance distributed by guarantee

Item	Closing balance	Opening balance
Credit Ioan		497,038.49
Guarantee loan		
Collateral loan		
Among: mortgage loans		
Pledge loan		
Total loan and advance		497,038.49
Less: loan impairment reserves		4,970.38
Among: individual provision		
Combination provision		4,970.38
Book value of loan and advance		492,068.11

VI. NOTES TO KEY ITEMS IN CONSOLIDATED FINANCIAL STATEMENTS (CONTINUED)

(X) Loans and advances issued (Continued)

5. Loan loss reserves



VI. NOTES TO KEY ITEMS IN CONSOLIDATED FINANCIAL STATEMENTS (CONTINUED)

(XI) Other debt investment

1. Details of other debt investment

	Closing balance		Opening balance			
	Inventory			Inventory		
	impairment				impairment	
Item	Book balance	provision	Book value	Book balance	provision	Book value
National debt				49,300,000.00		49,300,000.00
Total				49,300,000.00		49,300,000.00

2. Details of debt instrument

Item	Date of purchase	Expiry date	Cost of purchase	Closing fair value	Changes in fair value	Current interest
2016 bookkeeping interest-rate bearing (three issues)						
government bonds	2016-1-27	2019-1-28	50,000,000.00	49,955,000.00	-45,000.00	1,180,684.93
Total			50,000,000.00	49,955,000.00	-45,000.00	1,180,684.93

Note 1: On January 27, 2016, the Ministry of Finance issued the 2016 bookkeeping-type interest-bearing (three-phase) government bonds. The coupon rate is 2.55% per annum. Interest is calculated on January 28, 2016. The maturity date is January 28, 2019. The interest payment date is January 28 of each year. The principal is repaid on January 28, 2019 and the last interest is paid. The current balance has been reclassified to non-current assets due within one year.

VI. NOTES TO KEY ITEMS IN CONSOLIDATED FINANCIAL STATEMENTS (CONTINUED)

(XII) Long term receivables

	Closing balance		Opening balance				
		Bad debt			Bad debt		
Item	Book balance	provision	Book value	Book balance	provision	Book value	
Financing lease payment	3,358,126.45		3,358,126.45	2,831,982.28		2,831,982.28	
Among: unrealized							
financing income	275,946.69		275,946.69	233,855.62		233,855.62	
Instalment for							
sale goods							
Instalment for offer							
labor service							
Others							
Total	3,358,126.45		3,358,126.45	2,831,982.28		2,831,982.28	

VI. NOTES TO KEY ITEMS IN CONSOLIDATED FINANCIAL STATEMENTS (CONTINUED)

(XIII) Long-term equity investments

				Change	s in the current	period					
vestee	Opening balance	Increase	Decrease	Under the equity method to confirm the investment profit and loss	Other comprehensive income adjustment	Other equity changes	Declaration of cash dividends or profits	Others	Closing balance	Provision for impairment loss	Impairment provision at the end of the year
Investment in											
subsidiaries											
Shenzhen Harbin											
Power Huihua											
Trading Company											
Limited	3,000,000.00								3,000,000.00		3,000,000.00
Subtotal	3,000,000.00								3,000,000.00		3,000,000.00
Associates											
General Electric											
- Harbin Power											
Services											
(Qinhuangdao)											
Company	135,003,849.87			30,101,873.68			45,342,884.15		119,762,839.40		
Huludao Binhai											
Hydro Power											
Company Limited	51,265,399.11								51,265,399.11		10,223,752.07
Harbin HE Liling											
Hydropower											
Equipment New											
Technology											
Development Co.,											
Ltd.	6,570,491.74			233,304.71					6,803,796.45		
Harbin Huitong											
Power Engineering				1 000 007 0 .			0.000 500 07		0 550 407 00		
Company Limited	5,823,729.61			3,020,037.04			2,293,598.96		6,550,167.69		
Heilongjiang Harbin											
Hydropower Development	3,850,222.15		3,920,930.55	70,708.40							
Company Limited	1,638,475.76		3,720,730.33	406,724.47			30,000.00		2,015,200.23		
Harbin Ruifeng New	1,030,473.70			400,724.47			30,000.00		2,013,200.23		
Energy Co., Ltd.		6,000,000.00							6,000,000.00		
Subtotal	204,152,168.24	6,000,000.00	3,920,930.55	33,832,648.30			47,666,483.11		192,397,402.88		10,223,752.07

(In addition to the special note, the unit of amount is CNY)

VI. NOTES TO KEY ITEMS IN CONSOLIDATED FINANCIAL STATEMENTS (CONTINUED)

(XIV) Other equity instruments investments

1. Details of other equity instruments

Item	Closing balance	Opening balance
Huaneng International Power Co., Ltd. (note)	563,358,772.26	
China United Heavy Gas Turbine Technology Co., Ltd.	114,000,000.00	12,000,000.00
Jiangsu Fenghai New Energy Desalination Water Co., Ltd.	30,000,000.00	15,000,000.00
Heilongjiang Xintian Hadian New Energy Investment		
Co., Ltd.	2,000,000.00	2,000,000.00
Beijing Full 3D Power Engineering Co., Ltd.	400,000.00	400,000.00
Harbin Xinrun Industrial Co., Ltd.	695,000.00	695,000.00
Beijing Huaqing Gas Turbine and Gasification Combined		
Cycle Engineering Technology Co., Ltd.	5,500,000.00	5,500,000.00
Harbin Power Equipment Logistics Co., Ltd.	1,000,000.00	1,000,000.00
Total	716,953,772.26	36,595,000.00

Note: According to the resolution of the 14th meeting of the 8th Board of Directors of Harbin Electric, Harbin Electric participated in the non-public offering of Huaneng Power International Co., Ltd., holding 76,335,877.00 shares, accounting for 0.49% of Huaneng International's equity.

VI. NOTES TO KEY ITEMS IN CONSOLIDATED FINANCIAL STATEMENTS (CONTINUED)

(XV) Investment property

1. Investment properties measured by cost

Ite	m	Housing and buildings	Total
1.	Original carrying value		
	(1) Opening balance	297,731,265.23	297,731,265.23
	(2) Increase in the period	11,865,249.33	11,865,249.33
	- acquired	7,546,012.79	7,546,012.79
	 inventory/fixed assets/transfer from construction in 		
	progress	4,319,236.54	4,319,236.54
	(3) Decrease in the period		
	– Disposal		
	– Transfer		
	(4) closing balance	309,596,514.56	309,596,514.56
2.	Accumulated depreciation and accumulated amortisation		
	(1) Opening balance	66,944,542.45	66,944,542.45
	(2) Increase in the period	9,478,716.26	9,478,716.26
	Provision or amortization	9,338,773.00	9,338,773.00
	 inventory/fixed assets/transfer from construction in 		
	progress	139,943.26	139,943.26
	- other increase		
	(3) Decrease in the period		
	– Disposal		
	- Transfer		
	(4) Closing balance	76,423,258.71	76,423,258.71
3.	Provision for impairment		
	(1) Opening balance		
	(2) Increase in the period		
	(3) Decrease in the period		
	(4) Closing balance		
4.	Carrying Value		
	(1) Carrying value at the end of the period	233,173,255.85	233,173,255.85
	(2) Carrying value in the beginning of the year	230,786,722.78	230,786,722.78

(In addition to the special note, the unit of amount is CNY)

VI. NOTES TO KEY ITEMS IN CONSOLIDATED FINANCIAL STATEMENTS (CONTINUED)

(XV) Investment property (Continued)

2. Investment real estate by the region and the years are as follows:

Item	Closing balance	Opening balance
In China	121,364,993.17	138,538,405.66
Medium-term (10 to 50 years)	121,364,993.17	138,538,405.66
Short-term (10 years)		
In Dubai	111,808,262.68	92,248,317.12
Medium-term (10 to 50 years)	111,808,262.68	92,248,317.12
Short-term (10 years)		
Total	233,173,255.85	230,786,722.78

(XVI) Fixed assets

1. Fixed assets and fixed assets cleanup

Item	Closing balance	Opening balance
Fixed assets	5,868,709,208.85	5,960,718,217.02
Fixed assets cleanup	205.14	201,003.47
Total	5,868,709,413.99	5,960,919,220.49

VI. NOTES TO KEY ITEMS IN CONSOLIDATED FINANCIAL STATEMENTS (CONTINUED)

(XVI) Fixed assets (Continued)

2. Details of fixed assets

Iter	m	Housing and buildings	Machinery and equipment	Motor vehicles	Electronic equipment	Office facilities	Others	Total
1.	Original carrying value							
	(1) Opening balance	4,534,069,928.59	7,636,725,613.13	381,045,726.78	591,310,339.72	283,259,590.94	9,361,706.93	13,435,772,906.09
	(2) Increase in the period	111,120,262.64	422,251,729.45	6,687,731.60	35,360,460.75	34,630,441.61		610,050,626.05
	 acquired transfer from construction 	550.00	55,144,602.12	3,608,462.99	7,345,270.46	9,274,589.55		75,373,475.12
	in progress or							
	other else	111,119,712.64	367,107,127.33	2,632,541.77	22,936,060.70	25,355,852.06		529,151,294.50
	 transfer from developmen expenditures 	t						
	 transfer from R&D expenditures 							
	- business combination			11/ 70/ 01	5 070 400 50			F F0F 0F(/0
	- others	-	-	446,726.84	5,079,129.59	-		5,525,856.43
	(3) Decrease in the period	5,987,455.67	115,148,672.67	11,289,126.63	20,498,976.30	17,938,705.64		170,862,936.91
	 disposal or retired 	1,668,219.13	115,148,672.67	11,289,126.63	20,498,976.30	17,881,074.61		166,486,069.34
	Roll out	4,319,236.54						4,319,236.54
	Other decrease					57,631.03		57,631.03
	(4) Closing balance	4,639,202,735.56	7,943,828,669.91	376,444,331.75	606,171,824.17	299,951,326.91	9,361,706.93	13,874,960,595.23
2.	Accumulated depreciation							-
	(1) Opening balance	1,417,499,822.57	5,028,958,955.08	316,405,948.69	458,081,554.78	198,388,315.43	7,199,137.47	7,426,533,734.02
	(2) Increase in the period	142,974,309.44	457,182,773.67	19,576,032.61	46,659,406.30	25,030,506.81	8,953.92	691,431,982.75
	– provision – others	142,974,309.44	457,182,773.67	19,576,032.61	46,659,406.30	25,030,506.81	8,953.92	691,431,982.75
	(3) Decrease in the period	1,593,076.45	111,093,004.70	10,260,034.31	19,868,361.84	17,342,800.58		160,157,277.88
	- disposal or retired	1,453,133.19	111,093,004.70	10,260,034.31	19,868,361.84	17,342,800.58		160,017,334.62
	– roll out Others	139,943.26						139,943.26
3.	(4) Closing balance Provision for impairment	1,558,881,055.56	5,375,048,724.05	325,721,946.99	484,872,599.24	206,076,021.66	7,208,091.39	7,957,808,438.89
	(1) Opening balance	11,369,595.89	35,976,097.29	1,172,424.50	2,837.37			48,520,955.05
	 (2) Increase in the period provision construction in progress 				1,897,670.88			1,897,670.88
	– others				1,897,670.88			1,897,670.88
	(3) Decrease in the period		1,973,305.50	2,372.94				1,975,678.44
	- disposal or retired		75,634.62	2,372.94				78,007.56
	- others		1,897,670.88					1,897,670.88
	(4) Closing balance	11,369,595.89	34,002,791.79	1,170,051.56	1,900,508.25			48,442,947.49
4.	Carrying value Carrying value at the end of							
	 the year Carrying value in the 	3,068,952,084.11	2,534,777,154.07	49,552,333.20	119,398,716.68	93,875,305.25	2,153,615.54	5,868,709,208.85
	(2) beginning of the year	3,105,200,510.13	2,571,790,560.76	63,467,353.59	133,225,947.57	84,871,275.51	2,162,569.46	5,960,718,217.02

(In addition to the special note, the unit of amount is CNY)

VI. NOTES TO KEY ITEMS IN CONSOLIDATED FINANCIAL STATEMENTS (CONTINUED)

(XVI) Fixed assets (Continued)

3. Fixed assets without property certificates

Part of land use rights and property ownership of the Company were dealt separately. The properties were not registered with property certificates.

4. Buildings according to the area and year of analysis is as follows:

Items	Closing balance	Opening balance
In China	2,969,773,193.36	3,004,776,277.22
Medium-term (10 to 50 years)	2,969,773,193.36	3,004,776,277.22
Short-term (10 years)		
In Dubai	99,178,890.75	100,424,232.91
Medium-term (10 to 50 years)	99,178,890.75	100,424,232.91
Short-term (10 years)		
Total	3,068,952,084.11	3,105,200,510.13

5. Fixed assets cleanup

Items	Closing balance	Opening balance
Equipment for disposal	205.14	201,003.47
Total	205.14	201,003.47

6. Other notes

For details of fixed assets that are subject to restrictions on ownership such as mortgages and pledges, see Note VI. (LXII) Assets with restricted ownership.

(XVII) Construction in process

1. Construction in progress and construction materials

Item	Closing balance	Opening balance
Construction in progress	657,712,233.72	860,049,881.44
Construction materials	6,374,759.13	3,719,461.29
Total	664,086,992.85	863,769,342.73

VI. NOTES TO KEY ITEMS IN CONSOLIDATED FINANCIAL STATEMENTS (CONTINUED)

(XVII) Construction in process (Continued)

2. Construction in progress

		Closing balance)	Opening balance			
	Remaining	Provision for		Remaining	Provision for		
Items	carrying amount	impairment	Carrying value	carrying amount	impairment	Carrying value	
Nuclear power capacity building	269,877,098.08		269,877,098.08	447,354,691.76		447,354,691.76	
Construction project	150,023,516.03		150,023,516.03	181,332,226.29		181,332,226.29	
Key Project Four Projects	69,953,800.02		69,953,800.02	40,912,277.76		40,912,277.76	
Major Special Project-Development of							
Alternative Materials for CAP 1400							
Shielded Electric Pump (Motor)						05 00/ 057 //	
Rotor Shaft	35,088,821.55		35,088,821.55	35,086,357.66		35,086,357.66	
General upgrading	23,599,353.83		23,599,353.83	18,113,041.24		18,113,041.24	
Information Construction of Jiangbei							
Scientific Research Base	20,509,921.48		20,509,921.48	2,551,577.19		2,551,577.19	
EPC project	19,946,322.14		19,946,322.14				
Nuclear power base project	13,709,276.81		13,709,276.81	13,445,465.12		13,445,465.12	
Industrial boiler company office							
building	8,197,929.75		8,197,929.75				
Equipment technical improvement							
measures and equipment update							
(No. 1813)	7,198,439.98		7,198,439.98	17,760,396.32		17,760,396.32	
FX-030 CAP1400 The relief valve							
experiment system (infrastructure)	6,484,453.74		6,484,453.74	5,214,776.45		5,214,776.45	
17-42302 two-feed automatic							
protection device	2,468,686.98		2,468,686.98				
Jiangbei Research Base Underground							
Garage, Reporting and Stopping							
Project	1,298,349.11		1,298,349.11	1,298,349.11		1,298,349.11	
PMS project management platform							
system upgrade	11,915.08		11,915.08	3,271,985.13		3,271,985.13	
4050 project				29,405,143.51		29,405,143.51	
Harbin International Beijing Branch							
renovation project				11,684,618.51		11,684,618.51	
ERP project				10,679,437.44		10,679,437.44	
813-16-1-1				8,401,709.40		8,401,709.40	
HQC-D15-2017-EQ006 CNC Gantry							
Milling Machine				2,051,282.07		2,051,282.07	
Canteen				1,173,273.26		1,173,273.26	
Desulfurization test bench				708,240.47		708,240.47	
Others	29,913,960.02	569,610.88	29,344,349.14	30,174,643.63	569,610.88	29,605,032.75	
T				0/0/40/00/00	E (0 (4 0 0 0	0/0.040.004	
Total	658,281,844.60	569,610.88	657,712,233.72	860,619,492.32	569,610.88	860,049,881.44	

VI. NOTES TO KEY ITEMS IN CONSOLIDATED FINANCIAL STATEMENTS (CONTINUED)

(XVII) Construction in process (Continued)

3. Significant changes in construction in progress

Project	Budget	Opening balance	Increase in the period	Amount transfer to fixed assets in the period	Other decreased amount in the period	Closing balance	Ratio of accumulated contribution to the construction to budget (%)	Construction process	Interest on the accumulative amount of the capitalization	Including: the amount of interest capitalization in the current period		Sources of funds
Nuclear power capacity building	913,800,000.00	447,354,691.76	47,442,244.09	220,539,564.66		274,257,371.19	93.83	95	65,136,494.28	20,622,944.28	3.56	State allocated 125.4 million yuan, self-raised 296.26 million yuan
Infrastructure project Key project four projects	457,000,000.00 183,400,000.00	181,332,226.29 40,912,277.76	34,914,756.09	31,308,710.26 5,873,233.83		150,023,516.03 69,953,800.02	42.88 89.14	42.88 89.14				Self-raised State allocated 146.7 million yuan, self-raised 36.7 million yuan
Major special project- CPA1400 shielded electric pump (motor) rotor shaft replacement material development	41,880,000.00	35,086,357.66	2,980,745.72	2,978,281.83		35,088,821.55	90.90	90.90				Self-raises
4050 project	40,500,000.00	29,405,143.51		29,405,143.51		-	72.61	100				Government funding
General upgrading	23,599,353.83			20,732,237.17		23,599,353.83	100	99				Self-raises
Equipment technical improvement measures and equipment update (No. 1813)	31,250,000.00	17,760,396.32	2,000,313.57	12,562,269.91		7,198,439.98	67.23	67.23				Self-raises
Nuclear power base project	768,000,000.00		263,811.69			13,709,276.81	2.15	2.15				Self-raises
Beijing branch decoration	14,589,100.58		2,200,081.42		13,496,248.93	-	95.17	100				Self-raises
ERP project	39,000,000.00		12,525,673.40	23,205,110.84		-	67.58	100				Self-raises
813-16-1-1	18,000,000.00	8,401,709.40	7 5 4 7 4 7	8,401,709.40		- 5.222.323.62	46.68	100				Self-raises
CAP1400 Safety Valve Experimental System	8,500,000.00	5,214,776.45	7,547.17			5,222,323.62	61.44	61.44				Self-raises
PMS project management platform system upgrade	4,210,000.00	3,271,985.13	806,254.70		4,066,324.75	11,915.08	96.87	96.87				Self-raises
Information Construction of Jiangbei Scientific Research Base	590,000,000.00	2,551,577.19	31,752,002.33	13,613,462.71	73,435.90	20,616,680.91	10.88	10.88				Self-raises
HQC-D15-2017-EQ006 CNC Gantry Milling Machine	2,400,000.00	2,051,282.07		2,051,282.07		-	85.47	100				Self-raises
Jiangbei Research Base Underground Garage, Reporting and Stopping Project		1,298,349.11				1,298,349.11						Self-raises
Canteen	16,850,000.00	1,173,273.26	1,863,021.70	3.036.294.96		_	80.99	100				Self-raises
Student Activity Center	35,000,000.00	83,773.59		33,697,130.25		1,124,694.94	99.49	99				Self-raises
Experimental Building HE- EQWS-JS2009007	36,942,110.28			27,697,157.78		-	74.97	100				Self-raises
EPC project			19,946,322.14			19,946,322.14	66.49	66.49				Self-raises
Others		30,799,110.51	118,169,288.04	93,661,254.32	19,076,164.84	36,230,979.39						
Total	3,224,920,564.69	860,619,492.32	363,525,821.20	529,151,294.50	36,712,174.42	658,281,844.60			65,136,494.28	20,622,944.28		

VI. NOTES TO KEY ITEMS IN CONSOLIDATED FINANCIAL STATEMENTS (CONTINUED)

(XVII) Construction in process (Continued)

4. Provision for impairment of construction in progress in the current period

Item	Opening balance	Increase	Decrease	Closing balance	Reason
item	Dalance	IIIcrease	Decrease	Dalalice	neason
Others	569,610.88			569,610.88	Idle and cannot be used
T	F (0 (1 0 0 0				
Total	569,610.88			569,610.88	

5. Construction materials

Items	Closing balance	Opening balance
Engineering machinery and equipment	6,374,759.13	3,719,461.29
Total	6,374,759.13	3,719,461.29

Non notontod

(In addition to the special note, the unit of amount is CNY)

VI. NOTES TO KEY ITEMS IN CONSOLIDATED FINANCIAL STATEMENTS (CONTINUED)

(XVIII) Intangible assets

				Non-patented			
Item	Software	Land use rights	Patent	technology	Franchise	Others	Tota
1. Original correing value							
 Original carrying value (1) opening balance 	61,115,654.00	732,718,657.25	22,223,425.59	221,535,036.33	323,861,418.15	5,558,308.09	1,367,012,499.41
(2) Increase in the period	21,927,254.15	102,110,001.20	22,223,723.37	6,566,100.60	26,014,915.99	369,706.02	54,877,976.76
- acquired	17,171,274.22			5,186,100.60	26,014,915.99	305,603.46	48,677,894.27
- internal research and							
development				1,380,000.00		64,102.56	1,444,102.56
- Transfer from others	4,755,979.93				18,758,496.16		23,514,476.04
(3) Decrease in the period			18,758,496.16				18,758,496.16
- disposal							
- others			18,758,496.16				18,758,496.16
(4) closing balance	83,042,908.15	732,718,657.25	3,464,929.43	228,101,136.93	368,634,830.30	5,928,014.11	1,421,890,476.17
2. accumulated amortization							
(1) opening balance	39,966,414.79	246,223,562.25	19,008,276.49	184,242,643.14	90,508,924.16	4,806,560.43	584,756,381.20
(2) Increase in the period	4,855,174.30	15,305,957.31	1,993.44	10,237,272.94	44,258,002.68	237,802.62	74,896,203.2
- Provision	4,855,174.30	15,305,957.31	1,993.44	10,237,272.94	28,700,662.19	237,802.62	59,338,862.80
- others					15,557,340.49		15,557,340.49
(3) Decrease in the period			15,557,340.49				15,557,340.4
- disposal			45 553 040 40				45 553 0.00 4
- others			15,557,340.49				15,557,340.4
(4) closing balance	44,821,589.09	261,529,519.56	3,452,929.44	194,479,916.08	134,766,926.84	5,044,363.05	644,095,244.0
3. Provision for impairment							
(1) opening balance	2,137,376.41			8,402,511.71		90,863.26	10,630,751.3
(2) Increase in the period							
 provision others 							
Others(3) Decrease in the period							
- disposal							
- others							
(4) closing balance	2,137,376.41			8,402,511.71		90,863.26	10,630,751.3
(1)Carrying value at the							
end of the period	36,083,942.65	471,189,137.69	11,999.99	25,218,709.14	233,867,903.46	792,787.80	767,164,480.7
(2) Carrying value in the							
beginning of the year	19,011,862.80	486,495,095.00	3,215,149.10	28,889,881.48	233,352,493.99	660,884.40	771,625,366.77

VI. NOTES TO KEY ITEMS IN CONSOLIDATED FINANCIAL STATEMENTS (CONTINUED)

(XIX) Development disbursements

		Increase		Decrease		
	-	Internal	Confirmed as intangible assets	Recorded into the profits and		
	Opening	development	Confirmed as	losses of the	Recognized	Closing
Item	balance	expenditure	intangible assets	current period	as fixed assets	balance
Key Specific Project-CAP1400 Research and manufacture of alternative materials for axis of						
covered electronic pump (machinery)	231,354,185.98	30,789,141.87		13,479,598.76		248,663,729.09
SAP Software Purchasing-Shanghai Today						
Information Technology Co., Ltd.		7,640,639.65				7,640,639.65
ERP Phase I Project Service Fee – Deloitte						
Management Consulting (Shanghai) Co., Ltd.		3,447,169.82				3,447,169.82
17–33002 Industrial Big Data Application						
Technology Application Technology Platform						
(Phase I)		2,334,905.67				2,334,905.67
17-12001 Semi-physical simulation test bench		2,205,128.21				2,205,128.21
National Engineering Laboratory of Industrial Big						
Data Application Technology and Construction						
Project of Multi-energy Complementary						
Simulation Laboratory	592,901.37	631,898.76				1,224,800.13
Human resources system project	1,039,614.59	-				1,039,614.59
Development of 282–180112019 narrow gap						
infinitely rotating TIG welding equipment						
(small 2G) and (Xinda 2G)		764,957.28				764,957.28
Development of petrochemical shut-off valves		1,260,155.56		715,543.50		544,612.06
Research on the Test and Evaluation System of						
Ultra-supercritical Main Steam Safety Valve						
Test and Evaluation Technology	418,341.03	102,372.13		102,372.13		418,341.03
Archives and electronic business document						
information platform construction project	68,119.66	103,060.35				171,180.01
Development of AP1000MSR safety valve	1,380,000.00	239,852.60	1,380,000.00	239,852.60		-
Heilongjiang Provincial Power Station Valve						
Engineering Technology Research Center	64,102.56	-	64,102.56			-
Capitalization expenditure – other	4,288,584.48	14,441,255.93	-	12,086,572.52	1,036,111.11	5,607,156.78
Total	239,205,849.67	63,960,537.83	1,444,102.56	26,623,939.51	1,036,111.11	274,062,234.32
	237,203,047.07	03,700,337.03	1,444,102.30	20,023,737.31	1,030,111.11	214,002,204.32

VI. NOTES TO KEY ITEMS IN CONSOLIDATED FINANCIAL STATEMENTS (CONTINUED)

(XX) Long-term deferred expenses

				Other	
	Opening	Increase	Amortised	decreased	Closing
Items	balance	in the period	in the period	amount	balance
Jiangbei office building					
decoration	28,352,487.66	12,849,505.90	13,032,049.77		28,169,943.79
Improvement of the rented					
fixed assets	1,341,072.28		232,014.00		1,109,058.28
Start-up fee	718,969.95		566,634.84		152,335.11
Rental fee		47,940.00	16,197.72		31,742.28
Total	30,412,529.89	12,897,445.90	13,846,896.33		29,463,079.46

(XXI) Deferred tax assets and deferred tax liabilities

1		1	4	4 -		1	- Handler - to - I
1.	Dererrea	income	ταχ	assets	not	yet	eliminated

	Closing balance		Opening	Opening balance		
	Deductible	Deferred	Deductible	Deferred		
	temporary	income	temporary	income		
Item	differences	tax assets	differences	tax assets		
Impairment of assets	2,524,558,462.32	402,681,885.24	2,288,839,814.82	355,361,036.47		
Changes in fair value of hedging						
instruments included in other						
comprehensive interests	45,000.00	11,250.00	700,000.00	175,000.00		
Estimate liabilities	506,767,962.00	76,015,194.31	433,726,050.43	65,058,907.57		
Dismission welfare	76,225,912.28	11,433,886.85	66,578,651.89	9,986,797.79		
Total	3,107,597,336.60	490,142,216.40	2,789,844,517.14	430,581,741.83		

2. Breakdown of unrecognized deferred income tax

Items	Closing balance	Opening balance
Deductible temporary difference	4,343,180,142.33	4,756,702,688.95
Deductible loss	1,560,246,340.60	1,848,661,159.85
Total	5,903,426,482.93	6,605,363,848.80

VI. NOTES TO KEY ITEMS IN CONSOLIDATED FINANCIAL STATEMENTS (CONTINUED)

(XXI) Deferred tax assets and deferred tax liabilities (Continued)

	Closing balance		Opening balance	
	Taxable	Deferred	Taxable	Deferred
	temporary	income	temporary	income
Item	differences	tax liabilities	differences	tax liabilities
Changes in fair value of available-				
for-sale financial assets included				
in other comprehensive interests			29,448,750.79	7,280,974.79
Total			29,448,750.79	7,280,974.79

3. Non-offsetting deferred income tax liabilities

(XXII) Short-term borrowings

1. Short-term liabilities shown as classification

Item	Closing balance	Opening balance
Pledged loan		
Mortgage loan	15,900,000.00	15,900,000.00
Guaranteed loan		330,000,000.00
Credit Ioan	1,557,008,534.19	2,737,668,542.78
Total	1,572,908,534.19	3,083,568,542.78

(XXIII) Placement from banks and other financial institutions

Item	Closing balance	Opening balance
Funds borrowed from the bank Funds borrowed from the non-bank financial institutions	300,000,000.00	
Total	300,000,000.00	

VI. NOTES TO KEY ITEMS IN CONSOLIDATED FINANCIAL STATEMENTS (CONTINUED)

(XXIV) Deposits and placements from other financial institutions

Item	Closing balance	Opening balance
Current deposit	1,537,676,986.58	632,131,884.34
Fixed time deposit	41,123,100.00	1,600,000.00
Call deposits	122,764,275.35	169,264,275.35
L/G(letter of guarantee)	252.36	31,590.00
Other deposits (including outward remittance,		
should be turned in to the remittance)		
Total	1,701,564,614.29	803,027,749.69

(XXV) Notes payable and accounts payable

Item	Closing balance	Opening balance
Notes payable	5,836,028,015.25	5,479,804,293.43
Accounts payable	13,215,819,754.05	14,051,708,904.60
Total	19,051,847,769.30	19,531,513,198.03

1. Notes payable

Туре	Closing balance	Opening balance
Bank acceptance	4,611,567,962.08	4,570,861,423.55
Business acceptance	1,224,460,053.17	908,942,869.88
Total	5,836,028,015.25	5,479,804,293.43

VI. NOTES TO KEY ITEMS IN CONSOLIDATED FINANCIAL STATEMENTS (CONTINUED)

(XXV) Notes payable and accounts payable (Continued)

- 2. Accounts payable
 - (1) Listed as accounts payable

Items	Closing balance	Opening balance
Within 1 year	10,003,805,732.84	11,359,184,726.32
1–2 years	1,811,999,790.23	1,328,277,162.52
2-3 years	597,497,973.67	586,962,812.92
Over 3 years	802,516,257.31	777,284,202.84
Total	13,215,819,754.05	14,051,708,904.60

(2) Significant accounts payable aging for more than a year

Item	Closing balance	Reason for outstanding or not paying back
China First Heavy Machinery Co., Ltd.	174,185,644.45	The contract has not been completed
Howden Hua Engineering Co., Ltd.	80,418,000.00	The contract has not been completed
INNOVIA CONSULTANTS LTD	78,410,400.00	The contract has not been completed
Hangzhou Boiler Group Co., Ltd.	48,482,399.98	The contract has not been completed
Beijing Electric Power Equipment Factory Co., Ltd.	40,319,161.93	The contract has not been completed
Hangzhou Boiler Group Co., Ltd.	29,068,515.76	The contract has not been completed
Henan Jiuye Construction Co., Ltd.	27,041,703.09	The contract has not been completed
Jiangsu Yinhuan Precision Steel Tube Co., Ltd.	24,419,617.44	The contract has not been completed
Nanjing Daji Iron Tower Manufacturing Co., Ltd.	24,395,779.34	The contract has not been completed
Zhejiang Bofan Power Equipment Co., Ltd.	21,235,319.12	The contract has not been completed
Shaanxi Diesel Heavy Industry Co., Ltd.	18,876,004.00	The contract has not been completed
Shanghai Westhouse High-tech Enterprise Development Co., Ltd.	18,403,689.00	The contract has not been completed
Zhenjiang Zhongnan Power Equipment Co., Ltd.	17,703,716.72	The contract has not been completed
Anhui Cable Group Co., Ltd. (formerly Anhui Group Electric Co., Ltd.)	15,785,023.20	The contract has not been completed
Zhongji Construction Heavy Industry Co., Ltd.	15,321,935.00	The contract has not been completed
Wuxi Tiancheng Heavy Steel Engineering Co., Ltd.	13,914,116.01	The contract has not been completed
Wuxi Xinxin Steel Structure Engineering Co., Ltd.	13,614,905.32	The contract has not been completed
Zhejiang Feida Environmental Protection Technology Co., Ltd.	13,608,497.80	The contract has not been completed

VI. NOTES TO KEY ITEMS IN CONSOLIDATED FINANCIAL STATEMENTS (CONTINUED)

(XXV) Notes payable and accounts payable (Continued)

- 2. Accounts payable (Continued)
 - (2) Significant accounts payable aging for more than a year (Continued)

		Reason for outstanding or
Item	Closing balance	not paying back
Consorcio Cointec-Nacymel	13,101,307.19	The contract has not been completed
Changzhou Xidian Transformer Co., Ltd.	12,832,605.00	The contract has not been completed
Jilin Province Power Transmission and	12,752,249.39	The contract has not been completed
Transformation Engineering Company		
Yili Hehua Heavy Industry (Anshan) Co., Ltd.	12,452,132.82	The contract has not been completed
Zhengzhou Dafang Heavy Industry Machinery Co.,	12,163,330.00	The contract has not been completed
Ltd.		
Wuxi Huashen Thermal Fluid Equipment Factory	12,059,783.28	The contract has not been completed
Co., Ltd.		
China National Petroleum and Natural Gas	11,200,270.71	The contract has not been completed
Construction Co., Ltd.		
Shanghai Electric Power Station Equipment Co.,	11,100,000.00	The contract has not been completed
Ltd.		
Shandong Taian Construction Engineering Group	11,004,997.44	The contract has not been completed
Co., Ltd.		
Shanghai Xinli Machine Factory Co., Ltd.	10,607,644.51	The contract has not been completed
Electricas De Medellin Ingenieria Y Servicios S.A.	10,117,113.18	The contract has not been completed
Total	804.595.861.68	

VI. NOTES TO KEY ITEMS IN CONSOLIDATED FINANCIAL STATEMENTS (CONTINUED)

(XXVI) Employee benefits payable

1. Listed salary payable

Items	Opening balance	Increase	Decrease	Closing balance
Short term compensation	280,737,082.11	2,325,357,908.92	2,357,695,024.49	248,399,966.54
Retirement benefit-Established				
Withdrawal and Deposit Scheme	-	405,083,233.59	405,083,233.59	
Termination benefits	38,978,832.05	55,483,336.30	46,655,747.10	47,806,421.25
Other benefits due within one year		-	-	
Others		20,328,382.77	20,328,032.77	350.00
Total	319,715,914.16	2,806,252,861.58	2,829,762,037.95	296,206,737.79

2. Short-term Remuneration

Iten	ı	Opening balance	Increase	Decrease	Closing balance
(1)	Salary, inducement, allowance,				
	and subsidies	91,949,227.59	1,667,980,232.96	1,712,380,224.27	47,549,236.28
(2)	Employee benefits fee	-	190,050,537.88	190,029,896.88	20,641.00
(3)	Social insurance fee	-2,268,071.29	147,601,619.72	147,890,417.75	-2,556,869.32
	Of which: medical insurance fee	-2,266,923.86	124,824,005.22	125,113,950.68	-2,556,869.32
	Work injury insurance fee	-1,147.43	13,915,845.95	13,914,698.52	-
	Maternity insurance fee	-	8,861,768.55	8,861,768.55	
	Others				
(4)	Housing provident fund	93,720.00	174,866,032.97	174,829,792.97	129,960.00
(5)	Staff Union fee and Staff training				
	cost	190,962,132.81	57,169,437.36	44,874,644.59	203,256,925.58
(6)	Short-term paid leave				
(7)	Short-term profit sharing plan				
(8)	Other short-term Remuneration	73.00	87,690,048.03	87,690,048.03	73.00
Tota	al	280,737,082.11	2,325,357,908.92	2,357,695,024.49	248,399,966.54

VI. NOTES TO KEY ITEMS IN CONSOLIDATED FINANCIAL STATEMENTS (CONTINUED)

(XXVI) Employee benefits payable (Continued)

3. Established Withdrawal and Deposit Scheme

Item	Opening balance	Increase	Decrease	Closing balance
Basic retirement Insurance		332,990,376.12	332,990,376.12	
Unemployment insurance fee		9,578,456.86	9,578,456.86	
Corporate annuity		62,514,400.61	62,514,400.61	
Total		405,083,233.59	405,083,233.59	

(XXVII) Taxes and surcharges payable

Item	Closing balance	Opening balance
VAT	310,087,172.65	140,541,678.44
Business tax	76,081.15	76,081.15
Enterprise income tax	2,123,722.13	38,661,221.39
Individual income tax	17,852,719.32	20,126,038.31
Urban maintenance and construction tax	21,559,872.23	18,096,722.54
Property Tax	3,015,942.09	2,747,772.58
Educational Surtax	15,414,905.66	12,926,156.31
Land use tax	1,869,130.30	2,354,056.33
Others	2,043,958.26	4,913,222.47
Total	374,043,503.79	240,442,949.52

VI. NOTES TO KEY ITEMS IN CONSOLIDATED FINANCIAL STATEMENTS (CONTINUED)

(XXVIII) Other payables

Item	Closing balance	Opening balance
Interest payable	5,447,152.31	125,099,549.75
Dividend payable	3,573,003.94	3,569,638.20
Other payables	273,191,841.18	277,646,983.05
Total	282,211,997.43	406,316,171.00

1. Interest payable

Item	Closing balance	Opening balance
Interest for long-term borrowings		
Interest of corporate bond		120,866,666.66
Interest payable of short-term borrowings	184,875.00	
Interest payable of deposits	5,262,277.31	4,232,883.09
Total	5,447,152.31	125,099,549.75

2. Dividends payable

Item	Closing balance	Opening balance
Common stock dividends	3,573,003.94	3,569,638.20
Total	3,573,003.94	3,569,638.20

VI. NOTES TO KEY ITEMS IN CONSOLIDATED FINANCIAL STATEMENTS (CONTINUED)

(XXVIII) Other payables (Continued)

2. Dividends payable (Continued)

Important dividends payable for more than one year:

			Reasons for not
Company name	Closing balance	Opening balance	paying over 1 year
Employee stock holding committee	2,767,274.60	2,767,274.60	Has not got yet
Harbin Development Zone Infrastructure	297,135.61	297,135.61	Has not got yet
Development Co., Ltd			
New Capital of Atlantis Peak	217,506.73	217,506.73	Has not got yet
Industry & Trade Co., Ltd			
Harbin Huanya Micro-arc Technology	150,471.74	150,471.74	Has not got yet
Co., Ltd			
H shares unclaimed dividends	95,893.91	90,621.70	Has not got yet
Total	3,528,282.59	3,523,010.38	-

3. Other payables

(1) Other payable shown as age

Items	Closing balance	Opening balance
Within one year	171,010,251.61	190,556,798.03
1-2 years	22,028,670.48	26,684,096.20
2-3 years	20,864,766.48	11,932,973.46
Over 3 years	59,288,152.61	48,473,115.36
Total	273,191,841.18	277,646,983.05

VI. NOTES TO KEY ITEMS IN CONSOLIDATED FINANCIAL STATEMENTS (CONTINUED)

(XXVIII) Other payables (Continued)

3. Other payables (Continued)

(2) Significant other payables aged over 1 year

Creditors	Amount owed	Age	Reasons for
Zouping Qixing Development Zone Thermal	8,700,000.00	2-3 years	Not settled yet
Power Co., Ltd.	0,,00,000,000	2 0 90010	iter conica jer
Harbin environmental hydrogen production company	6,818,750.00	over 3 years	Not settled yet
Upper Atbara Project Owner	5,765,200.00	1-2 years	Not settled yet
Total	21,283,950.00		

(XXIX) Current portion of non-current liabilities

Items	Closing balance	Opening balance
Long-term borrowings due within one year Bonds payable due within one year	200,000,000.00	2,999,707,500.00
Long-term payables within one year	200.000.000.00	2,999,707,500.00

Note: On February 18, 2013, the China Securities Regulatory Commission approved the "Securities Regulatory Commission Permission [2013] No. 159" text and approved the company to publicly issue corporate bonds with a total value of no more than CNY 4 billion to the public. On March 11, 2013, the company publicly issued Harbin Electric Co., Ltd.'s 2012 corporate bonds (the first phase) to the public, raising a total of 3 billion yuan in funds. The annual coupon rate of the bonds was 4.9%, and interest was paid on March 11 each year, interest period is from March 11, 2013 to March 11, 2018. The bonds in this period are calculated on a yearly basis for single interest, excluding compound interest. The interest is paid once a year, the principal is repaid on maturity, and the last period of interest is paid together with the redemption of the principal. This issue of bonds is provided by Harbin Power Group with full and unconditional irrevocable joint and several liability guarantees. In March 2018, the company had repaid the bond.

(In addition to the special note, the unit of amount is CNY)

VI. NOTES TO KEY ITEMS IN CONSOLIDATED FINANCIAL STATEMENTS (CONTINUED)

(XXX) Other current liabilities

Items	Closing balance	Opening balance
Financing lease accounts payable	188,548.80	134,893.80
Total	188,548.80	134,893.80

(XXXI) Long-term borrowings

Items	Closing balance	Opening balance
Credit Ioan	300,000,000.00	200,000,000.00
Total	300,000,000.00	200,000,000.00

(XXXII) Long-term payables

Items	Closing balance	Opening balance
Long term payable	1,000,000.00	1,000,000.00
Special payable	483,843,694.29	484,953,994.29
Total	484,843,694.29	485,953,994.29

1. Long term payable

Items	Opening balance	Increase in this period	Decrease in this period	Closing balance	Reason of formation
Harbin Electric Corporation	1,000,000.00			1,000,000.00	Group funding
Total	1,000,000.00			1,000,000.00	

VI. NOTES TO KEY ITEMS IN CONSOLIDATED FINANCIAL STATEMENTS (CONTINUED)

(XXXII) Long-term payables (Continued)

2. Special payable

Items	Opening balance	Increase in this period	Decrease in this period	Closing balance	Reason of formation
Demotic Science and Technology Major Special	380,589,200.00	2,799,700.00	1,640,000.00	381,748,900.00	National funding
Project Research on Manufacturing Technology of Steam Generator Equipment	53,590,000.00			53,590,000.00	National funding
Special fund for the project "Localized production measures for the introduction of large-scale pumped storage units"	22,420,000.00			22,420,000.00	National funding
High-end CNC machine tools and basic manufacturing equipment technology projects	5,665,000.00			5,665,000.00	National funding
Others	22,689,794.29		2,270,000.00	20,419,794.29	National funding
Total	484,953,994.29	2,799,700.00	3,910,000.00	483,843,694.29	

(XXXIII) Long-term employee benefits payable

Items	Closing balance	Opening balance
 Post-employment benefits Termination benefits Other long-term employee benefits 	142,308,359.65	141,039,180.93
Total	142,308,359.65	141,039,180.93

(In addition to the special note, the unit of amount is CNY)

VI. NOTES TO KEY ITEMS IN CONSOLIDATED FINANCIAL STATEMENTS (CONTINUED)

(XXXIV) Provisions

Items	Closing balance	Opening balance
Product quality assurance (note 1)	116,035,464.40	101,605,443.95
Loss contract to be executed (note 2)	669,137,522.09	520,896,015.25
Other (note 3)		8,857,323.34
Total	785,172,986.49	631,358,782.54

Note 1: The product quality assurance is the quality assurance fee of 0.3%-0.5% of the Company's sales revenue.

Note 2: The loss contract to be executed is the estimated loss incurred by the Company in respect of the estimated total cost of the contract which has not yet been executed.

Note 3: Other items are the estimated liabilities recognized by Harbin Electrical Machinery Factory Co., Ltd. in accordance with the expected employee turnover compensation.

(XXXV) Deferred income

Items	Opening balance	Increase	Decrease	Closing balance	Reason
Government grants	154,756,614.71	22,242,402.96	32,064,073.18	144,934,944.49	/
Total	154,756,614.71	22,242,402.96	32,064,073.18	144,934,944.49	1

VI. NOTES TO KEY ITEMS IN CONSOLIDATED FINANCIAL STATEMENTS (CONTINUED)

(XXXV) Deferred income (Continued)

Items involved in government grants:

			Accounted for as non-operating			Associated with the asset/related
Liabilities items	Opening balance	New addition	income amount	Other changes	Closing balance	to earnings
						5
Grants for the technology research base and ancillary in						Related to an
Jiangbei	39,104,038.89		1,363,566.66		37,740,472.23	asset
Nuclear power main pump motor manufacturing base						Related to an
construction	14,894,523.04	5,390,000.00	896,152.57		19,388,370.47	asset
Development of 600MW tidal power generator 820-00-1308	16,917,876.42		10,080.10		16,907,796.32	Related to income
Three Gorges giant full air cooling unit 820-00-1104	22,500,000.00		5,625,000.00		16,875,000.00	Related to income
Large turbine rotor welding equipment	8,346,800.00				8,346,800.00	Related to income
Power management system and reform of power						
management system	7,400,000.00				7,400,000.00	Related to income
National International Science and Technology Cooperation						Related to an
Project (Ministry of Finance)	5,290,000.00				5,290,000.00	asset
Smart Manufacturing New Model 820-00-1705	5,000,000.00		356,412.92		4,643,587.08	Related to income
Funding for key technology research projects for variable						
speed units of seawater pumped storage power stations	4,236,600.00			-712,400.00	3,524,200.00	Related to income
Land subsidy for power station valve technical						
transformation project	3,727,633.33		212,133.34		3,515,499.99	Related to income
Others	27,339,143.03	16,852,402.96	13,018,327.59	-9,870,000.00	21,303,218.40	
Total	154,756,614.71	22,242,402.96	21,481,673.18	-10,582,400.00	144,934,944.49	

Note: Other changes are the government subsidy that the company, as the general undertaking unit, receives the scientific research funds allocated by the government, and the co-participating units are allocated to undertake the corresponding research and development work.

VI. NOTES TO KEY ITEMS IN CONSOLIDATED FINANCIAL STATEMENTS (CONTINUED)

(XXXVI) Share capital

	Increase(+) Decrease(-)						
				Conversion of the accumulation	Conversion of the undistributed		
Shareholder's name	Opening balance	Capital increase	Scrip share	funds into shares	profit into shares	Subtotal	Closing balance
Harbin Electric Corporation	1,030,952,000.00						1,030,952,000.00
Overseas-listed shares	675,571,000.00						675,571,000.00
Total	1,706,523,000.00						1,706,523,000.00

(XXXVII) Capital reserve

Item	Opening balance	Increase during the period	Decrease during the period	Closing balance
Capital surplus (share premium)	3,690,197,230.17		2,584,736.05	3,687,612,494.12
Other capital surplus	3,040,147,230.17	28,125,000.00	2,364,730.03	28,125,000.00
Total	3,690,197,230.17	28,125,000.00	2.584.736.05	3.715.737.494.12

Note: The reason for the decrease in capital reserve in the current period was mainly due to the proposal passed at the shareholders' meeting on December 1, 2017, that agreed to issue directly related expenses to the new domestic shares of Harbin Electric Group Co., Ltd.

VI. NOTES TO KEY ITEMS IN CONSOLIDATED FINANCIAL STATEMENTS (CONTINUED)

(XXXVIII) Other comprehensive income

				The amount incurred in current period					_
Item			Opening balance	Current amount before the current income tax	Less: Earnings are included in other consolidated income/ Retained earnings	Less: income tax expense	After tax attribution to the parent company	After tax attributable to minority shareholders	Closing balance
1.	Other com	prehensive income not reclassified							
1.		uently to profit or loss		63.358.777.91			63.358.777.91		63.358.777.91
		Changes in remeasurement on the net liability and net asset defined benefit scheme Items of other comprehensive income attributable to investees under equity method that are not reclassified to profit or loss Changes in fair value of other equity		00,000,7777			00,000,777.71		
		instruments investment		63,358,777.91			63,358,777.91		63,358,777.91
2.	Other com	prehensive income to be reclassified		001000111111			001000111111		
		uently to profit or loss	18,514,209.22	4,062,591.51	19,791,288.72	41,930.65	-15,827,771.16	57,143.30	2,686,438.06
		Items of other comprehensive income attributable to investees under equity method that may be reclassified to profit or loss Profit or loss from changes in fair value of							
		available-for-sale financial assets Profit or loss from reclassification of held-to- maturity investments as available-for-sale	-463,930.83	655,000.00		163,750.00	434,106.70	57,143.30	-29,824.13
		assets	18,979,159.69		18,979,159.69		-18,979,159.69		
		Effective portion of the profit or loss on cash							
		flow hedging	690,309.68		812,129.03	-121,819.35	-690,309.68		
		Translation difference of financial statements			,	1011100			
		in foreign currencies	-691,329.32	3,407,591.51			3,407,591.51		2,716,262.19
Total	other comp	rehensive income	18,514,209.22	67,421,369.42	19,791,288.72	41,930.65	47,531,006.75	57,143.30	66,045,215.97

VI. NOTES TO KEY ITEMS IN CONSOLIDATED FINANCIAL STATEMENTS (CONTINUED)

(XXXIX) Specialized reserve

		Increase during	Decrease during	
Item	Opening balance	the period	the period	Closing balance
Production safety charges	19,377,426.96	23,194,591.55	11,759,034.73	30,812,983.78
Total	19,377,426.96	23,194,591.55	11,759,034.73	30,812,983.78

(XL) Surplus reserve

		Increase during D	ecrease during	
Item	Opening balance	the period	the period	Closing balance
Statutory surplus reserve	786,529,945.86	22,606,703.61		809,136,649.47
Total	786,529,945.86	22,606,703.61		809,136,649.47

(XLI) Retained earnings

Item	Current period	Last period
Balance before adjustment at the end of preceding period	8,649,609,089.09	8,496,686,529.09
Add: Increase due to adjustment (or less: decrease)		
Opening balance after adjustment	8,649,609,089.09	8,496,686,529.09
Add: Net profit attributable to owners of the parent company	71,316,651.84	194,226,740.00
Other increase	25,305,546.26	
Less: Appropriation of statutory surplus reserve	22,606,703.61	
Appropriation of discretionary surplus reserve		
Appropriation of general risk reserve		
Dividend payable on ordinary shares	25,597,845.00	41,304,180.00
Dividend on ordinary share converted to share capital		
Others		
Closing balance	8,698,026,738.58	8,649,609,089.09

Note: The Company's distribution of common stock dividends to shareholders during the year was the 2017 aftertax profit distribution plan which was reviewed and passed at the 2017 annual general meeting of the company held on May 25, 2018. Based on the company's total share capital of 1,706,523,000 at the end of 2017, the company announced the distribution of the company's 2017 final dividend of CNY 0.015 per share (including the applicable tax rate), and distributed 2017 final dividend of CNY 25,597,845.00 in total(including tax).

VI. NOTES TO KEY ITEMS IN CONSOLIDATED FINANCIAL STATEMENTS (CONTINUED)

(XLII) Operating revenue and operating cost

Details of Operating revenue and Operating cost

		Current period		Last p	Last period	
Iter	n	Revenue	Cost	Revenue	Cost	
1.	Main operating revenue	25,673,513,488.27	22,523,020,468.15	31,345,884,860.70	27,104,569,528.75	
	Main thermal power equipment	11,877,253,493.44	10,207,039,797.58	13,871,644,397.96	11,571,125,295.18	
	Main hydro power equipment	1,704,635,327.78	1,553,327,987.39	1,146,212,806.36	963,884,354.15	
	Engineering services for power stations	7,411,068,070.00	7,157,640,769.57	10,704,840,383.96	10,207,510,174.17	
	Power station auxiliary equipment and					
	ancillary products	899,959,203.92	809,714,506.28	1,339,075,625.77	1,143,869,453.69	
	AC and DC motors and other	2,442,054,277.61	1,736,512,010.42	2,251,536,060.95	1,704,961,907.44	
	Nuclear power	1,338,543,115.52	1,058,785,396.91	2,032,575,585.70	1,513,218,344.12	
2.	Other operation	205,947,362.35	164,510,451.63	194,438,995.68	163,384,698.59	
	Selling materials	141,183,469.08	127,700,038.61	122,103,672.33	120,804,124.13	
	Technical service fees	11,959,643.48	73,540.76	15,291,425.41	1,228,080.11	
Oth	ners	52,804,249.79	36,736,872.26	57,043,897.94	41,352,494.35	
Tot	al	25,879,460,850.62	22,687,530,919.78	31,540,323,856.38	27,267,954,227.34	

VI. NOTES TO KEY ITEMS IN CONSOLIDATED FINANCIAL STATEMENTS (CONTINUED)

(XLII) Operating revenue and operating cost (Continued)

Details of Operating revenue and Operating cost (Continued)

Top ten contract works with highest revenue recognized in the year are as below:

				Accumulated		Accumulated		Revenue	
		Total Cost of	Progress of	revenue	Accumulated	gross profit		recognized in	Cost recognized
Project item	Contracted value	the project	Completion	recognized	cost recognized	recognized	Settlement price	current period	in current period
			(%)						
1. Fixed-price contract									
Dubai Haxiang Coal Power Plant									
Project	16,024,280,541.38	15,990,956,366.35	43.39	6,952,581,307.29	6,938,122,683.97	14,458,623.32	5,323,707,141.71	5,264,932,220.70	5,224,944,849.51
Huadian Jurong #4	598,450,000.00	442,565,524.68	100.00	515,905,172.41	442,565,524.68	73,339,647.73	598,450,000.00	515,905,172.41	442,565,524.68
Datang Leizhou 1#	573,660,000.00	430,732,629.66	100.00	494,534,482.76	430,732,629.66	63,801,853.10	573,660,000.00	494,534,482.76	430,732,629.66
Pakistani Lulu 1223MW									
Combined Cycle Project	3,633,172,621.03	3,803,045,690.80	96.08	3,490,644,098.55	3,653,853,087.04	-163,208,988.49	3,094,668,118.51	456,861,914.29	474,274,884.50
Datang Leizhou 2#	573,660,000.00	430,730,000.00	83.12	408,686,677.98	358,022,410.71	50,664,267.27	451,368,900.00	408,686,677.98	358,022,410.71
Wuhu Phase II#1	435,110,000.00	311,481,119.96	100.00	372,347,480.01	311,481,119.96	60,866,360.05	435,110,000.00	372,347,480.01	311,481,119.96
Pakistan Bikai 1180MW									
Combined Cycle Power Plant									
Project	3,483,995,495.45	3,530,297,219.39	94.9	3,306,347,557.64	3,350,288,369.87	-43,940,812.23	2,774,289,592.38	234,273,658.20	237,117,138.83
Ecuador Minas hydropower									
project	3,653,488,740.85	3,569,210,762.78	84.87	3,100,618,270.84	3,029,093,802.81	71,524,468.03	3,653,488,740.85	217,125,572.76	218,297,037.98
China Power Investment Colorful									
Bay 1#	334,745,000.00	231,721,800.00	69.75	201,279,859.91	161,626,920.13	39,652,939.78	200,635,250.00	201,279,859.91	161,626,920.13
North Xilin#1	359,760,000.00	265,709,400.00	63.25	196,162,241.38	168,061,210.67	28,101,030.71	197,880,000.00	196,162,241.38	168,061,210.67
Total	29,670,322,398.71	29,006,450,513.62		19,039,107,148.77	18,843,847,759.50	195,259,389.27	17,303,257,743.45	8,362,109,280.40	8,027,123,726.63

VI. NOTES TO KEY ITEMS IN CONSOLIDATED FINANCIAL STATEMENTS (CONTINUED)

(XLIII) Interest income and interest expense

Item	Current period	Last period
Interest income	422,786,538.17	440,314,100.89
Deposits in other banks	405,729,913.62	426,929,921.87
Deposit in central bank	11,223,948.75	12,832,809.58
Loans to other banks	4,172,777.80	194,444.44
Loans and advances paid	1,474,198.55	129,816.62
Including: Individual loans and advances		
Company loans and advances		
Discounted notes	1,467,212.25	129,816.62
Buy in and return to and sell the financial assets	6,986.30	
Bond investments		
Others	185,699.45	227,108.38
Including: Impaired financial asset interest income		
Interest expense	20,736,138.63	24,780,211.04
Deposits from other banks		
Borrowings from central bank		
Borrowings from other banks		
Deposits taking	20,736,138.63	24,780,211.04
Proceeds of REPO financial assets		
Issue of bonds		
Others		
Net interest income	401,168,108.21	415,533,889.85

(In addition to the special note, the unit of amount is CNY)

VI. NOTES TO KEY ITEMS IN CONSOLIDATED FINANCIAL STATEMENTS (CONTINUED)

(XLIV) Handling charges and commission income, and handling charges and commission expenses

Item	Current period	Last period
	<u></u>	0.001.00
Revenue from handling charges and commission	63,030.58	9,091.93
Settlement and clearing fees		
Agency services fees		
Credit fees and commission		
Bank card fees		
Advisory fees		
Custodian and other fiduciary service fees		
Others	63,030.58	9,091.93
Handling charges and commission expenses	27,263.79	15,292.72
Handling charges	27,263.79	15,292.72
Commission expenses		
Net handling charges and commission income	35,766.79	-6,200.79

(XLV) Taxes and surcharges

Item	Current period	Last period
City maintenance and construction tax	72,358,108.72	52,668,666.68
Education surcharge	37,354,742.20	27,697,758.47
Local education surcharge	14,500,164.28	9,982,015.83
Stamp tax	12,520,941.52	20,126,937.74
Property tax	41,059,101.89	37,861,675.67
Tenure tax	25,319,648.15	29,709,121.47
Vehicle and vessel use tax	87,136.80	68,060.42
Others	40,946.01	510,612.88
Total	203,240,789.57	178,624,849.16

VI. NOTES TO KEY ITEMS IN CONSOLIDATED FINANCIAL STATEMENTS (CONTINUED)

(XLVI) Selling expenses

Item	Current period	Last period
Salary cost	263,792,484.72	199,437,711.67
Quality warranty expenses	229,446,765.75	228,295,986.87
Traveling expenses	97,092,202.25	71,646,606.53
Transportation expenses	35,019,917.90	49,182,240.75
activity fee	20,785,591.44	14,302,815.74
Overseas funds	13,659,803.47	26,198,056.33
consulting cost	20,093,739.06	15,117,553.31
Insurance fees	101,494.57	507,309.43
Business expenses	16,743,132.67	1,644,148.22
Office fee	3,470,830.90	2,847,602.77
Promotion expenses	354,623.35	1,177,655.50
Advertising fee	3,884,431.00	5,528,203.24
Others	26,791,108.12	23,490,098.52
Total	731,236,125.20	639,375,988.88

(In addition to the special note, the unit of amount is CNY)

VI. NOTES TO KEY ITEMS IN CONSOLIDATED FINANCIAL STATEMENTS (CONTINUED)

(XLVII) Administrative expenses

Item	Current period	Last period
Salary expenses	789,422,392.92	912,691,025.61
Party construction activities	17,227,024.91	
Depreciation and amortization expenses	151,454,472.32	156,185,688.65
Maintenance expenses	125,539,743.24	131,225,125.14
Travelling expenses for conferences	39,888,582.14	73,558,640.36
Service contract fees	40,943,234.05	44,800,268.99
Office fees	32,076,274.80	39,732,877.44
Oversea fund	25,395,351.75	19,297,468.58
Material consumption	8,750,990.78	12,270,270.49
Utility charges	12,079,776.60	14,108,527.82
Heating fee	18,744,051.84	15,482,229.12
Freight expenses	9,969,050.03	9,396,518.27
Entertainment expenses	16,370,855.98	28,137,684.13
Disabled employment security fund	13,776,452.68	12,733,794.34
Agency costs	4,751,285.17	11,297,272.97
Auditor's remuneration	2,358,490.57	2,358,490.57
Amortization of low cost and short- lived goods	4,347,388.20	3,916,929.16
Consulting fee	3,949,919.82	7,547,220.37
Verification fee	4,105,810.23	4,492,751.60
Insurance fee	5,705,010.46	8,333,349.96
Litigation costs	2,825,157.26	969,067.47
Technology transfer fee	33,677.19	99,321.87
Board fees	488,867.32	297,032.38
Sewage charges	3,146,262.12	3,897,940.28
Others	131,812,013.25	182,197,052.52
Total	1 465 160 105 60	
וטומו	1,465,162,135.63	1,695,026,548.09

VI. NOTES TO KEY ITEMS IN CONSOLIDATED FINANCIAL STATEMENTS (CONTINUED)

(XLVIII) Research and development expenses

Item	Current period	Last period
Research and development expenses	591,928,067.08	558,679,659.76
Total	591,928,067.08	558,679,659.76

(XLIX) Financial expenses

Category	Current period	Last period
Interest expense	124,294,753.28	241,715,596.09
Less: interest income	62,278,154.48	47,822,335.41
Exchange gains and losses	-43,507,919.60	100,183,554.29
Handling fee	16,125,922.94	22,693,862.71
Others	1,461,622.64	6,018,523.17
Total	36,096,224.78	322,789,200.85

(L) Impairment on assets

Item	Current period	Last period
Bad debt loss		496,943,368.14
Inventory price loss	179,934,482.68	485,214,814.27
Loan impairment provision		-92,236.44
Impairment loss on available-for-sale financial assets		4,000,000.00
Long-term equity investment impairment loss		1,419,804.00
Fixed asset impairment loss		27,048,626.92
Impairment loss of construction in progress		366,000.00
Impairment loss of intangible assets		2,228,239.67
Total	179,934,482.68	1,017,128,616.56

(In addition to the special note, the unit of amount is CNY)

VI. NOTES TO KEY ITEMS IN CONSOLIDATED FINANCIAL STATEMENTS (CONTINUED)

(LI) Credit impairment losses

Item	Current period
Notes receivable and bad debt losses of accounts receivable	-90,691,073.85
Bad debt loss of other receivables	4,763,973.41
Advance payment impairment loss	-7,000.00
Debt investment impairment loss	
Other debt investment impairment losses	
Long-term receivables bad debt loss	
Contract asset impairment loss	477,484,302.39
Impairment losses on loans	99,995,029.62
Total	491,545,231.57

(LII) Other income

Item	Current period	Last period
Government subsidy	174,777,343.70	45,731,908.93
Total	174,777,343.70	45,731,908.93

VI. NOTES TO KEY ITEMS IN CONSOLIDATED FINANCIAL STATEMENTS (CONTINUED)

(LII) Other income (Continued)

Government subsidy included in current profit and loss

Item	Current period	Last period	Related to assets/related to income
Dismissal welfare grant funds	61,620,000.00		Related to income
Core Process Research and Engineering Application of Key Components of High Temperature Gas-			
Cooled Reactor	40,529,271.91		Related to income
Military tax rebate	21,133,864.94	4,832,981.66	Related to income
Harbin Municipal Finance Bureau "2017 Annual			
Liquidity Loan Discount Policy Fund"	8,000,000.00		Related to income
Stable subsidy	6,253,411.44		Related to income
Development of CAP1400 Half-Speed Saturated			
Steam Turbine	5,877,588.50		Related to income
Three Gorges giant full air cooling unit 820-00-1104	5,625,000.00	5,625,000.00	Related to income
City-level service outsourcing development special			
funds	5,000,000.00		Related to income
Provincial-level industrial transformation and			
upgrading special funds	4,030,000.00		Related to income
Research project subsidy	2,017,145.99	2,553,566.00	Related to income
Jiangbei Scientific Research Base Project Support			
Fund Subsidy	1,363,566.66		Related to income
The comprehensive utilization of resources will be			
refunded 70%	1,249,946.18		Related to income
Labor Department's key discipline echelon			
construction fee	1,245,218.03		Related to income
Short-term export credit insurance subsidy income	1,106,200.00	1,768,865.63	Related to income
Joint development of first stage high temperature			
moving blades for heavy duty turbine turbine	833,928.45		Related to income
Development and application demonstration of key			
equipment for 700 ultra-supercritical coal-fired			
power generation	799,553.65		Related to income
Zombie special hardship enterprises surplus			
personnel resettlement subsidies	750,000.00		Related to income
Transfer technology three fees	700,000.00		Related to income
Development of 1000MW High Efficiency and Wide			
Load Rate Ultra-Supercritical Steam Turbine	644,620.19		Related to income
Development of localization of rotary supercritical unit			
valves	600,000.00		Related to income
Tax refund fee	508,616.08		Related to income
	506,010.06		Related to income

(In addition to the special note, the unit of amount is CNY)

VI. NOTES TO KEY ITEMS IN CONSOLIDATED FINANCIAL STATEMENTS (CONTINUED)

(LII) Other income (Continued)

Government subsidy included in current profit and loss (Continued)

ltem	Current period	Last period	Related to assets/related to income
Transfer to the Treasury of the Harbin Municipal			
Finance Bureau (Engineering Technology			
Research Center)	500,000.00		Related to income
Transfer pot research grant	450,000.00		Related to income
Independent design and manufacture of key			
equipment for conventional islands	450,000.00		Related to income
Intelligent Manufacturing New Model 820–00–1705	356,412.92		Related to income
Subsidy boiler special valve development subsidy	320,000.00		Related to income
Academician workstation national grant	300,000.00		Related to income
Enterprise special allowance	280,000.00		Related to income
Million kilowatt nuclear island project interest subsidy	266,666.64	266,666.64	Related to income
Land subsidy for power station valve technical			
transformation project	212,133.34		Related to income
Transfer to China Machinery Industry Federation for			
research fees	200,000.00		Related to income
Provincial-level military-civilian integration industry			
development special funds	200,000.00		Related to income
International Trade Building, Harbin City Wall			
Materials Reform Building Energy Conservation			
Leading Group Office	183,244.00		Related to income
Large-scale generator motor start-up mode,			
ventilation and cooling technology research project			
grant	165,674.56		Related to income
PDM system platform development project	159,760.52	159,760.52	Related to income
College student grant	100,500.00		Related to income
Super large preheater structure accounting and			
optimization project research subsidy	100,000.00		Related to income
High-level talent subsidy of Harbin Financial Treasury	00 750 00		Deleted to income
Payment Center	96,750.00		Related to income
Engineering center subsidy	69,999.97		Related to income
Provincial special funds to support scientific			
and technological innovation and scientific	55 000 00		Related to income
popularization in cities and counties in 2018 Receive the subsidy for high-tech enterprises of	55,000.00		
Harbin Science and Technology Bureau	50,000.00		Related to income
05	49,105.50		Related to income
Labor Department National Government Grant	49,105.50		Related to income

(In addition to the special note, the unit of amount is CNY)

Item	Current period	Last period	Related to assets/related to income
2011BAF03B03 (Yang Kaili) project grant	45,461.45	45,461.46	Related to income
Development of key energy-saving technical			
standards for marine energy generation equipment			
and large generators	36,690.00		Related to income
Harbin Water Conservancy Machinery Professional			
Leader Echelon Construction Fund 820–00–1605	27,757.35		Related to income
Motor professional leader echelon construction fund			
820-00-1307	26,320.18		Related to income
Motor professional leader echelon construction fund			
(city level) 820-00-1503	23,276.04		Related to income
Harbin Innovation Fund Plan Appropriation	21,709.10		Related to income
Hu Yu Chegong Skill Master Studio Project			
Construction Fund 820–00–1703	20,794.09		Related to income
Research and application of key equipment and			
safe operation of long-distance water transfer			
engineering gate pump valve system 820-00-1606	20,779.29	9,216.00	Related to income
Research and application of distributed photovoltaic			
and cascade small hydropower complementary			
combined power generation technology 820–00–			
1801	18,000.06		Related to income
Dispatch unemployment insurance subsidy	17,302.93		Related to income
Heilongjiang Province Skill Master Studio subsidy			
820-00-1504	15,359.22		Related to income

(In addition to the special note, the unit of amount is CNY)

VI. NOTES TO KEY ITEMS IN CONSOLIDATED FINANCIAL STATEMENTS (CONTINUED)

(LII) Other income (Continued)

Government subsidy included in current profit and loss (Continued)

Item	Current period	Last period	Related to assets/related to income
		Last portou	
Hebei Provincial Department of Finance dials			
AP1000 steam generator key manufacturing			
technology research fee		500,000.00	Related to income
Transfer to CAP1400 special fund of Harbin Science			
and Technology Bureau		700,000.00	Related to income
Transfer to the provincial patent technology special			
fund of Harbin Science and Technology Bureau in			
2016		8,000.00	Related to income
Transfer to Harbin Financial Treasury Payment Center			
City Applied Technology Research Development			
Project Grant (Development of CAP1400 Nuclear			
Power Unit Main Water Supply Check Valve)		285,000.00	Related to income
Research on Preparation Technology and			
Application of Cast Superalloy		2,986,453.00	Related to income
Study on High Temperature Performance of High			
Temperature Alloy Materials for Gas Turbines		1,616,226.61	Related to income
Nuclear power project subsidy fund		12,575,700.00	Related to income
Marine Energy Integrated Technical Service Platform			
Construction 820–00–1401		3,871.41	Related to income
Development of high efficiency 660,000 kW ultra-			
supercritical steam turbine		100,000.00	Related to income
Joint development of high efficiency trough solar			
thermal power generation technology		1,868,913.40	Related to income
Impact generator special subsidy		8,100,000.00	Related to income
Development of hydraulic performance of 700m			
water head pumped storage unit 820–00–1501		442,728.38	Related to income
2017 annual municipal service outsourcing			
development special fund		800,000.00	Related to income
2016 Provincial Patent Technology Fund		91,000.00	Related to income
Total	174,777,343.70	45,731,908.93	

VI. NOTES TO KEY ITEMS IN CONSOLIDATED FINANCIAL STATEMENTS (CONTINUED)

(LIII) Investment income

Item	Current period	Last period
Long-term equity investment income calculated by equity method	33,832,648.30	26,360,761.31
Investment income from the disposal of long-term equity		
investments	-408,962.33	25,721,172.72
Investment income of trading financial assets during the holding		
period	55,459,397.94	
Investment income of financial assets measured at fair value		
through profit or loss during the holding period		
Investment income from disposal of trading financial assets	49,367,161.06	
Investment income from financial assets measured at fair value		
through profit or loss		
Interest income earned during the holding of debt investment	1,275,000.00	
Investment income of available-for-sale financial assets during the		
holding period		69,195,981.50
Investment income from disposal of debt investment		
Investment income from disposal of available-for-sale financial		
assets		271,077.79
Interest income earned during the holding of other debt investment		
Investment income from held-to-maturity investments during the		
holding period		
Investment income from disposal of other debt investments		
Dividend income earned during the period of investment in other		
equity instruments	138,342.61	
Investment income of other non-current financial assets during the		
holding period		
Investment income from disposal of other non-current financial		
assets		
After losing control, the remaining equity is re-measured at fair		
value		
Revenue from the disposal of disposal groups that constitute the		
business		
Foreign exchange hedging business delivery profit and loss		-82,275.23
Total	139,663,587.58	121,466,718.09

(In addition to the special note, the unit of amount is CNY)

VI. NOTES TO KEY ITEMS IN CONSOLIDATED FINANCIAL STATEMENTS (CONTINUED)

(LIV) Gain on foreign exchange

Item	Current period	Last period
Exchange gains	-4,285.22	496.06
Total	-4,285.22	496.06

(LV) Net exposure hedging returns

Sources of net exposure hedging gains	Current period	Last period
The amount of the accumulated fair value of the hedged item under		
the net open hedge is transferred to the current profit and loss		
The amount of cash flow hedge reserve under the net open		
hedge is transferred to the current profit and loss	812,129.03	
Total	812,129.03	

(LVI) Gain from fair-value changes

Sources of income from changes in fair value	Current period	Last period
Financial assets measured at fair value through profit or loss		-12,995,817.33
including: gains from changes in fair value arising from derivative		
financial instruments		-12,995,817.33
Financial liabilities measured at fair value through profit or loss		
Investment real estate measured at fair value		
Total		-12,995,817.33

Note: Financial assets and financial liabilities measured at fair value through profit or loss are the forward foreign exchange settlement contracts signed by the company to avoid the risk of exchange rate fluctuations, based on the balance sheet date and forward foreign exchange on the balance sheet date. Fair value calculates the gains from changes in fair value.

VI. NOTES TO KEY ITEMS IN CONSOLIDATED FINANCIAL STATEMENTS (CONTINUED)

(LVII) Proceeds from asset disposal

			Amount included in current non- recurring gains
Items	Current period	Last period	and losses
Disposal of fixed assets Disposal of intangible assets	2,283,473.35	3,627,423.23	2,283,473.35
Total	2,283,473.35	3,627,423.23	2,283,473.35

(LVIII) Non-operating income

1. Non-operating income details

			Included in the amount of the non-recurring gains and losses of the current
Items	Current period	Last period	period
Total non-current assets retirement income including: fixed assets retirement income intangible assets retirement income	3,598,537.20 3,598,537.20		3,598,537.20 3,598,537.20
Gains on debt restructuring Gains on trading of non-cash assets Donation received	1,620,168.00	325,314.71	1,620,168.00
Government grants	4,876,415.01	50,539,789.12	4,876,415.01
Others	37,166,522.57	21,359,762.52	37,166,522.57
Total	47,261,642.78	72,224,866.35	47,261,642.78

(In addition to the special note, the unit of amount is CNY)

VI. NOTES TO KEY ITEMS IN CONSOLIDATED FINANCIAL STATEMENTS (CONTINUED)

(LVIII) Non-operating income (Continued)

2. Government grants recognized into profit and loss in the current period

			Related to assets/
Items	Current period	Last period	related to income
Harbin Xiangfang District Urban and Rural			Deleted to income
Construction Bureau	960,000.00		Related to income
Receive: Import subsidy funds	880,000.00		Related to income
Harbin Treasury Payment Center Patent	170 000 00		Delete dite in energy
Technology Special Fund	179,000.00		Related to income
Qizan Harbin Skills Master Studio Bonus	150,000.00		Related to income
Harbin Treasury Payment Center withholding	110 000 10		Delete el ter la como
fee	110,289.48		Related to income
Land use tax return	79,968.64		Related to income
Harbin Science and Technology Bureau's	50 000 00		
2017 "Two Innovations" Policy Fund	50,000.00		Related to income
Harbin Employment Work Leading Group			D I I I I I I
Office (Laboratory Skills Master Studio)	50,000.00		Related to income
High-tech payment	50,000.00		Related to income
Leading talent allowance	38,400.00		Related to income
Harbin State Taxation Bureau directly under			D I I I I I I
the taxation bureau	34,584.63		Related to income
Key enterprises introduce excellent talent			
subsidies	31,150.00		Related to income
Government incentive funds			Related to income
City financial incentive funds			Related to income
Stable subsidy	311,869.69		Related to income
Industrial development fund award		3,283,000.00	Related to income
Thousands of people plan – allowances of 2			
talents for 5 years to visit relatives and live	415,000.00	1,215,000.00	Related to income
Harbin Municipal Market Supervision			
Administration Mayor Quality Award		1,000,000.00	Related to income
Patent technology grant fund			Related to income
New district construction cost subsidy	896,152.57		Related to income
Unemployment insurance subsidy		553,722.11	Related to income
Chengdu Economic and Trade Bureau			
technical reform subsidy funds		501,200.00	Related to income
Harbin Unemployment Insurance Fund			
Management Center		496,995.16	Related to income
Medical expense subsidy of retired cadres in			
Hadian Group		460,000.00	Related to income
Withholding personal income tax handling fee		443,042.56	Related to income

VI. NOTES TO KEY ITEMS IN CONSOLIDATED FINANCIAL STATEMENTS (CONTINUED)

(LVIII) Non-operating income (Continued)

2. Government grants recognized into profit and loss in the current period (Continued)

Items	Current period	Last period	Related to assets/ related to income
Receive special support funds from the			
Ministry of Science and Technology		250,000.00	Related to income
Enterprises recruit college graduate subsidies		239,880.74	Related to income
Xindu District Economic and Technological			
Investment Promotion and Informatization			
Bureau added liquidity loan interest subsidy		213,500.00	Related to income
Heilongjiang Provincial Department of Human			
Resources and Social Security Heilongjiang			
Province Leading Talent Echelon "535			
Project" First Level Echelon Funding		200,000.00	Related to income
Harbin Science and Technology Bureau			
deoxidizer condenser project income		200,000.00	Related to income
Special funds for participating in international			
standardization activities in 2017		130,000.00	Related to income
Heilongjiang Province Department of Human			
Resources and Social Security Provincial			
Leading Talent Echelon Funding Fund		100,000.00	Related to income
Technical standards for supercritical and			
ultra-supercritical steam turbine blades		100,000.00	Related to income
Harbin Employment Work Leading Group			
Office Skill Master Studio Subsidy		50,000.00	Related to income
Vehicle scrapping subsidy		43,000.00	Related to income
Key enterprises in Harbin introduce special			
funds for outstanding talents		38,250.00	Related to income
Qinhuangdao Science and Technology Bureau			
Patent Application Grant		30,500.00	Related to income
Booth fee subsidy		12,000.00	Related to income
Others	640,000.00	1,325,915.92	Related to income
Total	4,876,415.01	50,539,789.12	

VI. NOTES TO KEY ITEMS IN CONSOLIDATED FINANCIAL STATEMENTS (CONTINUED)

(LIX) Non-operating expenses

			Including the amount of non- recurring gains
	Amount for this	Amount for	and losses of the
Item	period	previous period	current period
Total non-current asset retirement loss	3,066,608.59	3,695,842.30	3,066,608.59
Including: loss of retirement of fixed assets	3,066,608.59	3,695,842.30	3,066,608.59
Intangible asset retirement loss			
Losses from debt restructuring	38,647,346.91		38,647,346.91
Non-monetary asset exchange losses			
External donation	500,000.00		500,000.00
Expected loss contract		156,360,284.89	
Others	60,598,842.15	2,905,518.01	60,598,842.15
Total	102,812,797.65	162,961,645.20	102,812,797.65

(LX) Income tax

1. Details of Income tax expense in projects

	Amount for this	Amount for previous
Item	period	period
Current income tax calculated according to tax law and		
related regulations	113,890,721.19	163,258,837.00
Deferred income tax adjustment	-59,724,224.57	-80,861,025.97
Total	54,166,496.62	82,397,811.03

VI. NOTES TO KEY ITEMS IN CONSOLIDATED FINANCIAL STATEMENTS (CONTINUED)

(LX) Income tax (Continued)

2. Accounting profit and income tax expense adjustment process

	Amount for this
Item	period
Total profit	156,854,134.23
Income tax expense at legal or applicable tax rate	23,528,120.13
Subsidiaries apply different tax rates	15,925,333.85
Adjust the impact of income tax in previous periods	1,153,478.29
The impact of non-taxable income	-20,420,104.44
Non-deductible costs, expenses, and impact of loss	47,332,548.18
Impact of the use of deductible losses on the use of unrecognized deferred	
income tax assets in the prior period	-43,244,399.28
The impact of deductible temporary differences or deductible losses on deferred	
income tax assets that have not been recognized in the current period	29,162,082.87
Other	729,437.02
Income tax expense	54,166,496.62

(In addition to the special note, the unit of amount is CNY)

VI. NOTES TO KEY ITEMS IN CONSOLIDATED FINANCIAL STATEMENTS (CONTINUED)

(LXI) Cash flow statement supplementary information

1. Cash flow statement supplementary information

		Amount for this	Amount for previous
lte	m	period	period
1.	Regulate net profit as operating activity cash flow		
	Net profits	102,687,637.61	260,968,593.90
	Add: Impairment preparation of asset	179,934,482.68	1,017,128,616.56
	Impairment losses on credit	491,545,231.57	
	Depreciation of fixed assets, loss of oil and gas assets,		
	and depreciation of productive biological assets	700,770,755.75	696,372,060.51
	Amortization of intangible assets	59,338,862.80	50,953,111.61
	Amortization of long-term deferred expenses	13,846,896.33	12,017,505.45
	Disposal of fixed assets, intangible assets and other		
	long-term assets (revenues are marked with "-")	-2,283,473.35	-3,627,423.23
	Loss of scrapped fixed assets (earnings are marked		
	with "-")	-531,928.61	3,695,842.30
	Loss of change in fair value (income is marked		
	with a "-" sign)		12,995,817.33
	Financial expenses (revenues are marked with "-")	93,554,407.87	439,256,686.96
	Loss of investment (earnings are marked with "-")	-139,663,587.58	-121,466,718.09
	Deferred income tax assets decreased (increased		
	by "-")	-59,724,224.57	-80,861,025.97
	Deferred income tax liabilities increase (decrease		
	by "-")		
	Decrease of inventory (added with "-" sign)	1,744,434,904.99	579,269,657.41
	Reduction of operational receivables (added with "-")	3,992,977,723.18	-1,274,536,453.37
	Increase in operating payables (decrease by "-")	-7,860,180,988.23	-4,275,691,999.21
	Others	7,293,652.03	-8,723,349.80
	Net cash flow from operating activities	-675,999,647.53	-2,692,249,077.64
2.	Major investment and financing activities that do not		
	involve cash receipts and payments		
	Conversion of debt into capital		
	Convertible corporate bonds due within one year		
	Finance leased fixed assets		
3.	Net changes in cash and cash equivalents		
	Closing balance of cash	11,705,681,448.94	15,206,290,892.00
	Less: Opening balance of cash	15,206,290,892.00	17,204,139,648.41
	Plus: closing balance of cash equivalents		
	Less: opening balance of cash equivalents		
	Net increase in cash and cash equivalents	-3,500,609,443.06	-1,997,848,756.41

VI. NOTES TO KEY ITEMS IN CONSOLIDATED FINANCIAL STATEMENTS (CONTINUED)

(LXI) Cash flow statement supplementary information (Continued)

Ite	m	Closing balance	Opening balance
1.	Cash	11,705,681,448.94	15,206,290,892.00
	Including: Cash	7,192,181.04	6,045,527.87
	Bank deposits that can be used for payment		
	at any time	11,426,169,264.16	14,826,342,631.29
	Other currency funds that can be used to		
	pay at any time		
	Central bank deposits available for payment	50,692,260.02	107,027,977.01
	Deposits in other banks	221,627,743.72	266,874,755.83
	Loans to other banks		
2.	Cash equivalents		
	Including: Bond investment due within three months		
3.	Cash and cash equivalents at the end of the period	11,705,681,448.94	15,206,290,892.00

2. Composition of cash and cash equivalents:

VI. NOTES TO KEY ITEMS IN CONSOLIDATED FINANCIAL STATEMENTS (CONTINUED)

(LXII) Assets with limited ownership or use rights

Item	Closing book value	Reason
Monetary funds	837,570,251.25	Acceptance of money received, deposit of reserve deposits of the Central Bank, etc.
Fixed assets	84,885,716.64	Note 1
Intangible assets	29,148,360.58	Note 1
Total	951,604,328.47	-

Note 1:

- (1) The closing book value of restricted fixed assets is CNY 80,803,380.12, and the closing book value of restricted intangible assets is CNY 25,574,278.61. The main reason is that Harbin Electric Machinery (Zhenjiang) Co., Ltd. signed three contracts with Zhenjiang Branch of Bank of China Co., Ltd. in 2014. The maximum amount of mortgage contracts, respectively: 1) with 17 sets (sets) of machinery and equipment as collateral contract number: 150319582E14061201–3, the contract amount of 29,937,700.00 yuan the maximum amount of mortgage contract. The relevant loan was paid off on September 2, 2016. Mortgage registration was cancelled; 2) The maximum mortgage contract with the contract amount of CNY 54,967,600.00 with the house construction as the mortgage item contract number: 150319582E14061201–2; 3) the mortgage contract with the land contract number: 150319582E14061201–1 and the maximum contract amount of CNY 21,991,830.00. Including: Mortgage contract with house construction as collateral, contract number 150319582E14061201-2 expires on June 1, 2017, and mortgage contract with contract number 150319582E14061201–1 on June 1, 2017. Expiry; because the relevant obligations have not been lifted, the mortgage contract is still effective.
- (2) The closing book value of restricted fixed assets of CNY 4,082,336.52, and the closing book value of restricted intangible assets of CNY 3,574,081.97 mainly from June 2, 2017 Chengdu Sanliya Technology Co., Ltd. and Chengdu Rural Commercial Bank Co., Ltd. Xindu Taixing Subbranch. The contract, whose number is 20170005, for the working capital loan signed by Xin Tai Gongliu of 2017 was signed with the borrowing amount of CNY 15,900,000.00. The borrowing period was from June 2, 2017 to June 1, 2018, and the interest rate was 7.84%. The above borrowing was made by the serial number agriculture. Shang Xin Taigong reached 20160003 and provided credits for its borrowings. The collaterals were property and land use rights. The number of the mortgaged property is "No. 0388953 of new house right certificate, No. 0388958 of new house right certificate, No. 0388950 of new house right certificate, No. 0388955 of new house right certificate and land of Xindu Guoyong (2015) No. 10439. Right of use."

VI. NOTES TO KEY ITEMS IN CONSOLIDATED FINANCIAL STATEMENTS (CONTINUED)

(LXIII) Foreign Currency Items

Items	Closing balance	Exchange rate	Closing balance
Cash			722,756,490.94
Including: USD	100,018,947.34	6.8632	686,450,039.32
EUR	726,853.71	7.8473	5,703,839.12
Pakistan Rupee	149,836,502.72	0.0495	7,424,398.71
United Arab Emirates Dirham	12,214,529.68	1.8679	22,815,519.99
Sudanese pound	2,516,435.21	0.1441	362,693.80
Accounts receivable			442,839,296.91
Including: USD	63,591,390.03	6.8632	436,440,428.04
EUR	791,805.90	7.8473	6,213,538.44
Sudanese pound	1,285,856.05	0.1441	185,330.43
Other receivables			409,509,843.09
Including: USD	46,330,802.15	6.8632	317,977,561.32
EUR	4,000.00	7.8473	31,389.20
Pakistan Rupee	1,502,209,869.69	0.0495	74,434,498.77
Dirham	2,592,900.26	1.8679	4,843,278.40
Indonesian Rupiah	25,841,681,551.45	0.0005	12,223,115.40
Accounts payable			312,157,496.59
Including: USD	45,482,791.78	6.8632	312,157,496.59
Other monetary			
Other payables			28,450,922.11
Including: USD	4,145,431.01	6.8632	28,450,922.11
Other monetary			
Absorbed deposit			7,700,344.38
Including: USD	1,121,975.81	6.8632	7,700,344.38
Interest payable			129,688.61
Including: USD	18,896.23	6.8632	129,688.61

(In addition to the special note, the unit of amount is CNY)

VII. CHANGE OF SCOPE

(I) Entities newly included in and no longer included in the scope of consolidation in this period

1. Entities newly included in the scope of consolidation in this period

No.	Name	Way of forming control	Net assets at the end of the period	Current new profit
1	Yijun International Investment Co., Ltd.	Established by investment	t	
2	Indonesian Reliable Energy Company	Established by investment	t	
3	Harbin Electric Machinery Plant (Brazil) Co., Ltd.	Established by investment	t 3,366,331.60	-91,868.39
4	Hadian Group Shanxi Environmental Protection Engineering Co., Ltd.	Established by investment	t 98,000,000.00	

- 2. Entities no longer included in the scope of consolidation in this period
 - Proportion of Reason why it is no voting longer a subsidiary this Shareholding Registration No. Name Nature rate (%) rights (%) period Harbin Haguo Jinding Economic Harbin Wholesale and retail 94.06 94.06 Disposed 1 and Trade Co., Ltd. trade
 - (1) Basic situation of original subsidiary

VIII. EQUITY IN OTHER ENTITIES

(I) Equity in subsidiaries

1. The composition of enterprise groups

	Main operating		Main business		Share holding		
Name	place	Registration	country	Nature	proportion Direct	(%) Indirect	Method
Harbin Boiler Company Limited	Harbin	Harbin	China	Manufacturing	92.08		Shareholder investment
Harbin Electric Machinery Co., Ltd.	Harbin	Harbin	China	Manufacturing	89.63		Shareholder investment
Harbin Turbine Co., Ltd.	Harbin	Harbin	China	Manufacturing	70.91		Shareholder investment
Harbin Electric International Co., Ltd.	Harbin	Harbin	Pakistan, Ecuador, Turkey, etc.	Manufacturing	100		Investment
Harbin Power Equipment National Engineering Research Centre Co., Ltd	Harbin	Harbin	China	Service industry	75		Investment
Harbin Power Technology & Trade Inc <i>. (Note 1)</i>	Harbin	Harbin	China	Export trade	55.56	41.82	Investment
Harbin Electric Group (Qinhuangdao) Heavy Equipment Co., Ltd. <i>(Note 2)</i>	Qinghuangdao	Qinghuangdao	China	Manufacturing	34.15	55.45	Investment
Harbin Electric Power Equipment Co., Ltd.	Harbin	Harbin	China	Manufacturing	100		Investment
HE Harbin Power Plant Valve Co., Ltd.	Harbin	Harbin	China	Manufacturing	100		Investment
Harbin Electric Corporation Finance Co., Ltd. <i>(Note 3)</i>	Harbin	Harbin	China	Finance	55.00	33.16	Business combination under the same contro

(In addition to the special note, the unit of amount is CNY)

VIII. EQUITY IN OTHER ENTITIES (CONTINUED)

(I) Equity in subsidiaries (Continued)

^{1.} The composition of enterprise groups (Continued)

Name	Main operating place	Registration	Main business country	Nature	Share holding proportion <i>(%)</i>		Method
					Direct	Indirect	
Chengdu Sanliya Technology Co., Ltd. <i>(Note 4)</i>	Chengdu	Chengdu	China	Manufacturing	40.7		Liquidation
Shenzhen Ha Dynamic Huihua Industry & Trade Co., Ltd. <i>(Note 5)</i>	Shenzhen	Shenzhen	China	Trade	60		Investment
Harbin Electric (H.E) Corporation	Harbin	Harbin	China	Other machinery and electronics wholesale	100		Business combination under the same control
Hadian Corporation Shanxi Environmental Protection Engineering Co., Ltd.	Yuncheng	Yuncheng	China	Water, environmental and public facilities management	51	45.12	Investment

The list of directors of the company's major subsidiaries is as follows:

Liu Zhiquan, Zhang Wei, Zhang Yanjun, Fan Xianfeng, Tian Zhenquan, Wang Qianzhuang, Che Dongguang, Xu Wei, Sun Baohong, Tao Xingming, Qu Xianwei, Li Guoqiang, Wu Hao, Zhang Zhenjiang, Wang Yue, Li Changbao, Yao Hongwei, Cheng Yue, Yu Haoyang, Zhong Weibin, Li Weidong, Li Mengqi, Zhang Jie, Jiang Qinghai, Wang Gui, Yang Qiguo, Zhang Hongtao, Gao Chao, Wang Xiaoqun, Qu Aimin, Chi Ming, Guo Yu, Wang Xiaotong, Wang Xiaohong, Zhang Liwei, Wang Shouge, Chen Jun, Gao Xuguang, Saipeng, Song Zhaoyuan,Xie Jingdong,Yang Yulong,Liu Yuqiang,Xu Ying,Liu Limin,Chen Maoyi,Wu Jun,Ding Yuda,Zhang Jingbin,Wang Yutian,Zhang Dejun,Liang Chunlin,Qiu Wen,Zou Xuesong,Sun Hongshuang and others.

VIII. EQUITY IN OTHER ENTITIES (CONTINUED)

(I) Equity in subsidiaries (Continued)

1. The composition of enterprise groups (Continued)

The proportion of shares held by a subsidiary differs from the proportion of voting rights:

- The shareholding structure of Harbin Power Technology Trade Co., Ltd. is 55.55% held by the company. Harbin Electric International Engineering Co., Ltd., a subsidiary of the company, holds 27.77% of the shares. Harbin Electric Machinery Co., Ltd., Harbin Boiler Factory Co., Ltd. and Harbin Steam Turbine Factory Co., Ltd. holds 5.56% each, and the company holds 97.38%.
- The shareholding structure of Harbin Electric Group (Qinhuangdao) Heavy Equipment Co., Ltd. is 34.15% held by the company. The subsidiaries of Harbin Electric Machinery Co., Ltd., Harbin Boiler Factory Co., Ltd. and Harbin Steam Turbine Factory Co., Ltd. each hold shares. 21.95%, 89.60% of the company's merger shares.
- 3. The shareholding structure of Harbin Electric Group Finance Co., Ltd. is 55.00% held by the company. Harbin Electric International Engineering Co., Ltd., a subsidiary of the Company, holds 18.00% of the shares. Harbin Electric Machinery Co., Ltd., Harbin Boiler Factory Co., Ltd. and Harbin Steam Turbine Factory Co., Ltd. holds 6.00% each, and the company holds 88.16% of the shares.

The basis for holding half or less of the voting rights but still controlling the investee, and holding more than half of the voting rights but not controlling the investee:

4. The equity structure of Chengdu Sanliya Technology Co., Ltd. is 40.70% of the shares held by the company and 40.70% of the shares are entitled to voting. As the company's directors are more than half of its board members, it controls the formation of the company.

(In addition to the special note, the unit of amount is CNY)

VIII. EQUITY IN OTHER ENTITIES (CONTINUED)

(I) Equity in subsidiaries (Continued)

2. Important non-wholly-owned subsidiaries

Name	Share holding of minority shareholders <i>(%)</i>	Gain and loss attributable to minority shareholders during the current period	Distribute dividends to minority shareholders in this period	Balance of Minority Interests at the End of the Period
Harbin Electric Machinery Co., Ltd.	10.37	2,962,129.01	463,002.77	545,932,566.49
Harbin Boiler Company Limited	7.92	14,619,560.64	4,244,130.00	461,470,522.03
Harbin Turbine Co., Ltd.	29.09	1,498,204.66		8,950,812.99
Harbin Electric Corporation Finance				
Company Limited	9.00	15,627,859.16	27,000,000.00	173,428,062.08

3. Major non-wholly-owned subsidiary's major financial information

	Closing balance					
Subsidiary's name	Current asset	Non-current asset	Total asset	Current liabilities	Non-current liabilities	Total liabilities
Harbin Electric Machinery Co., Ltd.	10,016,741,264.15	1,731,974,128.75	11,748,715,392.90	6,187,910,897.84	296,266,727.54	6,484,177,625.38
Harbin Boiler Company Limited	16,171,678,617.49	1,926,171,653.20	18,097,850,270.69	11,876,201,512.78	360,678,289.37	12,236,879,802.15
Harbin Turbine Co., Ltd. Harbin Electric Corporation Finance	9,258,213,246.30	2,147,774,247.65	11,405,987,493.95	11,112,173,064.45	263,045,048.32	11,375,218,112.77
Company Limited	10,067,827,591.59	2,401,548,555.19	12,469,376,146.78	10,542,397,679.23		10,542,397,679.23

	Opening balance					
					Non-current	
Subsidiary's name	Current asset	Non-current asset	Total asset	Current liabilities	liabilities	Total liabilities
Harbin Electric Machinery Co., Ltd.	10,490,823,587.40	1,801,738,581.52	12,292,562,168.92	6,756,004,877.38	297,120,641.27	7,053,125,518.65
Harbin Boiler Company Limited	18,749,066,406.17	1,883,282,508.24	20,632,348,914.41	14,599,932,353.09	310,304,139.72	14,910,236,492.81
Harbin Turbine Co., Ltd.	9,794,830,023.87	2,255,535,355.09	12,050,365,378.96	11,901,780,374.67	125,219,559.21	12,026,999,933.88
Harbin Electric Corporation Finance						
Company Limited	14,040,276,749.79	779,739,011.95	14,820,015,761.74	12,76 gs75Td,74710.	357 0 ISQBT.761.80	24j8511.22.99 Tw -72.4

VIII. EQUITY IN OTHER ENTITIES (CONTINUED)

(I) Equity in subsidiaries (Continued)

3. Major non-wholly-owned subsidiary's major financial information (Continued)

	Amount for this period						
Subsidiary's name	Operating income	Net profit	Total comprehensive income	Cash flow from operating activities			
Harbin Electric Machinery Co., Ltd.	3,751,901,632.19	28,564,407.00	28,564,407.00	898,401,430.76			
Harbin Boiler Company Limited	7,044,365,518.45	186,520,492.48	186,520,492.48	-475,981,061.89			
Harbin Turbine Co., Ltd.	4,700,442,718.76	5,150,239.48	5,150,239.48	-410,584,118.89			
Harbin Electric Corporation Finance							
Company Limited	485,520,811.01	173,642,879.52	174,134,129.52	-4,240,206,294.16			

	Amount for previous period						
Subsidiary's name	Operating income	Net profit	Total comprehensive income	Cash flow from operating activities			
		Net pront	Income	activities			
Harbin Electric Machinery Co., Ltd.	3,546,878,139.25	29,662,689.14	29,662,689.14	349,981,865.72			
Harbin Boiler Company Limited	8,679,103,061.65	298,044,238.05	298,044,238.05	-820,381,815.30			
Harbin Turbine Co., Ltd.	6,103,657,734.41	103,178,857.61	103,178,857.61	-938,163,638.30			
Harbin Electric Corporation Finance							
Company Limited	458,653,543.63	198,669,768.59	219,622,234.90	-818,606,504.20			

(II) Equity in joint venture arrangements or associates

1. Important associates

	Main operation			Share hold	ling (%)	Accounting for investments in joint ventures or
Name	location Regis	Registration	Nature	Direct	Indirect	associates method
GE-Ha Power Energy Services (Qinhuangdao) Co., Ltd.	Qinhuangdao	Qinhuangdao	Energy service	41		Equity method
Huludao Binhai Electric Power Co., Ltd.	Huludao	Huludao	manufacturing	50		Equity method

(In addition to the special note, the unit of amount is CNY)

VIII. EQUITY IN OTHER ENTITIES (CONTINUED)

(II) Equity in joint venture arrangements or associates (Continued)

2. Major Financial Information of Important Joint Ventures

	GE-Ha Power Energy Services (Qinhuangdao) Co., Ltd.		
Item	Closing balance	Opening balance	
Current assets	335,447,251.96	333,786,606.36	
Including: cash and cash equivalents	000,447,201.00	333,700,000.30	
Non-current assets	106,858,194.16	104,391,019.73	
		101,071,017.70	
Total assets	442,305,446.12	438,177,626.09	
Current liabilities	149,146,969.12	107,845,951.62	
Non-current liabilities			
Total liabilities	149,146,969.12	107,845,951.62	
Interest of minority shareholders			
Attributable to the equity of the parent company	328,872,987.96	330,331,674.47	
Share of net assets by shareholding	134,837,925.10	135,435,986.53	
Adjustment items			
– Goodwill			
- Unrealized profit of internal transaction			
– Others			
Book value of equity investment in joint ventures	134,837,925.10	135,003,849.87	
The fair value of equity investment in joint ventures with open bids			
Operating income	316,413,120.97	282,443,110.84	
Financial expense	-4,291,953.56	-1,872,687.75	
Income tax expense	26,965,129.85	17,709,280.65	
Net profits	73,419,204.01	59,674,236.13	
Discontinued operating net profit			
Other comprehensive income			
Total comprehensive income	73,419,204.01	59,674,236.13	
Dividends from joint ventures received during the current			
year	16,919,554.00	17,767,425.00	

VIII. EQUITY IN OTHER ENTITIES (CONTINUED)

(II) Equity in joint venture arrangements or associates (Continued)

2. Major Financial Information of Important Joint Ventures (Continued)

	Huludao Binhai Electric Power Co., Ltd.			
Items	Closing balance	Opening balance		
Current asset	76,255,087.90	76,255,087.90		
Non-current asset	28,557,819.81	28,557,819.81		
Total asset	104,812,907.71	104,812,907.71		
Current liabilities	2,282,109.49	2,282,109.49		
Non-current liabilities				
Total liabilities	2,282,109.49	2,282,109.49		
Equity of minority shareholders				
Attributable to the equity of the parent company	102,530,798.22	102,530,798.22		
Share of net assets by shareholding	51,265,399.11	51,265,399.11		
Adjustment items				
– Goodwill				
 – Unrealized profit from the internal transaction 				
- Others				
Book value of equity investment in associates	49,898,970.38	49,898,970.38		
The fair value of the equity investment of an associated				
company that has a public quotation				
Operating income				
Net profits				
Discontinued operating net profit				
Other comprehensive income				
Total comprehensive income				
Dividend from the joint venture				

(In addition to the special note, the unit of amount is CNY)

VIII. EQUITY IN OTHER ENTITIES (CONTINUED)

(II) Equity in joint venture arrangements or associates (Continued)

3. Summary financial information of unimportant joint ventures and associates

Items	Closing balance	Opening balance
Joint venture:		
Total investment book value	21,369,164.37	18,086,294.53
Total amount basis on the Proportion of share hold		
– Net profit	3,730,774.62	1,894,324.50
- Other comprehensive income		
- Total comprehensive income	3,730,774.62	1,894,324.50

IX. RELATED RISKS OF FINANCIAL INSTRUMENTS

The company faces various financial risks in the course of its operations: credit risk, market risk and liquidity risk. The board of directors of the company is fully responsible for the determination of risk management objectives and policies and bears ultimate responsibility for risk management objectives and policies. The company's internal auditors also audit the risk management policies and procedures and report the findings to the audit committee.

The overall goal of the company's risk management is to formulate a risk management policy that minimizes risks without excessively affecting the company's competitiveness and resilience.

(I) Credit risks

Credit risk refers to the risk that one party to a financial instrument fails to perform its obligations and causes financial losses to the other. The company is mainly facing customer credit risk caused by credit sales. Before the signing of the new contract, the company will evaluate the credit risk of the new customer, including the external credit rating and, in some cases, the bank credit certificate (when this information is available). The company sets a credit limit for each customer, which is the maximum amount that does not require additional approval. The company's major customers are clients at the border and have handled the export business credit insurance for the accounts receivable of the major customers.

The company ensures that the company's overall credit risk is within control of the company through quarterly monitoring of existing customer credit ratings and monthly review of accounts receivable aging analysis. When monitoring the customer's credit risk, they are grouped according to their credit characteristics. Customers rated as "high-risk" will be placed on the list of restricted customers, and the company can only sell them on the premise of additional approval, otherwise they must be required to pay in advance.

IX. RELATED RISKS OF FINANCIAL INSTRUMENTS (CONTINUED)

(II) Market risks

The market risk of financial instruments refers to the risk that the fair value or future cash flow of financial instruments fluctuates due to changes in market prices, including foreign exchange risk, interest rate risk and other price risks.

(1) Interest rate risk

Interest rate risk refers to the risk that the fair value or future cash flow of a financial instrument will fluctuate due to changes in market interest rates. The interest rate risk faced by the company mainly comes from short-term bank borrowings. The bank borrowed CNY 115,600,000.00 which was calculated by the company at the same national standard interest rate for the same period or a certain percentage of interest rate. Under the assumption that other variables are unchanged, when the rate of interest changes reasonably and the possible 100% benchmark point changes, it will not have a significant impact on the company's total profit and shareholders' equity.

(2) Foreign exchange risk

Foreign exchange risk refers to the risk that the fair value or future cash flow of a financial instrument will fluctuate due to changes in foreign exchange rates. The company's exposure to foreign exchange risk is mainly related to US Dollars, Euros, Hong Kong Dollars, and British Pounds, with the exception of Harbin Electric International Engineering Co., Ltd., a subsidiary of the Company, which purchases and sells US Dollars, Euros, Hong Kong Dollars, and other major business activities

(III) Liquidity risk

Liquidity risk refers to the risk of shortage of funds when an enterprise fulfills its obligations to settle cash or other financial assets. The company's policy is to ensure that it has sufficient cash to repay the debts due. Liquidity risk is centrally controlled by the company's financial department. The financial department ensures that the company has sufficient funds to repay the debt under all reasonably predicted circumstances by monitoring the cash balance, the securities that can be realised at any time, and rolling forecasts of the cash flow for the next 12 months.

(In addition to the special note, the unit of amount is CNY)

IX. RELATED RISKS OF FINANCIAL INSTRUMENTS (CONTINUED)

(III) Liquidity risk (Continued)

The analysis of the financial assets and financial liabilities held by the company based on the maturity period of the undiscounted residual contractual obligations is as follows:

	Within 1 year
Financial assets and liability:	
Monetary funds	12,543,251,700.19
Note receivables	3,112,281,635.68
Account receivables	11,238,171,927.04
Other receivables	1,500,449,011.44
Short-term borrowings	1,572,908,534.19
Note payables	5,836,028,015.25
Account payables	13,215,819,754.05
Wages and salaries	296,206,737.79
Other payables	273,191,841.18
Non-current liabilities due within one year	
Other non-current liabilities	188,548.80

X. FAIR VALUE DISCLOSURE

Input values used for fair value measurement are divided into three levels:

- The first-level inputs are unadjusted quotes for the same assets or liabilities that can be obtained on the measurement date in an active market.
- The second level input value is the input value that is directly or indirectly observable for the relevant assets or liabilities except for the first level input value.
- Level 3 inputs are unobservable inputs to related assets or liabilities.

The level to which the fair value measurement results belongs is determined by the lowest level of the input value that is of importance to the fair value measurement as a whole.

X. FAIR VALUE DISCLOSURE (CONTINUED)

(I) Closing fair value of assets and liabilities measured at fair value

		Fair value at the end of period				
		Level 1	Level 2	Level 3		
		Fair Value	Fair Value	Fair Value		
lte	n	Measurement	Measurement	Measurement	Tota	
1.	Continuing fair value measurement					
	(1) Other current assets					
	(a) Bank financial products					
	(2) Available-for-sale financial assets	49,955,000.00			49,955,000.00	
	(a) Debt instrument investment	49,955,000.00			49,955,000.00	
	(b) Equity instrument investment					
	(c) Others					
	(3) Other equity instrument investment	716,953,772.26			716,953,772.26	

XI. RELATED PARTY AND TRANSACTION

(The following amount units are CNY yuan unless otherwise specified)

(I) Parent company information

				Proportion of share	Proportion of voting
Parent company	Registration	Nature	Registered capital	holding	rights
			(ten thousand yuan)	(%)	(%)
Harbin Electric Corporation	Harbin	Power station equipment manufacturing and sales	198,818.10	60.41	60.41

(II) The company's subsidiary

For the details of this company's subsidiary, please refer to Note VIII. Interests in other subjects (I) Interests in Subsidiaries.

(III) Joint ventures and associates of Company

For details of the important joint ventures or associates of this company, see Note VIII. Interests in other entities. (II) Interests in joint arrangements or joint ventures.

(In addition to the special note, the unit of amount is CNY)

XI. RELATED PARTY AND TRANSACTION (CONTINUED)

(IV) Information of other related parties

Name	Relationship
Harbin Harbin Electric Industrial Development Corporation	Subsidiary controlled by the same parent company
Harbin Haguo Industrial Development Corporation	Subsidiary controlled by the same parent company
Harbin Haqi Industry Development Corporation	Subsidiary controlled by the same parent company
Harbin Sanlian Industrial Development Corporation	Subsidiary controlled by the same parent company
Harbin Electric Group Acheng Relay Co., Ltd.	Subsidiary controlled by the same parent company
Jiamusi Motor Factory Co., Ltd	Subsidiary controlled by the same parent company
Harbin Electric Corporation Jiamusi Electric Machine	Subsidiary controlled by the same parent company
Co., Ltd.	
Harbin Qingyuan Electric Material Co., Ltd.	Subsidiary controlled by the same parent company

(V) Transaction information for related party

The transaction price of the transaction between the company and the related party is the price agreed between the parties and is consistent with the transaction price of the non-related party.

1. Continuing Connected Transaction

The "Continuing Connected Transactions–management entrustment agreement" announcement issued by the Company on January 29, 2016, the "Continuing Connected Transaction–Product and Services Framework Agreement", "Continuing Connected Transaction–Financial Services Framework Agreement" announcement issued by the Company on December 9, 2016, "Continuing Connected Transactions" issued on February 22, 2017–Supplementary Announcement of Financial Services Framework Agreement" Agreement Announcement and Supplementary Agreement of Financial Services Framework Agreement" Announcement, the Company and Harbin Electric Group Co., Ltd. signed the "Management entrustment agreement", "Product and Services Framework Agreement", "Financial Services Framework Agreement" and its supplementary agreement, the validity of the above agreement respective From March 23, 2016 to March 22, 2019, January 1, 2017 to December 31, 2019, and December 31, 2016 to December 30, 2019.

XI. RELATED PARTY AND TRANSACTION (CONTINUED)

(V) Transaction information for related party (Continued)

- 1. Continuing Connected Transaction (Continued)
 - (1) Transaction information for products and services

	Amount for this	Amount for previous
Related party	period	period
Sales of goods		
- Company under the same control		5,562,974.47
– Associates		
Purchase		
 Company under the same control 	19,594,418.41	61,279,576.13
– Associates		
Service revenue		
 Company under the same control 	29,433.96	
Service expense		
 Company under the same control 	64,155,310.85	55,413,302.09

The above transaction (1) is a transaction under the "Continuing Connected Transaction – Product and Services Framework Agreement" and is a continuing connected transaction under the requirements of Chapter 14A of the Listing Rules.

(2) Interest paid on deposits

Related party	Amount for this period	Amount for previous period
Holding company	17,433,100.48	23,575,469.57
Company under the same control	1,117,992.61	1,194,144.74
Associates	3,642.99	10,239.37
Total	18,554,736.08	24,779,853.68

(In addition to the special note, the unit of amount is CNY)

XI. RELATED PARTY AND TRANSACTION (CONTINUED)

(V) Transaction information for related party (Continued)

1. Continuing Connected Transaction (Continued)

(3) Interest income from discounted Notes

	Amount for this	Amount for previous
Related party	period	period
Company under the same control	51,644.39	18,409.34
Total	51,644.39	18,409.34

(4) Fee and commission income

Related party	Amount for this period	Amount for previous period
Company under the same control	12,263.64	
Associates	149.01	9,091.93
Total	12,412.65	9,091.93

XI. RELATED PARTY AND TRANSACTION (CONTINUED)

(V) Transaction information for related party (Continued)

1. Continuing Connected Transaction (Continued)

(5) Entrusted loan interest income

	Amount for this	Amount for previous
Related party	period	period
Holding company		
Company under the same control	7,728,101.25	7,802,504.72
Total	7,728,101.25	7,802,504.72

The above transactions (2) to (5) are transactions under the "Continuing Connected Transactions – Financial Services Framework Agreement" and are continuing connected transactions under the requirements of Chapter 14A of the Listing Rules.

(6) Consignment management fees

Related party	Content of related party	Amount for this period	Amount for previous period
Harbin Electric Group Co., Ltd.	Commissioned agency fees	3,280,000.00	3,280,000.00
Total		3,280,000.00	3,280,000.00

The above transaction (6) is a transaction under the Continuing Connected Transactions – Entrusted Management Contracts and is a continuing connected transaction under Chapter 14A of the Listing Rules.

(In addition to the special note, the unit of amount is CNY)

XI. RELATED PARTY AND TRANSACTION (CONTINUED)

(V) Transaction information for related party (Continued)

1. Continuing Connected Transaction (Continued)

(7) Directors, Supervisors and Senior Management Compensation

The remuneration of each director, supervisor and senior management staff in 2018 is as follows:

Unit: CNY

Nam	e	Wages and other benefits	Retirement benefit plan contributions	Total
1. [Director			
	1) executive director			
,	Mr. Si Ze-fu			
	Mr. Wu Weizhang	618,530.00	96,499.00	715,029.00
	Mr. Zhang Yingjian	553,845.00	91,721.00	645,566.00
	Mr. Song Shichen	550,130.00	89,741.00	639,871.00
	Executive Director Subtotal	1,722,505.00	277,961.00	2,000,466.00
(2) Non-Executive Director			
	None			
(3) Independent Non-executive Director			
	Mr. Zhu Hongjie	60,000.00		60,000.00
	Mr. Hu Jianmin	60,000.00		60,000.00
	Mr. Yu Wenxing	60,000.00		60,000.00
	Mr. Tian Min (took office at 2018.3)	50,000.00		50,000.00
	Subtotal of independent non-executive directors	230,000.00		230,000.00
2. 3	Supervisors			
Ν	Mr. Feng Yongqiang (Pay stoppage at February 2018)	31,020.00	7,478.00	38,498.00
N	Mr. Chen Guang	372,480.00	75,435.00	447,915.00
N	Mr. Zhang Junquan	405,479.00	58,162.00	463,641.00
N	Vr. Zhang Wenming	367,524.00	33,444.00	400,968.00
M	Mr. Zhu Pengtao (took office at 2017.5.26)	198,764.00	40,589.00	239,353.00
0	Subtotals of supervisors	1,375,267.00	215,108.00	1,590,375.00

XI. RELATED PARTY AND TRANSACTION (CONTINUED)

(V) Transaction information for related party (Continued)

1. Continuing Connected Transaction (Continued)

(7) Directors, Supervisors and Senior Management Compensation (Continued)

			Retirement	
		Wages and other	benefit plan	
Name		benefits	contributions	Total
3.	Senior management			
	Mr. Liu Zhiquan	558,730.00	91,721.00	650,451.00
	Mr. Xie Weijiang (took office at 2018.11.9)	60,660.00	10,160.00	70,820.00
	Mr. Lv Zhiqiang (took office at 2018.11.9)	60,660.00	26,200.00	86,860.00
	Mr. Wang Dexing	727,100.00	209,100.00	936,200.00
	Mr. Zhang Haiquan	770,145.00	87,881.00	858,026.00
	Mr. Qu Zhe	770,145.00	87,881.00	858,026.00
	Mr. Ai Lisong (Company Secretary)	314,684.00	65,522.00	380,206.00
	Subtotals of senior managers	3,262,124.00	578,465.00	3,840,589.00
To	tal	6,589,896.00	1,071,534.00	7,661,430.00

(In addition to the special note, the unit of amount is CNY)

XI. RELATED PARTY AND TRANSACTION (CONTINUED)

(V) Transaction information for related party (Continued)

1. Continuing Connected Transaction (Continued)

(7) Directors, Supervisors and Senior Management Compensation (Continued)

Among the five highest paid individuals, one (year 2017: 1) was also a senior executive of the company and their remuneration was disclosed as above. The total remuneration of the remaining 4 (year 2017: 4) persons is as follows:

Unit: CNY

			Retirement		
		Wages and	benefit plan		
S/N	Position	other benefits	contributions	Total	
The First	President of Harbin Boiler Co., Ltd	1,024,500.00	190,688.00	1,215,188.00	
The Second	Harbin Boiler Co., Ltd. Vice Chairman and General Manager	982,600.00	189,581.00	1,172,181.00	
The Third	Deputy General Manager of Harbin Boiler Co., Ltd.	823,700.00	139,004.00	962,704.00	
The Fourth	Secretary of the Disciplinary Committee of Harbin Boiler Co., Ltd.	806,900.00	147,367.00	954,267.00	
Total		3,637,700.00	666,640.00	4,304,340.00	

The above transaction (7) is a continuing connected transaction waived under Rule 14A.33 of the Listing Rules.

2. Connected Transaction

On September 4, 2017, the company issued "announcement (1) Connected Transaction in respect of the proposed issue of new domestic shares under the specific mandate and (2) proposed amendments to the articles of association." The company and the Harbin Electric Group Co., Ltd. signed a "Shares Purchase Agreement for Domestic Shares". The details are as follows:

Related party	Current period	Prior period
Hackin Electric Ocean anticer		1 270 000 000
Harbin Electric Corporation		1,270,000,000

The above transaction is a connected transaction under the provisions of Chapter 14A of the Listing Rules.

XI. RELATED PARTY AND TRANSACTION (CONTINUED)

(VI) Accounts receivable and payable for related party

1. Accounts receivable

		Closing b	alance	Opening balance		
			Bad debt		Bad deb	
Items	Related party	Book balance	allowance	Book balance	allowanc	
Account						
receivables						
	Harbin Electric Corporation Jiamusi Electric			40,000.00		
Doumontin	Machine Co., Ltd					
Payment in						
advanced	Harbin Hagua Industrial Davalanment Corporation	50,480,000.00		33,300,000.00		
	Harbin Haguo Industrial Development Corporation Harbin Haguo Industrial Development Corporation	50,460,000.00		55,500,000.00		
	Harbin Electric Group Acheng Relay Co., Ltd.	6,895,006.65		6,895,006.65		
	Harbin Haguo Power Station Spare Parts Co., Ltd.	0,033,000.03		1,003,995.00		
	Harbin Industrial Furnace Joint Venture	29,400.00		615,000.00		
	Harbin Electric Corporation Jiamusi Electric	207,200.00		5,777.00		
	Machine Co., Ltd	201,200.00		5,777.00		
Other						
receivables						
	Harbin Electric Corporation	162,095,125.59		162,095,125.59		
	Harbin Hadian Industrial Development	20,000,000.00		62,982,138.98		
	Corporation					
	Harbin Sanlian Industrial Development	2,000,000.00		4,200,000.00		
	Corporation					
	Harbin Electric Corporation Jiamusi Electric	100,000.00		3,003,751.55		
	Machine Co., Ltd					
	Harbin Electric Group Acheng Relay Co., Ltd	9,809,479.54		1,077,707.44		
	Harbin Huitong Electric Power Engineering Co.,			280,310.65		
	Ltd.					
	Harbin Hadian Gas Station Co., Ltd			119,981.70		
	Harbin Haguo Boiler Container Engineering Co.,			69,389.37		
	Ltd					
	Harbin Industrial Furnace Joint Venture			29,400.00		
	Harbin Harbin Industry Comprehensive Service			26,540.28		
Interest	Management Co., Ltd					
Interest						
payables	Harbin Hagua Industrial Davalanment Correction			220.250.00		
	Harbin Haguo Industrial Development Corporation			239,250.00		

(In addition to the special note, the unit of amount is CNY)

XI. RELATED PARTY AND TRANSACTION (CONTINUED)

(VI) Accounts receivable and payable for related party (Continued)

2. Account payable Items

		Book ba	alance
Items	ems Related party		Opening balanc
Deposit taking			
	Harbin Electric Corporation	1,549,328,422.43	643,164,117.7
	Harbin Hadian Industrial Development Corporation	95,251,839.85	66,762,998.9
	Harbin Haguo Industrial Development Corporation	19,275,064.76	35,394,557.9
	Jiamusi Motor Factory Co., Ltd.	3,534,562.55	8,451,289.6
	Harbin Electric Group Acheng Relay Co., Ltd.	3,723,293.86	8,162,193.1
	Harbin Insulation Material Factory	1,274,175.73	6,206,267.1
	Harbin Motor Factory Hospital	60,722.05	5,922,789.0
	Harbin Haqi Industrial Development Corporation	4,071,505.00	5,669,531.0
	Harbin Electric Corporation Jiamusi Electric Machine	5,039,092.12	5,011,446.6
	Co., Ltd		
	Harbin Sanlian Industrial Development Corporation	2,267,972.84	2,943,617.9
	Harbin Turbine Co., Ltd Hospital	575,963.19	2,824,316.4
	Harbin Boiler Co., Ltd Hospital	674,427.35	2,818,879.9
	Harbin Hadian Metal Component Co., Ltd.	3,428,683.61	2,484,545.6
	Harbin Harbin Hospital Management Co., Ltd.	1,509,305.86	2,078,674.5
	Harbin Hadian Property Management Co., Ltd.	5,338,887.61	1,480,628.4
	Harbin Haqi Industry Comprehensive Service	2,330,486.05	1,290,320.3
	Management Co., Ltd.		
	Heilongjiang Hadian Multi-energy Hydropower		897,146.8
	Development Co., Ltd.		
	Harbin Electric Machinery Kindergarten	839,427.92	739,552.2
	Harbin Industrial Kiln Joint Venture Company	37.82	408,019.1
	Harbin Hapot Power Station Spare Parts Co., Ltd.	3,010,986.72	211,556.7
	Harbin Qingyuan Electrical Material Co., Ltd.		96,579.6
	Harbin Haguo Industrial Development Corporation	29,681.15	5,825.4
	Kindergarten		
	Harbin Hadian Material Distribution Corporation	75.82	2,894.9

XI. RELATED PARTY AND TRANSACTION (CONTINUED)

(VI) Accounts receivable and payable for related party (Continued)

2. Account payable Items (Continued)

		Book balance			
Items	Related party	Closing balance	Opening balance		
Account payables					
	Harbin Hadian Metal Component Co., Ltd.	10,492,501.44	10,622,444.87		
	Harbin Hapot Power Station Spare Parts Co., Ltd.		6,565,595.05		
	Harbin Electric Group Acheng Relay Co., Ltd.	5,236,214.79	5,369,155.79		
	Harbin Hadian Material Distribution Corporation	3,601,065.16	4,316,915.12		
	Harbin Huitong Power Engineering Co., Ltd.		2,686,460.92		
	Harbin Hadian Property Management Co., Ltd.	614,341.75	1,787,920.00		
	Harbin Haguo Industrial Development Corporation		1,632,910.00		
	Harbin Industrial Kiln Joint Venture Company	209,741.00	1,075,218.64		
	Jiamusi Motor Co., Ltd.	775,098.51	702,835.51		
	Harbin Hagi Industrial Development Corporation	300,981.30	640,981.30		
	Harbin Haguo Boiler Engineering Technology Co., Ltd.		625,400.00		
	Harbin Berg Electric Equipment Structure Co., Ltd.	102,430.65	278,008.65		
	Harbin Qingyuan Electrical Material Co., Ltd.		128,502.43		
	Harbin Hadian Industrial Development Corporation	5,158.50	111,158.50		
	Harbin Haguo Pengbo Economic and Trade Co., Ltd.	457,852.39			
Note payables	5 5 .	ŕ			
1 5	Harbin Industrial Furnace Joint Venture	1,318,618.87	503,674.00		
	Harbin Hadian Industrial Development Corporation	316,188.00			
	Harbin Hagi Industrial Development Corporation	300,000.00			
Other receivables	· · · · · · · · · · · · · · · · · · ·	,			
	Harbin Electric Corporation	478,000.00	8,820,251.60		
	Harbin Haqi Industrial Development Corporation	2,449,341.75	2,016,059.07		
	Harbin Haqi Industry Comprehensive Service	_,,.	89,123.00		
	Management Co., Ltd.		- ,		
	GE-Ha Power Energy Services (Qinhuangdao) Co., Ltd.	600,000.00			
Interest payables					
	Harbin Electric Corporation		4,086,954.84		
	Harbin Electric Corporation Jiamusi Electric Machine		143,550.00		
	Co., Ltd		110,000.00		
	Harbin Haguo Industrial Development Corporation		31,556.25		
	Harbin Sanlian Industrial Development Corporation		8,680.00		

(In addition to the special note, the unit of amount is CNY)

XI. RELATED PARTY AND TRANSACTION (CONTINUED)

(VII) Related party commitments

None

(VIII) Others

None

XII. COMMITMENTS AND CONTINGENCIES

(I) Important commitments

1. Has signed a contract but has not made a commitment to purchase and build assets

As of December 31, 2018, the company still has a large contractual expenditure of CNY 24,615.01 that has been signed but has not incurred purchase and construction assets. The details are as follows:

Company	Unpaid contract amount	Expected investment period
	(ten thousand yuan)	
Harbin Electric Co., Ltd. (headquarters)	2,188.52	2019
Harbin Steam Turbine Works Co., Ltd.	5,468.48	2019
Harbin Electric Machinery Factory Co., Ltd.	3,260.40	2019
Harbin Electric Power Equipment Co., Ltd.	13,697.61	2019
Total	24,615.01	

XII. COMMITMENTS AND CONTINGENCIES (CONTINUED)

(II) Contingencies

1. In-group and out-group guarantees

		Guaranteed			Anti-guarantee	9	Increasing in	Situation of Overdue	Sued		
No.	Guarantee company	Name	Nature	Method	Category	method	Amount	this year	Guaranteed	situation	situation
	Total						0.005 400 477 40	017 010 05/ /7			
1	Harbin Electric Machinery Co., Ltd.	Harbin Turbino Co. Ltd	State-owned	joint responsibility	Performance	No counter	2,035,420,477.68 330,000,000.00	917,210,956.67 0.00	Normal	None	None
I	riarbin Liectric Machinery CO., Ltd.	Haibiii Turbiile CO., Llu	enterprises	guarantee	quarantee	guarantee	330,000,000.00	0.00	operation	NULIC	NULIC
2	Harbin Electric Machinery Co., Ltd.	Harbin Electric Machinery Factory	State-owned	joint responsibility	Performance	No counter	130.000.000.00	0.00	Normal	None	None
2	Harbin Electric Machinery Co., Etc.	(Zhenjiang) Co., Ltd.	enterprises	quarantee	quarantee	guarantee	130,000,000.00	0.00	operation	NULLE	NUIC
3	Harbin Turbine Co., Ltd.	Harbin Boiler Company Limited	State-owned	joint responsibility	Performance	No counter	174.870.800.00	14.716.200.00	Normal	None	None
5	Harbin Farbine ou., Eta.	narbin bolici company Elinica	enterprises	quarantee	quarantee	guarantee	114,010,000.00	14,710,200.00	operation	NOTIC	NUIIC
4	Harbin Electric Co., Ltd.	Harbin Electric International Co., Ltd.	State-owned	joint responsibility	Performance	No counter	70.473.875.00	0.00	Normal	None	None
т	Harbin Electric ou., Eta.	Harbin Electric International 66., Etc.	enterprises	quarantee	quarantee	guarantee	10,413,013.00	0.00	operation	NOTIC	NUIIC
5	Harbin Electric Co., Ltd.	Harbin Electric International Co., Ltd.	State-owned	joint responsibility	Performance	No counter	155.386.300.00	0.00	Normal	None	None
J	Harbin Electric Co., Etu.	Harbin Electric International Co., Etc.	enterprises	quarantee	quarantee	guarantee	133,300,300.00	0.00	operation	NULLE	NUIC
6	Harbin Electric Co., Ltd.	Harbin Electric International Co., Ltd.	State-owned	joint responsibility	Performance	No counter	175,061,534.22	0.00	Normal	None	None
0	Harbin Electric Co., Etu.	Harbin Electric International Co., Etc.	enterprises	quarantee	quarantee	quarantee	173,001,334.22	0.00	operation	NULLE	NUTIC
7	Harbin Electric Co., Ltd.	Harbin Electric International Co., Ltd.	State-owned	joint responsibility	Other guarante	5	21,007,384.14	0.00	Normal	None	None
/	Harbin Electric Co., Etu.	Harbin Electric International Co., Etc.	enterprises	quarantee	Other guarante	quarantee	21,007,304.14	0.00	operation	NULLE	NUTIC
8	Harbin Electric Co., Ltd.	Harbin Electric International Co., Ltd.	State-owned	joint responsibility	Other guarante	5	30.175.665.99	0.00	Normal	None	None
0	Haibin Liculu Cu., Liu.	Halbin Electric International Co., Etc.	enterprises	guarantee	Other guarante	guarantee	30,173,003.77	0.00	operation	NULIC	NULLE
9	Harbin Electric Co., Ltd.	Harbin Electric International Co., Ltd.	State-owned	joint responsibility	Other guarante	0	7.548.136.28	0.00	Normal	None	None
7	Harbin Electric Co., Etu.	Harbin Electric International Co., Etc.	enterprises	quarantee	Other guarante	guarantee	7,340,130.20	0.00	operation	NULLE	NUTIC
10	Harbin Electric Co., Ltd.	Harbin Electric International Co., Ltd.	State-owned	joint responsibility	Other guarante	0	7.548.136.28	0.00	Normal	None	None
10	Harbin Electric Co., Etu.	Harbin Electric International Co., Etc.	enterprises	quarantee	Other guarante	guarantee	7,340,130.20	0.00	operation	NULLE	NUIC
11	Harbin Electric Co., Ltd.	Harbin Electric International Co., Ltd.	State-owned	joint responsibility	Other guarante	0	20.615.296.10	0.00	Normal	None	None
11	Harbin Electric Co., Etu.	Harbin Electric International Co., Etc.	enterprises	quarantee	Other guarante	guarantee	20,013,270.10	0.00	operation	NULLE	NUTIC
12	Harbin Electric Co., Ltd.	Harbin Electric International Co., Ltd.	State-owned	joint responsibility	Performance	No counter	558,657,400.38	558,657,400.38	Normal	None	None
12	Harbin Electric Co., Etu.	Harbin Electric International Co., Etc.	enterprises	quarantee	quarantee	guarantee	330,037,400.30	330,037,400.30	operation	NULLE	NUTIC
13	Harbin Electric Co., Ltd.	Harbin Electric International Co., Ltd.	State-owned	joint responsibility	Performance	No counter	10.164.428.72	10.164.428.72		None	None
15	Harbin Electric ou., Eta.	Harbin Electric International 66., Etc.	enterprises	quarantee	quarantee	guarantee	10,104,420.72	10,104,420.72	operation	NONC	NUIIC
14	Harbin Electric Co., Ltd.	Harbin Electric International Co., Ltd.	State-owned	joint responsibility	Performance	No counter	7,561,361.40	7,561,361.40	Normal	None	None
17	Harbin Electric ou., Eta.	Harbin Electric International 66., Etc.	enterprises	quarantee	quarantee	guarantee	7,001,001.40	7,001,001.40	operation	NOTIC	None
15	Harbin Electric Co., Ltd.	Harbin Electric International Co., Ltd.	State-owned	joint responsibility	Other guarante	0	326.111.566.17	326.111.566.17		None	None
15	Harbin Electric ou., Eta.	Harbin Electric International 66., Etc.	enterprises	quarantee	other guarante	guarantee	320,111,300.17	320,111,300.17	operation	NOTIC	None
16	HE Harbin Power Plant Valve Co.	Harbin Electric Power Equipment	State-owned	joint responsibility	Performance	No counter	4.290.000.00	0.00	Normal	None	None
10	Ltd	Co., Ltd.	enterprises	quarantee	quarantee	guarantee	7,270,000.00	0.00	operation	NUTIC	110110
17	HE Harbin Power Plant Valve Co.	Harbin Electric Power Equipment	State-owned	joint responsibility	Performance	No counter	5.220.852.00	0.00	Normal	None	None
	Ltd	Co., Ltd.	enterprises	guarantee	quarantee	guarantee	0,220,002.00	0.00	operation	NUIC	NUNG
18	HE Harbin Power Plant Valve Co.	Harbin Electric Power Equipment	State-owned	joint responsibility	Performance	No counter	727.741.00	0.00	Normal	None	None
10	Itd	Co., I td.	enterprises	guarantee	quarantee	guarantee	121,141.00	0.00	operation	NULLE	NUNC

(In addition to the special note, the unit of amount is CNY)

XIII. EVENTS AFTER BALANCE SHEET DATE

After the 22nd meeting of the 8th Board of Directors reviewed and approved the 2018 profit distribution plan, the board of directors does not recommend to pay the company's final dividend of 2018.

XIV. OTHER IMPORTANT EVENTS

(I) Segment information

1. The determination basis and accounting policy of the report segment

According to the company's internal organizational structure, management requirements, and internal reporting system, six reporting divisions were identified: thermal power equipment and equipment divisions, hydropower equipment and equipment divisions, power station engineering service divisions, power plant auxiliary equipment and auxiliary products. Divisions, nuclear power product divisions, and AC & DC motors and other divisions. Each of the company's reporting divisions provides different products or services or operates in different regions. Since each segment requires different technologies or marketing strategies, the management of the company separately manages the operating activities of the various reporting segments and regularly evaluates the operating results of these reporting segments in order to decide to allocate resources to them and evaluate their performance.

Inter-segment transfer prices are determined on the basis of actual transaction prices, and expenses indirectly attributable to each segment are allocated among segments based on the proportion of income. Assets are allocated based on the operation of the segment and the location of the assets. Segment liabilities include liabilities that are attributable to the segment formed by the segment's operating activities. If the expenses related to liabilities shared by multiple operating segments are allocated to these operating segments, the shared liabilities are also allocated to these operating segments.

XIV. OTHER IMPORTANT EVENTS (CONTINUED)

(I) Segment information (Continued)

- 2. Report Division Financial Information
 - (1) Segment assets, liabilities and income

			Power station	Power station auxiliary			
	Thermal power	Hydropower host	engineering	equipment and		AC and DC motors	
Items	equipment	equipment	services	ancillary products	Nuclear products	and other	Total
Closing balance							
Reportable segment assets	38,060,046,043.09	4,981,546,381.13	5,900,713,218.18	2,224,798,407.05	5,918,287,179.76	6,783,336,804.67	63,868,728,033.88
Including: increase in amount of							
construction in progress in the current							
period	166,286,437.12	33,271,531.75		3,461,068.88	48,118,232.00	122,108,436.70	373,245,706.45
Purchased fixed assets and intangible							
assets	37,055,011.52	5,563,549.63	3,113,450.72	3,749,449.78	41,635,536.57	32,934,371.17	124,051,369.39
Reportable segment liabilities	30,909,471,437.62	2,886,382,078.26	5,424,335,500.65	1,612,693,371.77	4,168,102,585.60	5,536,702,477.71	50,537,687,451.61
Amount during this period							
Segment revenue							
Income form external customers	11,877,253,493.44	1,704,635,327.78	7,411,068,070.00	899,959,203.92	1,338,543,115.52	2,648,001,639.96	25,879,460,850.62
Income between segment	2,445,150,561.55					25,907,149.35	2,471,057,710.90
Reportable segment profits	14,322,404,054.99	1,704,635,327.78	7,411,068,070.00	899,959,203.92	1,338,543,115.52	2,673,908,789.31	28,350,518,561.52
Reportable segment gross profit	1,688,416,137.54	151,307,340.39	253,427,300.43	90,244,697.64	279,757,718.61	762,349,542.38	3,225,502,736.99

(In addition to the special note, the unit of amount is CNY)

XIV. OTHER IMPORTANT EVENTS (CONTINUED)

(I) Segment information (Continued)

2. Report Division Financial Information (Continued)

(1) Segment assets, liabilities and income (Continued)

			Power station	Power station auxiliary equipment			
	Thermal power	Hydropower host	engineering	auxiliary equipilient and ancillary		AC and DC motors	
Items	equipment	equipment	services	products	Nuclear products	and other	Total
	-1-1-	- 1-1-					
Opening balance							
Reportable segment assets	41,212,539,999.63	4,621,011,351.10	6,651,596,886.48	3,020,134,669.35	8,114,465,554.50	6,582,095,472.16	70,201,843,933.22
Including: increase in amount of							
construction in progress in the current							
period	205,698,456.10	11,100,895.65	15,746,976.00	12,736,227.18	502,590,983.75	81,402,678.44	829,276,217.12
Purchased fixed assets and intangible							
assets	39,551,824.68	18,813,052.57	205,009,241.96	985,708.73	25,456,422.56	39,193,899.47	329,010,149.97
Reportable segment liabilities	34,634,317,661.74	2,229,206,421.05	5,884,095,242.01	2,316,900,005.18	6,304,818,582.81	4,993,809,765.82	56,363,147,678.61
Amount during previous period							
Segment revenue							
Income from external customer	13,871,644,397.96	1,146,212,806.36	10,704,840,383.96	1,339,075,625.77	2,032,575,585.70	2,445,975,056.63	31,540,323,856.38
Income between segment	2,534,289,826.09		-141,400,613.00			22,799,084.22	2,415,688,297.31
Reportable segment revenue	16,405,934,224.05	1,146,212,806.36	10,563,439,770.96	1,339,075,625.77	2,032,575,585.70	2,468,774,140.85	33,956,012,153.69
Reportable segment gross profit	2,371,509,963.21	182,328,452.21	490,768,642.94	195,206,172.08	519,357,241.58	594,919,083.22	4,354,089,555.24

XIV. OTHER IMPORTANT EVENTS (CONTINUED)

(I) Segment information (Continued)

- 2. Report Division Financial Information (Continued)
 - (2) Segment assets, liabilities and income

Items	Closing balance	Opening balance
Asset		
Reportable segment assets	63,868,728,033.88	70,201,843,933.22
Offset relevant contacts between divisions	-19,044,229,265.34	-20,122,713,238.83
Reportable segment net assets	44,824,498,768.54	50,079,130,694.39
Deferred tax assets	490,142,216.40	430,581,741.83
Other non-current assets		
Financial assets at fair value through profit or loss		
Restricted and pledged bank loans		
Bank deposit	8,730,639,860.30	12,155,831,808.52
Central bank deposit	635,145,558.72	747,561,319.78
Cash and cash equivalents	50,694,420.76	107,033,625.67
Unallocated headquarters and company assets	1,810,861,851.34	1,317,953,882.79
Total assets	56,541,982,676.06	64,838,093,072.98
Liability		
Reportable segment liabilities	50,537,687,451.61	56,363,147,678.61
Offset relevant contacts between divisions	-12,683,916,496.00	-8,721,527,596.46
Net reportable segment liabilities	37,853,770,955.61	47,641,620,082.15
Taxes payable	374,043,503.79	240,442,949.52
Deferred income tax liabilities		7,280,974.79
Unallocated headquarters and corporate liabilities	2,005,137,618.23	806,597,387.90
Total liabilities	40,232,952,077.63	48,695,941,394.36

(In addition to the special note, the unit of amount is CNY)

XIV. OTHER IMPORTANT EVENTS (CONTINUED)

(I) Segment information (Continued)

- 2. Report Division Financial Information (Continued)
 - (2) Segment assets, liabilities and income (Continued)

	Amount for this	Amount for previous
Items	period	period
Revenue		
Income from external customers	25,879,460,850.62	31,540,323,856.38
Inter-segment revenue	2,471,057,710.90	2,415,688,297.31
Reportable segment revenue	28,350,518,561.52	33,956,012,153.69
Reportable segment gross profit	3,225,502,736.99	4,354,089,555.24
Offset segment losses	33,572,806.15	81,719,926.20
Reportable segment gross profit from customers		
outside the group	3,191,929,930.84	4,272,369,629.04
Long-term equity investment income accounted for		
by the equity method	33,832,648.30	26,360,761.31
Interest income	485,064,692.65	488,136,436.30
Chinese government grant	179,653,758.71	96,282,405.05
Financial assets at fair value through profit or loss		
for the current period		-11,399,680.48
Financial liabilities measured at fair value and		
whose changes are charged to profit or loss for		
the current period – cash flow hedges		
Interest expenses	145,030,891.91	266,495,807.13
Impairment losses for long-term assets such as		
fixed assets and intangible assets		29,642,866.59
Unallocated other income and net income	151,370,514.79	97,359,627.28
Unallocated headquarters and corporate expenses	3,739,966,519.15	4,329,604,099.85
Total profit	156,854,134.23	343,366,404.93

XIV. OTHER IMPORTANT EVENTS (CONTINUED)

Segment information (Continued) **(I)**

- 2. Report Division Financial Information (Continued)
 - (3) Regional information

	Revenue from ex	ternal customers
Items	2018	2017
1.Domestic (China)	18,482,059,253.38	20,937,172,169.16
2. Overseas:		
 Pakistan Islamic Community 	940,501,828.49	3,883,858,635.49
– Republic of Turkey	292,124,872.39	1,771,972,533.17
- The United Arab Emirates	5,275,085,949.28	1,687,649,086.59
 Republic of Ecuador 	382,959,581.28	1,164,629,635.62
 Bangladesh People's Republic 	139,432,199.33	617,243,022.29
 Republic of Indonesia 	66,947,781.02	314,662,168.56
- Other countries	300,349,385.45	1,163,136,605.50
Overseas subtotals	7,397,401,597.24	10,603,151,687.22
Total	25,879,460,850.62	31,540,323,856.38

(II) There are no other important issues that have an impact on investor decision-making in this period.

(In addition to the special note, the unit of amount is CNY)

XV. PARENT COMPANY FINANCIAL STATEMENT MAIN PROJECT NOTES

(The following amount units are CNY yuan unless otherwise specified)

(I) Notes receivable and accounts receivable

Item	Closing balance	Opening balance
Notes receivable	54,264,153.84	109,863,832.00
Accounts receivable	882,242,918.55	814,954,732.15
Total	936,507,072.39	924,818,564.15

1. Note receivables

(1) Category of note receivables

	(Closing balance			Opening balance				
		Bad debt			Bad debt				
Category	Book balance	allowance	Book value	Book balance	allowance	Book value			
Bank acceptance bill	47,770,000.00		47,770,000.00	109,863,832.00		109,863,832.00			
Commercial acceptance									
draft	6,494,153.84		6,494,153.84						
Total	54,264,153.84		54,264,153.84	109,863,832.00		109,863,832.00			

XV. PARENT COMPANY FINANCIAL STATEMENT MAIN PROJECT NOTES (CONTINUED)

(I) Notes receivable and accounts receivable (Continued)

- 2. Account receivables
 - (1) Category of account receivables

			Closing balance					Opening balance		
	Book balance		Bad debt a	allowance		Book balance	Book balance Bad debt allowance			
Category	Amount	Rate	Amount	Provision rate	Book value	Amount	Rate	Amount	Provision rate	Book value
		(%)		(%)			(%)		(%)	
Account receivables with significant	-						-		-	-
single amount and with separate										
provision for bad debts										
Receivables for provision for bad debts	1,145,527,296.60	100.00	263,329,378.05	22.99	882,197,918.55	1,055,134,925.97	99.99	240,265,193.82	22.77	814,869,732.15
based on a combination of credit risk										
characteristics										
Receivables with insignificant single	45,000.00				45,000.00	85,000.00	0.01			85,000.00
amounts but with separate provision										
for bad debts										
Total	1,145,572,296.60	-	263,329,378.05	-	882,242,918.55	1,055,219,925.97	-	240,265,193.82	-	814,954,732.15

In the portfolio, accounts receivable for bad debt provision according to aging analysis method:

		Closing balance		Opening balance				
	Account	Bad debt		Account	Bad debt			
Age	receivables	allowance	Provision rate	receivables	allowance	Provision rate		
Within 1 year	648,907,084.80	32,445,354.23	5.00	780,373,308.67	39,018,665.44	5.00		
1–2 years	304,288,486.50	76,072,121.62	25.00	48,638,470.52	12,159,617.63	25.00		
2–3 years	33,980,470.52	16,990,235.26	50.00	25,105,353.96	12,552,676.98	50.00		
3-4 years	25,105,353.96	20,084,283.17	80.00	108,403,995.25	86,723,196.20	80.00		
4-5 years	77,542,585.25	62,034,068.20	80.00	14,013,800.00	11,211,040.00	80.00		
Over 5 years	55,703,315.57	55,703,315.57	100.00	78,599,997.57	78,599,997.57	100.00		
Total	1,145,527,296.60	263,329,378.05		1,055,134,925.97	240,265,193.82			

(In addition to the special note, the unit of amount is CNY)

XV. PARENT COMPANY FINANCIAL STATEMENT MAIN PROJECT NOTES (CONTINUED)

(I) Notes receivable and accounts receivable (Continued)

- 2. Account receivables (Continued)
 - (2) Receivables that are not individually significant at the end of the period but are individually provisioned for bad debts:

	Closing balance							
bles	Account receivables	Bad debt						

Account receivables

XV. PARENT COMPANY FINANCIAL STATEMENT MAIN PROJECT NOTES (CONTINUED)

(I) Notes receivable and accounts receivable (Continued)

- 2. Account receivables (Continued)
 - (5) Receivables derecognized due to transfer of financial assets

No accounts receivable due to transfer of financial assets during the current period.

(6) Transfer of accounts receivable and continued involvement in the formation of assets and liabilities

The amount of assets and liabilities that have not been transferred during the current period and continue to be involved in the formation.

(II) Other receivables

Items	Closing balance	Opening balance
Interest receivable		
Dividend receivable	103,848,325.26	75,124,995.11
Other receivables	1,712,642,997.30	987,349,656.17
Total	1,816,491,322.56	1,062,474,651.28

1. Dividend receivable the mass balance

(In addition to the special note, the unit of amount is CNY)

XV. PARENT COMPANY FINANCIAL STATEMENT MAIN PROJECT NOTES (CONTINUED)

(II) Other receivables (Continued)

- 2. Other receivables
 - (1) Category of other receivables

			Closing balance					Opening balance		
	Book balanc		Bad debt a	allowance		Book balance Bad debt allowance			llowance	
Category	Amount	Rate	Amount	Provision rate	Book value	Amount	Rate	Amount	Provision rate	Book value
		(%)		(%)			(%)		(%)	
Other receivables that are individually	1,652,073,093.34	95.90			1,652,073,093.34	983,385,410.19	97.90	12,438,741.38	1.26	970,946,668.81
significant and individually provided										
for bad debt provision										
Other receivables with bad debt	26,927,135.05	1.56	4,205,971.56	15.62	22,721,163.49	13,318,739.89	1.33	2,842,449.37	21.34	10,476,290.52
provision according to credit risk										
characteristics										
Other receivables with insignificant	43,726,896.15	2.54	5,878,155.68	13.44	37,848,740.47	7,818,352.20	0.78	1,891,655.36	24.20	5,926,696.84
single amounts but with separate										
provision for bad debts										
Total	1,722,727,124.54	-	10,084,127.24	-	1,712,642,997.30	1,004,522,502.28	-	17,172,846.11	-	987,349,656.17

XV. PARENT COMPANY FINANCIAL STATEMENT MAIN PROJECT NOTES (CONTINUED)

(II) Other receivables (Continued)

- 2. Other receivables (Continued)
 - (2) Other receivables with significant single amount at the end of the period and separately provision for bad debts

		Closing	balance	
		Bad debt	Provision	
Other receivables	Other receivable	preparation	rate <i>(%)</i>	Provision reason
Harbin Electric Machinery Co., Ltd.	213,078,880.00			Related parties are
				not accrued
Harbin Boiler Company Limited	200,362,880.00			Related parties are
				not accrued
Harbin Power Technology & Trade	10,168,577.33			Related parties are
Inc.				not accrued
Harbin Turbine Co., Ltd.	290,684,896.97			Related parties are
				not accrued
Chengdu Sunny Asia Co., Ltd.	16,386,473.85			Related parties are
				not accrued
Harbin Electric Power Equipment	276,602,347.97			Related parties are
Co., Ltd.				not accrued
Harbin Power Group Harbin Power	21,669,316.10			Related parties are
Station Valve Co., Ltd.				not accrued
Harbin Electric Group	623,119,721.12			Related parties are
(Qinhuangdao) Heavy				not accrued
Equipment Co., Ltd.				
Total	1,652,073,093.34			

XV. PARENT COMPANY FINANCIAL STATEMENT MAIN PROJECT NOTES (CONTINUED)

(II) Other receivables (Continued)

2. Other receivables (Continued)

		Closing balance			Opening balance	
	Other	Bad debt			Bad debt	
Age	receivables	allowance	Provision rate	Other receivables	allowance	Provision rate
Within 1 year	19,865,750.16	993,287.50	5.00	9,257,523.87	463,353.19	5.00
1–2 years	4,831,215.87	1,207,803.97	25.00	2,234,005.49	558,501.37	25.00
2–3 years	442,322.49	221,161.25	50.00	8,293.45	4,146.73	50.00
3–4 years	8,293.45	6,634.76	80.00	12,345.00	9,876.00	80.00
4–5 years	12,345.00	9,876.00	80.00			
Over 5 years	1,767,208.08	1,767,208.08	100.00	1,806,572.08	1,806,572.08	100.00
Total	26,927,135.05	4,205,971.56		13,318,739.89	2,842,449.37	

(3) In the portfolio, other receivables with provision for bad debts based on aging analysis

XV. PARENT COMPANY FINANCIAL STATEMENT MAIN PROJECT NOTES (CONTINUED)

(II) Other receivables (Continued)

- 2. Other receivables (Continued)
 - (4) Other receivables with insignificant single amount at the end of the period and separately provision for bad debts

	Closing balance				
		Bad debt	Provision		
Other receivables	Other receivables	allowance	rate <i>(%)</i>		

264 HARBIN ELECTRIC COMPANY LIMITED hteDableoverability 0.14 /GS1 as 0.Tw 10.Tf 10.0.2.c1.33-44931e 46.6Other i

(In addition to the special note, the unit of amount is CNY)

XV. PARENT COMPANY FINANCIAL STATEMENT MAIN PROJECT NOTES (CONTINUED)

(II) Other receivables (Continued)

2. Other receivables (Continued)

(7)			, ,	1 I C
(7)	i ne top tive otner	receivables	by year-end	balance of arrears

Company	Nature	Closing balance	Age	Proportion of total accounts receivable at year-end balance	Impairment preparation Closing balance
				(%)	
Harbin Electric Group (Qinhuangdao) Heavy Equipment Co., Ltd.	Exchanged	623,119,721.12	1–2 years, 2–3 years, 3–4 years, 4–5 years, over 5 years	36.17	
Harbin Turbine Co., Ltd	Exchanged	290,684,896.97	Less than a years 4–5 years, over 5 years	16.87	
Harbin Electric Power Equipment Co., Ltd.	Exchanged	276,602,347.97	Less than a year, 1–2 years, 2–3 years, over 5 years	16.06	
Harbin Electric Machinery Co., Ltd.	Exchanged	213,078,880.00	Less than a year, 1–2 years, 2–3 years, over 5 years	12.37	
Harbin Boiler Company Limited	Exchanged	200,362,880.00	3-4 years	11.63	
Total		1,603,848,726.06		93.10	

XV. PARENT COMPANY FINANCIAL STATEMENT MAIN PROJECT NOTES (CONTINUED)

(III) Long term equity investments

		Closing balance			Opening balance	
		Impairment			Impairment	
Item	Booking balance	preparation	Booking value	Booking balance	preparation	Booking balance
Investment in subsidiaries	5,343,528,202.18	3,000,000.00	5,340,528,202.18	5,293,548,202.18	3,000,000.00	5,290,548,202.18
Investment in associates and joint						
ventures	125,762,839.40		125,762,839.40	135,003,849.87		135,003,849.87
Total	5,469,291,041.58	3,000,000.00	5,466,291,041.58	5,428,552,052.05	3,000,000.00	5,425,552,052.05

1. Investment in Subsidiary

					Current	
					provision	Impairment
	Opening	Current		Closing	Impairment	preparation
Investee Company	balance	increase	Current loss	balance	preparation	Closing balance
Harbin Electric Group Finance Co., Ltd.	837,122,531.11			837,122,531.11		
Harbin Boiler Factory Co., Ltd	716,178,892.28			716,178,892.28		
Harbin Turbine Co., Ltd	692,422,891.68			692,422,891.68		
Harbin Electric Power Equipment Co., Ltd	. 1,022,652,962.02			1,022,652,962.02		
Harbin Electric Machinery Co., Ltd.	678,546,878.74			678,546,878.74		
Harbin Electric Group (Qinhuangdao)						
Heavy Equipment Co., Ltd.	571,568,274.84			571,568,274.84		
Harbin Electric International Co., Ltd.	500,000,000.00			500,000,000.00		
Harbin Power Equipment National						
Engineering Research Centre Co., Ltd	120,004,550.35			120,004,550.35		
Harbin Power Group Harbin Power Station	1					
Valve Co., Ltd.	97,002,844.08			97,002,844.08		
Harbin Electric (H.E) Corporation	25,780,234.61			25,780,234.61		
Harbin Power Technology & Trade Inc.	15,000,000.00			15,000,000.00		
Chengdu Sunny Asia Co., Ltd.	14,268,142.47			14,268,142.47		
Shenzhen Hadong Huihua Industry and						
Trade Co., Ltd.	3,000,000.00			3,000,000.00		3,000,000.00
Hadian Group Shanxi Environmental						
Protection Engineering Co., Ltd.		49,980,000.00		49,980,000.00		
Total	E 102 E/0 101 10			5.343.528.202.18		3.000.000.00
IUIAI	5,293,548,202.18			5,545,526,202.16		3,000,000.00

XV. PARENT COMPANY FINANCIAL STATEMENT MAIN PROJECT NOTES (CONTINUED)

(III) Long term equity investments (Continued)

2. Investment in affiliates

					C	hanges in current pe	riod			_		
					Confirmed under the equity method Investment	Other comprehensive		Declare cash				
	Opening			Reduce	gains and	income	Changes in	Dividend or		Closing	Write-off	Closing balance
Investee	balance	Impairment	Add investment	investment	losses	adjustment	other equity	profit	Other	balance	impairment	for impairment
1.Affiliates GE-Ha Power Energy Services												
(Qinhuangdao) Co., Ltd. Harbin Ruifeng New Energy Co., Ltd.	135,003,849.87		6,000,000.00		30,101,873.68			45,342,884.15		119,762,839.40 6,000,000.00		
Total	135,003,849.87		6,000,000.00		30,101,873.68			45,342,884.15		125,762,839.40		

Explain, detail will be showed in Note VI.(XIII).

(IV) Operating income and cost

	Current	income	The amount of th	e previous period
Item	Income	Cost	Income	Cost
Main business	3,065,361,504.82	2,974,211,430.68	3,005,553,573.93	2,861,617,494.39
Thermal power equipment	2,460,464,620.38	2,369,675,273.59	1,939,362,906.38	1,799,962,083.25
Nuclear Power Project	604,896,884.44	604,536,157.09	1,066,190,667.55	1,061,655,411.14
Other business	12,637,622.12	5,092,994.64	28,240,545.08	18,931,297.49
Use license fee	796,927.13		373,609.12	
Other	11,840,694.99	5,092,994.64	27,866,935.96	18,931,297.49
Total	3,077,999,126.94	2,979,304,425.32	3,033,794,119.01	2,880,548,791.88

XV. PARENT COMPANY FINANCIAL STATEMENT MAIN PROJECT NOTES (CONTINUED)

(V) Investment income

Item	Current period amount	The amount of the previous period
Long-term equity investment income calculated by cost method	422,663,832.17	128,173,458.25
Long-term equity investment income accounted for by the equity method	30,101,873.64	24,466,436.81
Investment income from disposal of long-term equity investment		
Investment income of trading financial assets during holding period	k	
Investment income of financial assets measured at fair value through profit or loss during holding period		
Investment income from disposal of trading financial assets		
Investment gains from disposal of financial assets at fair value through profit or loss		
Interest income earned during the holding of debt investment		
Investment income of available-for-sale financial assets during		
holding period		5,894,980.61
Investment income from disposal of debt investment		
Investment income from disposal of available-for-sale financial		
assets		
Interest income earned during the holding of other debt investment	t	
Investment income from held-to-maturity investment during holding period		
Investment income from disposal of other debt investments		
Dividend income earned during the period of investment in other equity instruments		
Investment income of other non-current financial assets during the holding period		
Investment income from disposal of other non-current financial assets		
After gaining control, the remaining equity is remeasured at fair value		
Revenue from the disposal of disposal groups that constitute the business		
Other		

(In addition to the special note, the unit of amount is CNY)

XVI. ADDITIONAL MATERIALS

(I) Current non-recurring profit and loss schedule

Item	Amount	Explain
Profit of non-current asset disposal	2,564,309.20	
Tax refunds, deductions for unauthorized or non-approved documents		
The government subsidies included in the current profit and loss (except for government subsidies that are closely related to the business of the company and are rationed or quantified		
according to national uniform standards)	179,653,758.71	
Including funds occupation fees charged to non-financial enterprises included in current profits and losses		
The investment costs of the subsidiaries, joint ventures and joint		
ventures obtained by the enterprise are less than the gains from		
the fair value of the identifiable net assets of the investee when the investment is obtained.		
Non-monetary assets exchange gains and losses		
Gains or losses from entrusting others to invest in or manage assets		
Due to irresistible factors, such as the provision for the impairment of assets that are subject to natural disasters		
Debt restructuring gains and losses	-37,027,178.91	
Corporate restructuring costs, such as expenditures for		
resettlement of employees, integration costs, etc.		
The fair value of the transaction price exceeds the fair value gain		
or loss from the fair value of the transaction.		
Net profit and loss for the current period from the beginning of the		
company's business combination to the combined date under		
the same control		
Gains and losses from contingent events that are not related to the normal business of the company		

XVI. ADDITIONAL MATERIALS (CONTINUED)

(I) Current non-recurring profit and loss schedule (Continued)

Item	Amount	Explai
Except for the effective hedging business related to the company's		
normal business operations, the fair value changes arising from		
held-for trading financial assets and held-for trading financial		
liabilities and the disposal of trading financial assets, trading		
financial liabilities and available-for-sale financial assets.		
Investment income obtained		
Reversal of impairment provision for receivables that was		
individually tested for impairment		
External gains and losses from entrusted loans		
Gains and losses arising from changes in the fair value of		
investment real estate subsequently measured using the fair value model		
According to the requirements of laws and regulations such as		
taxation and accounting, the one-off adjustment of current profit and loss will affect the current profit		
Trustee income from trusteeship		
Other non-operating income and expenses	-23,681,226.82	
Other profit and loss items that meet the definition of non-recurring		
profit and loss	29,025,791.20	
Total non-operating profit or loss impact on total profit	150,535,453.38	
Income tax impact	-25,933,020.77	
The impact of minority shareholders' equity	-15,357,287.32	
Non-recurring profit and loss impact attributable to parent		
company	109,245,145.29	

(II) Return on equity and earnings per share

	Weighted	Earning per share (yuan)	
	average return	Basic earning	Diluted earnings
Profit	on net assets (%)	per share	per share
Net profit attributable to common	0.48	0.04	0.04
shareholders of the company			
Net profit attributable to common	-0.25	-0.02	-0.02
shareholders of the company after			
deducting non-recurring gains and losses			

DISCLOSURE OF SIGNIFICANT EVENTS

PRODUCTS & SERVICES

In February, Jiangxi Jiujiang Unit 2 undertaken and manufactured by the Company was successfully connected to the grid at a time. All the indicators of Unit 2 have achieved the best performance level compared with units of the same type.

On 4 April, the "industry big data application technology national engineering laboratory" was officially unveiled and commenced operation at the Jiangbei Research Basement of the Company.

On 27 September, the Contract for a Joint Venture Enterprise entered into between the Company and General Electric (China) Co., Ltd. came into effect.

In October, 1,000MW double reheat unit with maximum parameters in the world at Laiwu Power Plant (萊蕪電廠) with equipment provided by Harbin Boiler Company Limited, a subsidiary of the Company, won Gold Award for Coal Power Project of the Year from Asian Power Awards 2018, becoming the only one of thermal power units from China wining such award in 2018.

On 22 October, the Company participated in the design and manufacturing of Haiyang Unit 1, the world's first AP1000 demonstration project, which successfully completed the 168-hour continuous full-power operation test. All of indicators and data during its operation were stable. This unit is ready for commercial operation.

On 27 October, distributors of Baihetan water turbine generator unit, the first 1,000MW one in the world, completed acceptance and met standards of high quality.

"China's hydropower technology upgrading project" of the Company was selected as "CCTV National Brand Program – Public Benefit Communication of National Major Projects."

"Case in relation to image of overseas environmental construction at clean coal power plant for Hassyan in Dubai" was awarded as "2018 State-owned enterprise's excellent case for overseas image building".

SIGNIFICANT CONTRACTS

Significant contracts signed by the Group in 2018 were set out as follows:

Effective time	Name of project
January	Contract for the provision of Dongming 2×350MW supercritical boiler facilities for Huarun (華潤)
Sundary	
February	

OTHER EVENTS

On 9 October, the Company and HPI entered into the Agreement on the Subscription for Shares Issued Under Non-public Issuance by Huaneng Power International, Inc., pursuant to which, the Company will subscribe for 76,335,877 ordinary shares (A shares) issued under the Non-public Issuance by HPI at the subscription price of RMB6.55 per share (equivalent to approximately 90% of the average trading price of the A shares of HPI for 20 consecutive Trading Days before the Price Determination Date), with the total subscription amount of RMB499,999,994.35 (equivalent to approximately HK\$568,188,268.05).

On 24 December, the board of directors of Harbin Electric Corporation Co., Ltd. ("HE") and the board of directors of the Company jointly announced that Citigroup Global Markets Asia Limited, on behalf of HE, firmly intended to make a voluntary conditional cash offer to acquire all the issued H Shares of the Company, which would be made on a basis of HK\$4.56 in cash for each H Share.

On 24 December, HE entered into the Merger Agreement with the Company. If the Merger is implemented and completed, the Company will be merged and absorbed by HE in accordance with Article 172 of the PRC Company Law and other applicable PRC Laws.

INFORMATION ON THE COMPANY

REGISTERED NAME OF THE COMPANY

哈爾濱電氣股份有限公司

ENGLISH NAME OF THE COMPANY

Harbin Electric Company Limited

REGISTERED ADDRESS OF THE COMPANY

Block 3 Nangang District High Technology Production Base Harbin Heilongjiang Province The People's Republic of China Unified social credit code: 91230100127575573H

PRINCIPAL PLACE OF BUSINESS IN THE PRC

1399 Chuangxinyi Road Songbei District Harbin Heilongjiang Province The People's Republic of China Postcode: 150028 Tel: 86-451-82135727 or 58590070 Fax: 86-451-82162088 Website: www.hpec.com

PLACE OF BUSINESS IN HONG KONG

Room 1601, 16th Floor LHT Tower 31 Queen's Road Central Hong Kong

LEGAL REPRESENTATIVE

Mr. Si Ze-fu

AUTHORISED REPRESENTATIVES

Mr. Wu Wei-zhang Mr. Liu Zhi-quan

COMPANY SECRETARY

Mr. Ai Li-song

JOINT COMPANY SECRETARY

Mr. Tung Tat Chiu, Michael

AUDITORS

BDO China SHU LUN PAN Certified Public Accountants LLP (special general partnership) 28th floor, Maotai Building, Yard 29, Middle of North 3rd Ring Road Xicheng District, Beijing Postcode: 100029

LEGAL ADVISORS

as to PRC Law

HAIWEN & PARTNERS Room 1016, Beijing Silver Tower No. 2, Dongsanhuan North Road Chaoyang District Beijing The People's Republic of China

LISTING INFORMATION

H Shares The Stock Exchange of Hong Kong Limited Stock Code: 1133

INFORMATION ON THE COMPANY (CONTINUED)

DEPOSITARY

The Bank of New York American Depositary Receipts 22nd Floor West 110 Barclay Street New York, NY 10286 USA

SHARE REGISTRAR AND TRANSFER OFFICE

Hong Kong Registrars Limited Shops 1712–1716, 17th Floor Hopewell Centre 183 Queen's Road East Wan Chai Hong Kong

INFORMATION ON THE COMPANY

Available at the Secretariat of the Board of Directors of Harbin Electric Company Limited 1399 Chuangxinyi Road Songbei District Harbin The PRC

SHAREHOLDERS RECEPTION TIME

On 8th, 18th, and 28th (the following day in case a holiday) From 9:00 a.m. to 11:00 a.m. and From 2:00 p.m. to 4:00 p.m. Tel: 86-451-82135727 or 58590070 Fax: 86-451-82162088

DOCUMENTS AVAILABLE FOR INSPECTION

- 1. The original copy of the 2018 Annual Report of the Company
- 2. The original copy of the Company's audited financial statements

